vx1 PERSONID 6 1 - 6 PERSONID PERSON IDENTIFICATION NUMBER 1990

PERSON IDENTIFICATION ID

THIS IDENTIFIER IS UNIQUE TO EACH SURVEY YEAR. THE LMAS WAS ADMINISTERED TO A SUB-SAMPLE OF DWELLINGS IN THE LABOUR FORCE SURVEY (LFS). THE SAMPLE IS REPRESENTATIVE OF THE CIVILIAN NON-INSTITUTIONALIZED POPULATION 15 YEARS OF AGE AND OLDER IN CANADA'S TEN PROVINCES. SPECIFICALLY EXCLUDED FROM THE SURVEYS COVERAGE ARE THE RESIDENTS OF THE YUKON AND NORTHWEST TERRITORIES, PERSONS LIVING ON INDIAN RESERVES, FULL-TIME MEMBERS OF THE CANADIAN ARMED FORCES AND INMATES OF INSTITUTIONS. THE TOTAL EXCLUSIONS CONSTITUTE 2 PERCENT OF THE POPULATION OF CANADA. IN THE LMAS PERSONS 15 YEARS OF AGE AND YOUNGER AND 70 YEARS AND OLDER WERE NOT (IN SCOPE) ADMINISTERED THE QUESTIONNAIRE. THIS WAS TO REDUCE RESPONDENT BURDEN WITHIN THE LMAS HOUSEHOLDS SURVEYED.(AGES 16-69 INCLUSIVE) FOR THIS RECORD LAYOUT PLEASE NOTE: F03 IS THE LFS FORM 03 HOUSEHOLD RECORD DOCKET. F05 IS THE LFS FORM 05 LABOUR FORCE SURVEY QUESTIONNAIRE.

DATE 7 - 10 vx24

DATE SURVEY COLLECTION DATE 1990

SURVEY DATE: CROSS SECTIONAL FILE 1990

9101 REFERENCE PERIOD ID 18400148

IDENTIFIES THE SURVEY WITH RESPECT TO THE MONTH IN WHICH THE 1990 LABOUR MARKET ACTIVITY SURVEY (LMAS) WAS COLLECTED. THIS SURVEY WAS COLLECTED IN THE MONTH OF **JANUARY 1991.**

vx3 PROV	PROV90 2 11 - 12 90 GEOGRAPHY PROVINCE 1990	
PRO	/INCE FOR 1990	
10	NEWFOUNDLAND 388159	4512
11	PRINCE EDWARD ISLAND 85078	1781
12	NOVA SCOTIA 600772	4409
13	NEW BRUNSWICK 490742	5074
24	QUEBEC 4799706	9504
35	ONTARIO 6853554	12358
46	MANITOBA 704179	4247
47	SASKATCHEWAN 619583	5627
48	ALBERTA 1684919	8916
59	BRITISH COLUMBIA 2173457	6588

RESIDENTS OF THE YUKON AND NORTHWEST TERRITORIES NOT COVERED IN THE SURVEY SAMPLE. PROVINCES CAN BE AGGREGATED TO REPRESENT REGIONS. TO PRESERVE CONFIDENTIALITY SUB-

PROVINCIAL REGIONS ARE NOT AVAILABLE ON PUBLICLY DISSEMINATION FILES. CUSTOM TABULATIONS MAY BE ORDERED FROM STATISTICS CANADA, SPECIAL SURVEYS GROUP. ECONOMIC REGIONS, CENSUS METROPOLITAN AREAS AND UI REGIONS MAY BE AVAILABLE WHERE SAMPLE SIZE PERMITS.

AGEGRP90 AGE G	ROUPS 1990	
F03A Q33 - AG	E GROUP OF HOUSEHC	LD MEMBERS FOR 1990
1 16 YEARS 354559		1357
2 17-19 YEARS 1081731		4271
3 20-24 YEARS 1927078		5996
4 25-34 YEARS 4648969		15146
5 35-44 YEARS 4184060		14557
6 45-54 YEARS 2840677		9939
7 55-64 YEARS 2331389		8023
8 65-69 YEARS 1031686		3727
GROUP WHICH PRO AVAILABLE. IN THE WERE NOT (IN SCO	OVIDE MORE DETAIL. INFORMA LMAS PERSONS 15 YEARS OF	ED FROM STATISTICS CANADA, SPECIAL SURVEYS TION ON SINGLE YEARS OF AGE ARE POTENTIALLY AGE AND YOUNGER AND 70 YEARS AND OLDER TIONNAIRE. THIS WAS TO REDUCE RESPONDENT YED.(AGES 16-69 INCLUSIVE)
GROUP WHICH PRO AVAILABLE. IN THE WERE NOT (IN SCO BURDEN WITHIN TI x5 SEX90 SEX90 SEX 1990	OVIDE MORE DETAIL. INFORMA LMAS PERSONS 15 YEARS OF PPE) ADMINISTERED THE QUES	TION ON SINGLE YEARS OF AGE ARE POTENTIALLY AGE AND YOUNGER AND 70 YEARS AND OLDER TIONNAIRE. THIS WAS TO REDUCE RESPONDENT
GROUP WHICH PRO AVAILABLE. IN THE WERE NOT (IN SCO BURDEN WITHIN TI X5 SEX90	DVIDE MORE DETAIL. INFORMA LMAS PERSONS 15 YEARS OF PPE) ADMINISTERED THE QUES HE LMAS HOUSEHOLDS SURVE	TION ON SINGLE YEARS OF AGE ARE POTENTIALLY AGE AND YOUNGER AND 70 YEARS AND OLDER TIONNAIRE. THIS WAS TO REDUCE RESPONDENT
GROUP WHICH PRO AVAILABLE. IN THE WERE NOT (IN SCO BURDEN WITHIN TI x5 SEX90 SEX90 SEX 1990	DVIDE MORE DETAIL. INFORMA LMAS PERSONS 15 YEARS OF PPE) ADMINISTERED THE QUES HE LMAS HOUSEHOLDS SURVE	TION ON SINGLE YEARS OF AGE ARE POTENTIALLY AGE AND YOUNGER AND 70 YEARS AND OLDER TIONNAIRE. THIS WAS TO REDUCE RESPONDENT
GROUP WHICH PRO AVAILABLE. IN THE WERE NOT (IN SCO BURDEN WITHIN TH x5 SEX90 SEX90 SEX 1990 F03 Q34 - SEX 1 MALE	DVIDE MORE DETAIL. INFORMA LMAS PERSONS 15 YEARS OF PPE) ADMINISTERED THE QUES HE LMAS HOUSEHOLDS SURVE	TION ON SINGLE YEARS OF AGE ARE POTENTIALLY AGE AND YOUNGER AND 70 YEARS AND OLDER TIONNAIRE. THIS WAS TO REDUCE RESPONDENT YED.(AGES 16-69 INCLUSIVE)
GROUP WHICH PRO AVAILABLE. IN THE WERE NOT (IN SCO BURDEN WITHIN TH x5 SEX90 SEX90 SEX 1990 F03 Q34 - SEX 1 MALE 9105869 2 FEMALE	DVIDE MORE DETAIL. INFORMA LMAS PERSONS 15 YEARS OF PPE) ADMINISTERED THE QUES HE LMAS HOUSEHOLDS SURVE	TION ON SINGLE YEARS OF AGE ARE POTENTIALLY AGE AND YOUNGER AND 70 YEARS AND OLDER TIONNAIRE. THIS WAS TO REDUCE RESPONDENT YED.(AGES 16-69 INCLUSIVE) 30924
GROUP WHICH PRO AVAILABLE. IN THE WERE NOT (IN SCO BURDEN WITHIN TH x5 SEX90 SEX90 SEX 1990 F03 Q34 - SEX 1 MALE 9105869 2 FEMALE 9294279 xxx x6 MS90	DVIDE MORE DETAIL. INFORMA LMAS PERSONS 15 YEARS OF PPE) ADMINISTERED THE QUES HE LMAS HOUSEHOLDS SURVE	TION ON SINGLE YEARS OF AGE ARE POTENTIALLY AGE AND YOUNGER AND 70 YEARS AND OLDER TIONNAIRE. THIS WAS TO REDUCE RESPONDENT YED.(AGES 16-69 INCLUSIVE) 30924
GROUP WHICH PRO AVAILABLE. IN THE WERE NOT (IN SCO BURDEN WITHIN TH x5 SEX90 SEX90 SEX 1990 F03 Q34 - SEX 1 MALE 9105869 2 FEMALE 9294279 xxx x6 MS90	DVIDE MORE DETAIL. INFORMA LMAS PERSONS 15 YEARS OF DPE) ADMINISTERED THE QUES HE LMAS HOUSEHOLDS SURVE 1 14 - 14 1 15 - 15 ATUS SINGLE MARRIED 1990	TION ON SINGLE YEARS OF AGE ARE POTENTIALLY AGE AND YOUNGER AND 70 YEARS AND OLDER TIONNAIRE. THIS WAS TO REDUCE RESPONDENT YED.(AGES 16-69 INCLUSIVE) 30924
GROUP WHICH PRO AVAILABLE. IN THE WERE NOT (IN SCO BURDEN WITHIN TH x5 SEX90 SEX90 SEX 1990 F03 Q34 - SEX 1 MALE 9105869 2 FEMALE 9294279 xxx x6 MS90 MS90 MARITAL ST/ F03 Q35 - MAR 1 MARRIED	DVIDE MORE DETAIL. INFORMA LMAS PERSONS 15 YEARS OF DPE) ADMINISTERED THE QUES HE LMAS HOUSEHOLDS SURVE 1 14 - 14 1 15 - 15 ATUS SINGLE MARRIED 1990	TION ON SINGLE YEARS OF AGE ARE POTENTIALLY AGE AND YOUNGER AND 70 YEARS AND OLDER TIONNAIRE. THIS WAS TO REDUCE RESPONDENT YED.(AGES 16-69 INCLUSIVE) 30924
GROUP WHICH PRO AVAILABLE. IN THE WERE NOT (IN SCO BURDEN WITHIN TH x5 SEX90 SEX90 SEX 1990 F03 Q34 - SEX 1 MALE 9105869 2 FEMALE 9294279 xxx x6 MS90 MS90 MARITAL ST/ F03 Q35 - MAR	DVIDE MORE DETAIL. INFORMA LMAS PERSONS 15 YEARS OF DPE) ADMINISTERED THE QUES HE LMAS HOUSEHOLDS SURVE 1 14 - 14 1 15 - 15 ATUS SINGLE MARRIED 1990	TION ON SINGLE YEARS OF AGE ARE POTENTIALLY AGE AND YOUNGER AND 70 YEARS AND OLDER TIONNAIRE. THIS WAS TO REDUCE RESPONDENT YED.(AGES 16-69 INCLUSIVE) 30924 32092

file://C:\Internet\lmas\1990 LMAS Job File.xml

MARRIED, MARRIED INCLUDES LIVING IN A COMMON LAW RELATIONSHIP. OTHER INCLUDES WIDOWED, SEPARATED OR DIVORCED.

WIDOWED, SEPARATED OR DIVORCED.	
vx7 RELHD90 <i>1</i> 16 - 16 RELHD90 FAMILY RELATIONSHIP TO HEAD 1990	
F03 Q37 - RELATIONSHIP TO HEAD OF FAMILY FOR 19	90
1 HEAD 8948577	30852
2 SPOUSE 5803173	20846
3 SON-DAUGHTER 3209405	10191
4 PARENT (IN-LAW)	137 70409
5 SON-DAUGHTER (IN-LAW)	154 51689
6 OTHER RELATIVE 316895	836
A HHCHAR88, HHCHAR89, HHCHAR90 VARIABLES ON THE 1988 TO 1990 ANY PERSON EXISTED IN THE HOUSEHOLD WHO DECLARED BEING A S TO HEAD OF FAMILY. TO DETERMINE THE COMPOSITION OF VARIOUS F DESIGNATE ONE PERSON AS FAMILY HEAD, AND TO STATE THE RELAT HOUSEHOLD MEMBERS OF THE SAME FAMILY TO THE HEAD OF THE HO WAS ALLOWED TO SELECT THE REFERENCE PERSON. THE PERSON SE RESPONSIBILITY FOR THE MAINTENANCE OF THE FAMILY.	POUSE AND THE RELATIONSHIP FAMILIES, IT IS NECESSARY TO TONSHIP TO OTHER DUSEHOLD. THE RESPONDENT
vx8 EDUC90 1 17 - 17 EDUC90 EDUCATION YEARS OF SCHOOL HIGHEST DEGREE DIPLOMA 1 F03 Q38 - EDUCATION	1990
1 0 TO 8 YEARS 1885601	7189
2 SOME SECONDARY EDUCATION 4294388	16548
3 GRADUATED FROM HIGH SCHOOL 4181329	13599
4 SOME POST-SECONDARY 2042214	6610
5 POST-SECONDARY CERT. OR DIPLOMA 2524273	7924
6 UNIVERSITY DEGREE 2350064	6670
7 TRADES CERTIFICATE OR DIPLOMA 1122280	4476
LFS QUESTIONS REGARDING EDUCATIONAL ATTAINMENT WERE INTRO THE LMAS FILE FOR THE YEARS 1989 AND 1990 REFLECT THE NEW QUI QUESTIONS ASK SPECIFICALLY ABOUT GRADUATION FROM HIGH SCHO RESPONDENTS WERE ASKED ABOUT TRADE CERTIFICATES FROM VOO APPRENTICESHIP TRAINING. DETAIL ON ACTUAL YEARS OF PRIMARY A HAVE BEEN GROUPED INTO THIS SEVEN CATEGORY EDUCATIONAL AT SAMPLE SIZE PERMITS CUSTOM TABULATIONS MAY BE ORDERED FRO SPECIAL SURVEYS GROUP.	ESTIONS. THE REVISED OOL. IN ADDITION, CATIONAL SCHOOLS OR ND SECONDARY SCHOOLING TAINMENT VARIABLE. WHERE
vx9 VISMIN 1 18 - 18	

VX9 VISMIN 1 18 - 18

VISMIN VISIBLE MINORITY IDENTIFICATION 1990 *DV

1 YES, VISIBLE MINORITY 1207653	2210
2 NO, NOT VISIBLE MINORITY 17029843	60332
9 NOT STATED 162652	474
UESTION ASKED AFTER 1986 LMAS SURVEY YEAR. VIS ATEGORIES FROM Q195 WHICH INCLUDES: -CHINESE, AKISTAN, BANGLADESH, EAST AFRICA, GUYANA ETC HE U.S.A, CANADA ETC.) -ARAB (FROM EGYPT, JORDAI YRIA, TURKEY, AFGHANISTAN, ARMENIA, IRAN ETC.) -S AMBODIA/KAMPUCHEA, LAOS, THIALAND, VIETNAM ET	JAPANESE, KOREAN, FILIPINO -EAST INDIAN, -BLACK (FROM AFRICA, THE CARIBBEAN, HAITI, N, LEBANNON, IRAQ, ETC.) -WEST ASIAN (FROM SOUTH EAST ASIAN (FROM BURMA,
10 Q197_90 <i>1</i> 19 - 19	
197_90 VISIBLE MINORITY IN CANADA RACE COLOR 1	990
197 BY VIRTUE OF HIS/HER RACE OR CC ANADA? (RESPONDENTS PERCEPTION C	
1 YES 1027204	2098
2 NO 17210292	60444
9 NOT STATED 162652	474
x	
	CH 1990
199_90 MOTHER TONGUE LANGUAGE ENGLISH FREN	
199_90 MOTHER TONGUE LANGUAGE ENGLISH FREN 199 WHAT LANGUAGE DIDFIRST SPEAN 1 ENGLISH	
199_90 MOTHER TONGUE LANGUAGE ENGLISH FRENO 199 WHAT LANGUAGE DIDFIRST SPEAN 1 ENGLISH 9146126 2 FRENCH	K IN CHILDHOOD?
199_90 MOTHER TONGUE LANGUAGE ENGLISH FRENO 199 WHAT LANGUAGE DIDFIRST SPEAN 1 ENGLISH 9146126	K IN CHILDHOOD? 36875
 199_90 MOTHER TONGUE LANGUAGE ENGLISH FRENCE 199 WHAT LANGUAGE DIDFIRST SPEAF 1 ENGLISH 9146126 2 FRENCH 4073214 	K IN CHILDHOOD? 36875 10773
 199_90 MOTHER TONGUE LANGUAGE ENGLISH FRENCE 199 WHAT LANGUAGE DIDFIRST SPEAK 1 ENGLISH 9146126 2 FRENCH 4073214 3 ENGLISH AND FRENCH 4 OTHER 	X IN CHILDHOOD? 36875 10773 0 0
 199_90 MOTHER TONGUE LANGUAGE ENGLISH FRENCE 199 WHAT LANGUAGE DIDFIRST SPEAK 1 ENGLISH 9146126 2 FRENCH 4073214 3 ENGLISH AND FRENCH 4 OTHER 2578132 9 NOT STATED 2602677 	X IN CHILDHOOD? 36875 10773 0 0 6255
199_90 MOTHER TONGUE LANGUAGE ENGLISH FRENC 199 WHAT LANGUAGE DIDFIRST SPEAN 1 ENGLISH 9146126 2 FRENCH 4073214 3 ENGLISH AND FRENCH 4 OTHER 2578132 9 NOT STATED 2602677 x 12 Q200_90 1 21 - 21	X IN CHILDHOOD? 36875 10773 0 0 6255 9113
199_90 MOTHER TONGUE LANGUAGE ENGLISH FRENC 199 WHAT LANGUAGE DIDFIRST SPEAN 1 ENGLISH 9146126 2 FRENCH 4073214 3 ENGLISH AND FRENCH 4 OTHER 2578132 9 NOT STATED 2602677 x 12 Q200_90 1 21 - 21 200_90 COUNTRY OF BIRTH CANADA OUTSIDE CANADA	X IN CHILDHOOD? 36875 10773 0 0 6255 9113
199_90 MOTHER TONGUE LANGUAGE ENGLISH FRENC 199 WHAT LANGUAGE DIDFIRST SPEAN 1 ENGLISH 9146126 2 FRENCH 4073214 3 ENGLISH AND FRENCH 4 OTHER 2578132 9 NOT STATED 2602677 x 12 Q200_90 1 21 - 21 200_90 COUNTRY OF BIRTH CANADA OUTSIDE CANADA	X IN CHILDHOOD? 36875 10773 0 0 6255 9113
199_90 MOTHER TONGUE LANGUAGE ENGLISH FRENO 199 WHAT LANGUAGE DIDFIRST SPEAN 1 ENGLISH 9146126 2 FRENCH 4073214 3 ENGLISH AND FRENCH 4 OTHER 2578132 9 NOT STATED 2602677 x 12 Q200_90 1 21 - 21 200_90 COUNTRY OF BIRTH CANADA OUTSIDE CANADA	X IN CHILDHOOD? 36875 10773 0 0 6255 9113
Alago Mother Tongue Language English Frend (199 WHAT LANGUAGE DIDFIRST SPEAK 9146126 FRENCH 4073214 ENGLISH AND FRENCH OTHER 2578132 NOT STATED 2602677 Augument of the second sec	X IN CHILDHOOD? 36875 10773 0 0 6255 9113 DA 1990

356374	
ххх	
vx13 DISAB 1 22-22 DISAB DISABILITY STATUS DISABILITY STATUS	
DIGADILITT STATUS	
1 NOT DISABLED 15643062	53304
2 DISABLED-COMPLETELY OR LIMITED AT WORK 1552432	5528
3 DISABLED BUT NOT KNOWN IF LIMITED 127914	438
4 DISABLED BUT NOT LIMITED 792176	2798
9 NOT STATED 284564	948
ххх	
vx14 FAMSIZ90 1 23 - 23 FAMSIZ90 FAMILY SIZE 1990 *DV	
SIZE OF FAMILY	
yyy <mark>1:4</mark> 18400148	63016
THIS REFERS TO "ECONOMIC FAMILY" WHICH INCLUDES SUCH PERSONS AS LAW, PARENTS AND SIBLINGS OF HEAD. FAMILY SIZE 4 COULD INCLUDE 4 O FAMILY. DERIVED FROM Q32 NAME OF HOUSEHOLD MEMBER, NUMBER OF N RELATIONSHIP TO HEAD. BASED ON RESPONSES ON THE F03.	R MORE MEMBERS OF THE
vx15 HHCHAR90 1 24-24	
HHCHAR90 HOUSEHOLD CHARACTER SPOUSE KIDS 1990	
HOUSEHOLD CHARACTERISTIC FOR 1990	
1 NO SPOUSE, NO CHILDREN 3097016	8807
2 SPOUSE IS PRESENT, NO CHILDREN 4833825	15982
3 SPOUSE IS PRESENT, THERE ARE CHILDREN 9281315	34237
4 NO SPOUSE, THERE ARE CHILDREN 1187992	3990
BASED ON RESPONSES ON THE F03.	
vx16 OWNKD190 1 25 - 25 OWNKD190 NUMBER OWN KIDS AGE 0-2 1990 *DV	
NUMBER OF OWN CHILDREN: AGES 0-2 YRS.	
0 NONE 16483466	56527
1 1 CHILD	5602

1661635 2 2 CHILDREN	859	
249516 3 3 OR MORE CHILDREN	28 5531	
REFERS TO NUMBERS OF SONS OR DAUGHTERS BE IT NATURAL, ADOPTE CAUTION: THIS VARIABLE HAS THE SAME VALUES FOR ALL MEMBERS OF T OR SPOUSE. DERIVED FROM QUESTIONS Q33 AGE AND Q37 RELATIONSHI RESPONSES ON THE F03.	HE FAMILY WHETHER HEAD	
vx17 OWNKD290 1 26 - 26 OWNKD290 NUMBER OF OWN KIDS AGE 3-5 1990 *DV		
NUMBER OF OWN CHILDREN: AGES 3-5 YRS.		
0 NONE 16530023	56112	
1 1 CHILD 1657953	6050	
2 2 CHILDREN 207892	831	
3 3 OR MORE CHILDREN	23 4280	
REFERS TO NUMBERS OF SONS OR DAUGHTERS BE IT NATURAL, ADOPTE CAUTION: THIS VARIABLE HAS THE SAME VALUES FOR ALL MEMBERS OF OR SPOUSE. DERIVED FROM QUESTIONS Q33 AGE AND Q37 RELATIONSHI RESPONSES ON THE F03.	HE FAMILY WHETHER HEAD	
vx18 OWNKD390 1 27 - 27 OWNKD390 NUMBER OF OWN KIDS AGE 6-15 1990 *DV NUMBER OF OWN CHILDREN: AGES 6-15 YRS.		
0 NONE 13576733	44193	
	44193 10242	
13576733 1 1 CHILD 2705740 2 2 CHILDREN		
13576733 1 1 CHILD 2705740	10242	
13576733 1 1 CHILD 2705740 2 2 CHILDREN 1655134 3 3 OR MORE CHILDREN	10242 6492 2089 D OR STEP-CHILDREN. 'HE FAMILY WHETHER HEAD	
13576733 1 CHILD 2705740 2 CHILDREN 1655134 3 OR MORE CHILDREN 462540 REFERS TO NUMBERS OF SONS OR DAUGHTERS BE IT NATURAL, ADOPTE CAUTION: THIS VARIABLE HAS THE SAME VALUES FOR ALL MEMBERS OF TO OR SPOUSE. DERIVED FROM QUESTIONS Q33 AGE AND Q37 RELATIONSHI RESPONSES ON THE F03.	10242 6492 2089 D OR STEP-CHILDREN. 'HE FAMILY WHETHER HEAD	
 13576733 1 CHILD 2705740 2 CHILDREN 1655134 3 OR MORE CHILDREN 462540 REFERS TO NUMBERS OF SONS OR DAUGHTERS BE IT NATURAL, ADOPTE CAUTION: THIS VARIABLE HAS THE SAME VALUES FOR ALL MEMBERS OF TO OR SPOUSE. DERIVED FROM QUESTIONS Q33 AGE AND Q37 RELATIONSHI RESPONSES ON THE F03. 	10242 6492 2089 D OR STEP-CHILDREN. 'HE FAMILY WHETHER HEAD	
13576733 1 1 CHILD 2705740 2 2 CHILDREN 1655134 3 3 OR MORE CHILDREN 462540 REFERS TO NUMBERS OF SONS OR DAUGHTERS BE IT NATURAL, ADOPTE CAUTION: THIS VARIABLE HAS THE SAME VALUES FOR ALL MEMBERS OF TO OR SPOUSE. DERIVED FROM QUESTIONS Q33 AGE AND Q37 RELATIONSHI RESPONSES ON THE F03. Vx19 OWNKD490 1 28 - 28 OWNKD490 NUMBER OF OWN KIDS AGE 16-24 1990 *DV NUMBER OF OWN CHILDREN: AGES 16-24 YRS. 0 NONE	10242 6492 2089 D OR STEP-CHILDREN. 'HE FAMILY WHETHER HEAD	
 13576733 1 CHILD 2705740 2 CHILDREN 1655134 3 OR MORE CHILDREN 462540 REFERS TO NUMBERS OF SONS OR DAUGHTERS BE IT NATURAL, ADOPTE CAUTION: THIS VARIABLE HAS THE SAME VALUES FOR ALL MEMBERS OF T OR SPOUSE. DERIVED FROM QUESTIONS Q33 AGE AND Q37 RELATIONSHI RESPONSES ON THE F03. vx19 OWNKD490 1 28 - 28 OWNKD490 NUMBER OF OWN KIDS AGE 16-24 1990 *DV NUMBER OF OWN CHILDREN: AGES 16-24 YRS. 0 NONE 13074501 1 CHILD 	10242 6492 2089 D OR STEP-CHILDREN. HE FAMILY WHETHER HEAD P TO HEAD. BASED ON	
13576733 1 1 CHILD 2705740 2 2 CHILDREN 1655134 3 3 OR MORE CHILDREN 462540 REFERS TO NUMBERS OF SONS OR DAUGHTERS BE IT NATURAL, ADOPTE CAUTION: THIS VARIABLE HAS THE SAME VALUES FOR ALL MEMBERS OF T OR SPOUSE. DERIVED FROM QUESTIONS Q33 AGE AND Q37 RELATIONSHI RESPONSES ON THE F03. Vx19 OWNKD490 1 28 - 28 OWNKD490 NUMBER OF OWN KIDS AGE 16-24 1990 *DV NUMBER OF OWN CHILDREN: AGES 16-24 YRS. 0 NONE 13074501 1 1 CHILD 3117100 2 2 CHILDREN	10242 6492 2089 D OR STEP-CHILDREN. HE FAMILY WHETHER HEAD P TO HEAD. BASED ON 43389	
 13576733 1 CHILD 2705740 2 CHILDREN 1655134 3 OR MORE CHILDREN 462540 REFERS TO NUMBERS OF SONS OR DAUGHTERS BE IT NATURAL, ADOPTE CAUTION: THIS VARIABLE HAS THE SAME VALUES FOR ALL MEMBERS OF T OR SPOUSE. DERIVED FROM QUESTIONS Q33 AGE AND Q37 RELATIONSHI RESPONSES ON THE F03. vx19 OWNKD490 1 28 - 28 OWNKD490 NUMBER OF OWN KIDS AGE 16-24 1990 *DV NUMBER OF OWN CHILDREN: AGES 16-24 YRS. 0 NONE 13074501 1 1 CHILD 3117100 	10242 6492 2089 D OR STEP-CHILDREN. HE FAMILY WHETHER HEAD P TO HEAD. BASED ON 43389 11626	

455596	[
REFERS TO NUMBERS OF SONS OR DAUGHTERS BE IT NATURAL, A CAUTION: THIS VARIABLE HAS THE SAME VALUES FOR ALL MEMBE OR SPOUSE. DERIVED FROM QUESTIONS Q33 AGE AND Q37 RELAT RESPONSES ON THE F03.	RS OF THE FAMILY WHETHER HEAD
vx20 OTHKD190 1 29 - 29 OTHKD190 NUMBER OF OTHER KIDS 0-15 1990 *DV	
NUMBER OF OTHER CHILDREN: AGES 0-15 YRS.	
0 NONE 18061943	61743
1 1 CHILD	968
247785 2 2 CHILDREN 3 3 OR MORE CHILDREN	235 70306 70 20114
INCLUDES GRANDCHILDREN, FOSTER CHILDREN AND BROTHER O ARE AGE 0-15. DERIVED FROM QUESTION Q33 AGE AND Q37 RELA RESPONSES OF THE F03.	
vx21 OTHKD290 1 30 - 30 OTHKD290 NUMBER OF OTHER KIDS AGE 16-24 1990 *DV	
NUMBER OF OTHER CHILDREN: AGES 16-24 YRS.	
0 NONE 18316249	62703
1 1 CHILD	269 78249
2 2 CHILDREN3 3 OR MORE CHILDREN	37 4783 7 867
INCLUDES GRANDCHILDREN, FOSTER CHILDREN AND BROTHER O ARE AGE 16-24. DERIVED FROM QUESTION Q33 AGE AND Q37 REL/ RESPONSES OF THE F03.	
vx22 KDATSH90 1 31 - 31	
KDATSH90 NUMBER KIDS AGE 16-24 ATTEND SCHOOL EDUCATION	
NUMBER OF CHILDREN AGES 16-24 ATTENDING SO	CHOOL
0 NONE 13906163	46701
1 1 CHILD 3028224	11224
2 2 CHILDREN 1238606	4366
3 3 CHILDREN 212913	670
4 4 CHILDREN (OR MORE)	55 14242
DERIVED FROM F08 QUESTION. INCLUDES GRANDCHILDREN, FOS SISTER OF FAMILY HEAD, IF THEY ARE OF SPECIFIED AGE 16-24. Q SCHOOLS AND EDUCATIONAL INSTITUTIONS. STARTING IN 1987, P IS ALSO IDENTIFIED. LOOK FOR OTHER TYPES OF TRAINING QUES YEARS 1987 TO 1990.	UESTION REFERS TO ALL TYPES OF ART-TIME ATTENDANCE AT SCHOOL

L

1 ATTEND IN FEBRUARY 7030 2020082 THIS QUESTION WITH OTHER MONTHLY FULL-TIME SCHOOL ATTENDANCE QUESTIONS CAN BE USED TO IDENTIFY FULL-YEAR, FULL-TIME STUDENTS. Q153MR90 35 - 35 vx26 1 Q153MR90 MARCH FULL-TIME STUDENT SCHOOL 1990 EDUCATION Q153 IN WHICH MONTH(S) DID...ATTEND A SCHOOL, COLLEGE OR UNIVERSITY AS A FULL-TIME STUDENT? **XXX** BLANK DID NOT ATTEND SCHOOL 56026 16385288 **1** ATTEND IN MARCH 6990 2014861 THIS QUESTION WITH OTHER MONTHLY FULL-TIME SCHOOL ATTENDANCE QUESTIONS CAN BE USED TO IDENTIFY FULL-YEAR, FULL-TIME STUDENTS. vx27 Q153AP90 36 - 36 1 Q153AP90 APRIL FULL-TIME STUDENT SCHOOL 1990 EDUCATION

OTHER TYPES OF TRAINING QUESTIONS ARE AVAILABLE FOR SURVEY YEARS 1987 TO 1990.

vx24 Q153JA90 1 33 - 33 Q153JA90 JANUARY FULL-TIME STUDENT SCHOOL 1990 EDUCATION

32 - 32

Q152ST90 FULL-TIME STUDENT SCHOOL ANYTIME 1990 EDUCATION

1

Q153 IN WHICH MONTH(S) DID...ATTEND A SCHOOL, COLLEGE OR UNIVERSITY AS A FULL-TIME STUDENT?

Q152 AT ANY TIME IN 1990 DID...ATTEND A SCHOOL. COLLEGE OR UNIVERSITY

XXX BLANK DID NOT ATTEND SCHOOL 16377432

1 ATTEND IN JANUARY 2022717

Q152ST90

AS A FULL-TIME STUDENT?

vx23

1 YES

2 NO

2360992

16039156

THIS QUESTION WITH OTHER MONTHLY FULL-TIME SCHOOL ATTENDANCE QUESTIONS CAN BE USED TO IDENTIFY FULL-YEAR, FULL-TIME STUDENTS.

34 - 34 Q153FE90 1 vx25

Q153FE90 FEBRUARY FULL-TIME STUDENT SCHOOL 1990 EDUCATION

Q153 IN WHICH MONTH(S) DID...ATTEND A SCHOOL, COLLEGE OR UNIVERSITY AS A FULL-TIME STUDENT?

XXX BLANK DID NOT ATTEND SCHOOL 16380066

file://C:\Internet\lmas\1990 LMAS Job File.xml

8193 54823

55983

7033

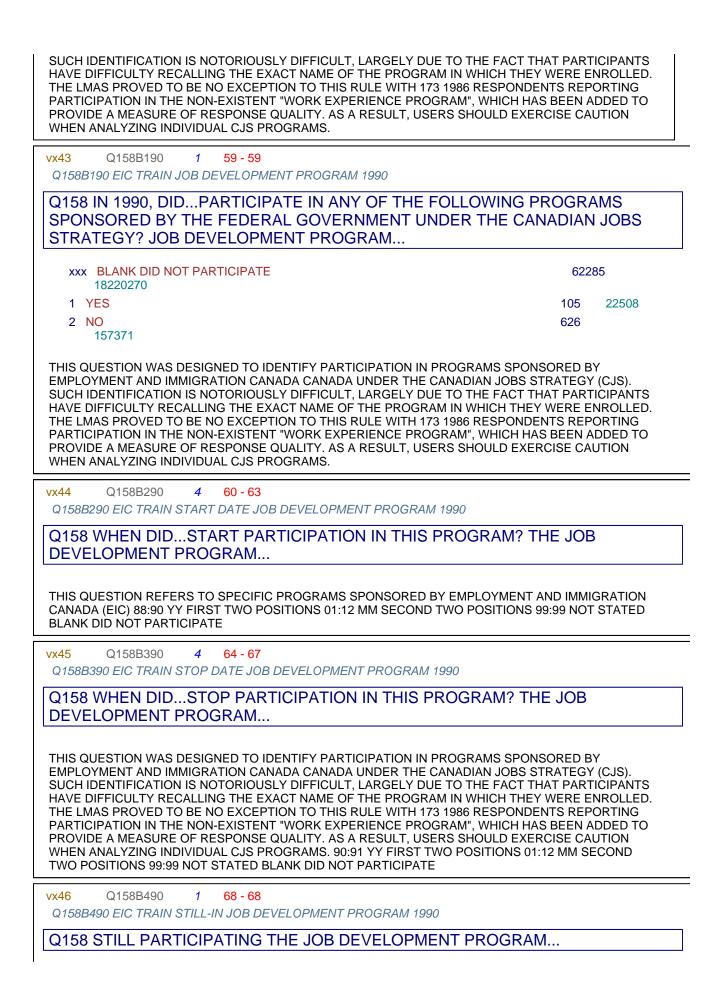
XXX BLANK DID NOT ATTEND SCHOOL 16405061	56105
1 ATTEND IN APRIL 1995087	6911
THIS QUESTION WITH OTHER MONTHLY FULL-TIME SCHOOL ATT O IDENTIFY FULL-YEAR, FULL-TIME STUDENTS.	ENDANCE QUESTIONS CAN BE USED
<28Q153MY90137 - 37Q153MY90MAY FULL-TIME STUDENT SCHOOL 1990 EDUCATION	
Q153 IN WHICH MONTH(S) DIDATTEND A SCHO AS A FULL-TIME STUDENT?	OL, COLLEGE OR UNIVERSITY
XXX BLANK DID NOT ATTEND SCHOOL 16755842	57302
1 ATTEND IN MAY 1644306	5714
THIS QUESTION WITH OTHER MONTHLY FULL-TIME SCHOOL ATT TO IDENTIFY FULL-YEAR, FULL-TIME STUDENTS.	ENDANCE QUESTIONS CAN BE USED
<mark><29</mark> Q153JN90 1 38 - 38 Q153JN90 JUNE FULL-TIME STUDENT SCHOOL 1990 EDUCATION	
Q153 IN WHICH MONTH(S) DIDATTEND A SCHO AS A FULL-TIME STUDENT?	OL, COLLEGE OR UNIVERSITY
XXX BLANK DID NOT ATTEND SCHOOL 17137479	58267
1 ATTEND IN JUNE 1262670	4749
THIS QUESTION WITH OTHER MONTHLY FULL-TIME SCHOOL ATT O IDENTIFY FULL-YEAR, FULL-TIME STUDENTS.	ENDANCE QUESTIONS CAN BE USED
x <mark>30</mark> Q153JL90 1 39 - 39 Q153JL90 JULY FULL-TIME STUDENT SCHOOL 1990 EDUCATION	
Q153 IN WHICH MONTH(S) DIDATTEND A SCHO AS A FULL-TIME STUDENT?	OL, COLLEGE OR UNIVERSITY
xxx BLANK DID NOT ATTEND SCHOOL 18217831	62507
1 ATTEND IN JULY 182317	509
THIS QUESTION WITH OTHER MONTHLY FULL-TIME SCHOOL ATT O IDENTIFY FULL-YEAR, FULL-TIME STUDENTS.	ENDANCE QUESTIONS CAN BE USED

xxx BLANK DID NOT ATTEND SCHOOL 18123654	62263
1 ATTEND IN AUGUST 276494	753
HIS QUESTION WITH OTHER MONTHLY FULL-TIME SCHOOL ATT O IDENTIFY FULL-YEAR, FULL-TIME STUDENTS.	ENDANCE QUESTIONS CAN BE USED
32 Q153SE90 1 <mark>41 - 41</mark> Q153SE90 SEPTEMBER FULL-TIME STUDENT SCHOOL 1990 EDU	CATION
Q153 IN WHICH MONTH(S) DIDATTEND A SCHO AS A FULL-TIME STUDENT?	OL, COLLEGE OR UNIVERSITY
XXX BLANK DID NOT ATTEND SCHOOL 16515731	56579
1 ATTEND IN SEPTEMBER 1884417	6437
HIS QUESTION WITH OTHER MONTHLY FULL-TIME SCHOOL ATT O IDENTIFY FULL-YEAR, FULL-TIME STUDENTS.	ENDANCE QUESTIONS CAN BE USED
33 Q153OC90 1 42 - 42 Q153OC90 OCTOBER FULL-TIME STUDENT SCHOOL 1990 EDUCA	TION
2153 IN WHICH MONTH(S) DIDATTEND A SCHO AS A FULL-TIME STUDENT?	OL, COLLEGE OR UNIVERSITY
XXX BLANK DID NOT ATTEND SCHOOL 16508514	56550
1 ATTEND IN OCTOBER 1891634	6466
HIS QUESTION WITH OTHER MONTHLY FULL-TIME SCHOOL ATT O IDENTIFY FULL-YEAR, FULL-TIME STUDENTS.	ENDANCE QUESTIONS CAN BE USED
1 43 - 43 Q153NO90 1 43 - 43 Q153NO90 NOVEMBER FULL-TIME STUDENT SCHOOL 1990 EDUC	CATION
2153 IN WHICH MONTH(S) DIDATTEND A SCHO AS A FULL-TIME STUDENT?	OL, COLLEGE OR UNIVERSITY
XXX BLANK DID NOT ATTEND SCHOOL 16513820	56554
1 ATTEND IN NOVEMBER 1886328	6462
HIS QUESTION WITH OTHER MONTHLY FULL-TIME SCHOOL ATT	ENDANCE OUESTIONS CAN BE USED

XXX BLANK DID NOT ATTEND SCHOOL	56601
16521746 1 ATTEND IN DECEMBER 1878402	6415
THIS QUESTION WITH OTHER MONTHLY FULL-TIME SCHOOL A TO IDENTIFY FULL-YEAR, FULL-TIME STUDENTS.	TTENDANCE QUESTIONS CAN BE USED
<mark>x36</mark> Q153TO90 2 45 - 46 Q153TO90 TOTAL MONTHS FULL-TIME STUDENT SCHOOL 1990	0 EDUCATION
Q153 TOTAL NUMBER OF MONTHSWAS A FUL	L-TIME STUDENT
00 DID NOT ATTEND SCHOOL 16039156	54823
01:12 MONTHS 2360992	8193
xxx	
x37 Q155_90 1 47 - 47 Q155_90 VISIT EMPLOYMENT CENTRE 1990	
Q155 IN 1990 DIDVISIT A CANADA EMPLOYME EMPLOYMENT CENTRE FOR STUDENTS?	INT CENTRE OR A CANADA
1 YES 2338690	9221
1 YES 2338690 2 NO 16061459	9221 53795
2338690 2 NO 16061459	
2338690 2 NO 16061459 xxx x38 Q157_90 <i>1</i> 48 - 48	
2338690 2 NO 16061459 xxx x38 Q157_90 1 48 - 48 Q157_90 EIC EMPLOYMENT TRAIN PROGRAMS 1990 Q157 IN 1990, DIDPARTICIPATE IN ANY SKILL JPGRADING, OR WORK EXPERIENCE PROGRA	53795 TRAINING, EDUCATION
2338690 2 NO 16061459 xxx x38 Q157_90 1 48 - 48 Q157_90 EIC EMPLOYMENT TRAIN PROGRAMS 1990 Q157 IN 1990, DIDPARTICIPATE IN ANY SKILL JPGRADING, OR WORK EXPERIENCE PROGRA AND IMMIGRATION CANADA? 1 YES	53795 TRAINING, EDUCATION
2338690 2 NO 16061459 xxx x38 Q157_90 1 48 - 48 Q157_90 EIC EMPLOYMENT TRAIN PROGRAMS 1990 Q157 IN 1990, DIDPARTICIPATE IN ANY SKILL JPGRADING, OR WORK EXPERIENCE PROGRA AND IMMIGRATION CANADA?	53795 TRAINING, EDUCATION M SPONSORED BY EMPLOYMEN

Q158A190 EIC TRAIN JOB ENTRY PROGRAM 1990

Q158 IN 1990, DIDPARTICIPATE IN ANY OF THE FOLLO SPONSORED BY THE FEDERAL GOVERNMENT UNDER T STRATEGY? THE JOB ENTRY/RE-ENTRY PROGRAM	
XXX BLANK DID NOT PARTICIPATE	62285
18220270 1 YES	160 44263
2 NO	571
135616	
THIS QUESTION WAS DESIGNED TO IDENTIFY PARTICIPATION IN PROGRA EMPLOYMENT AND IMMIGRATION CANADA CANADA UNDER THE CANADIA SUCH IDENTIFICATION IS NOTORIOUSLY DIFFICULT, LARGELY DUE TO TH HAVE DIFFICULTY RECALLING THE EXACT NAME OF THE PROGRAM IN WH THE LMAS PROVED TO BE NO EXCEPTION TO THIS RULE WITH 173 1986 R PARTICIPATION IN THE NON-EXISTENT "WORK EXPERIENCE PROGRAM", M PROVIDE A MEASURE OF RESPONSE QUALITY. AS A RESULT, USERS SHO WHEN ANALYZING INDIVIDUAL CJS PROGRAMS.	N JOBS STRATEGY (CJS). E FACT THAT PARTICIPANTS HICH THEY WERE ENROLLED. ESPONDENTS REPORTING WHICH HAS BEEN ADDED TO
vx40 Q158A290 4 50 - 53 Q158A290 EIC TRAIN START DATE JOB ENTRY PROGRAM 1990	
Q158 WHEN DIDSTART PARTICIPATION IN THIS PROGI ENTRY/RE-ENTRY PROGRAM	RAM? THE JOB
THIS QUESTION REFERS TO SPECIFIC PROGRAMS SPONSORED BY EMPL CANADA (EIC) 88:90 YY FIRST TWO POSITIONS 01:12 MM SECOND TWO PC BLANK DID NOT PARTICIPATE	
vx41 Q158A390 4 54 - 57 Q158A390 EIC TRAIN STOP DATE JOB ENTRY PROGRAM 1990	
Q158 WHEN DIDSTOP PARTICIPATION IN THIS PROGR ENTRY/RE-ENTRY PROGRAM	AM? THE JOB
THIS QUESTION WAS DESIGNED TO IDENTIFY PARTICIPATION IN PROGRA EMPLOYMENT AND IMMIGRATION CANADA CANADA UNDER THE CANADIA SUCH IDENTIFICATION IS NOTORIOUSLY DIFFICULT, LARGELY DUE TO TH HAVE DIFFICULTY RECALLING THE EXACT NAME OF THE PROGRAM IN WH THE LMAS PROVED TO BE NO EXCEPTION TO THIS RULE WITH 173 1986 R PARTICIPATION IN THE NON-EXISTENT "WORK EXPERIENCE PROGRAM", V PROVIDE A MEASURE OF RESPONSE QUALITY. AS A RESULT, USERS SHO WHEN ANALYZING INDIVIDUAL CJS PROGRAMS. 90:91 YY FIRST TWO POS TWO POSITIONS 99:99 NOT STATED BLANK DID NOT PARTICIPATE	IN JOBS STRATEGY (CJS). E FACT THAT PARTICIPANTS HICH THEY WERE ENROLLED. ESPONDENTS REPORTING WHICH HAS BEEN ADDED TO DULD EXERCISE CAUTION
vx42 Q158A490 1 58 - 58 Q158A490 EIC TRAIN STILL-IN JOB ENTRY PROGRAM 1990	
Q158 STILL PARTICIPATING THE JOB ENTRY/RE-ENTRY	PROGRAM
xxx BLANK DID NOT PARTICIPATE 18397080	62998
1 STILL PARTICIPATING	18 3068
9 NOT STATED	0 0
THIS QUESTION WAS DESIGNED TO IDENTIFY PARTICIPATION IN PROGRA EMPLOYMENT AND IMMIGRATION CANADA CANADA UNDER THE CANADIA	



XXX BLANK DID NOT PARTICIPATE 18398930	63009
1 STILL PARTICIPATING	7 1218
9 NOT STATED	0 0
THIS QUESTION WAS DESIGNED TO IDENTIFY PARTICIPATION IN PROGRAMS SF EMPLOYMENT AND IMMIGRATION CANADA CANADA UNDER THE CANADIAN JOB SUCH IDENTIFICATION IS NOTORIOUSLY DIFFICULT, LARGELY DUE TO THE FAC HAVE DIFFICULTY RECALLING THE EXACT NAME OF THE PROGRAM IN WHICH T THE LMAS PROVED TO BE NO EXCEPTION TO THIS RULE WITH 173 1986 RESPOI PARTICIPATION IN THE NON-EXISTENT "WORK EXPERIENCE PROGRAM", WHICH PROVIDE A MEASURE OF RESPONSE QUALITY. AS A RESULT, USERS SHOULD E WHEN ANALYZING INDIVIDUAL CJS PROGRAMS.	S STRATEGY (CJS). T THAT PARTICIPANTS HEY WERE ENROLLED. NDENTS REPORTING I HAS BEEN ADDED TO
vx47 Q158C190 1 69 - 69 Q158C190 EIC TRAIN STILL INVESTMENT PROGRAM	
Q158 IN 1990, DIDPARTICIPATE IN ANY OF THE FOLLOWING SPONSORED BY THE FEDERAL GOVERNMENT UNDER THE G STRATEGY? SKILL INVESTMENT PROGRAM	
xxx BLANK DID NOT PARTICIPATE 18220270	62285
1 YES	83 20950
2 NO 158928	648
SUCH IDENTIFICATION IS NOTORIOUSLY DIFFICULT, LARGELY DUE TO THE FAC HAVE DIFFICULTY RECALLING THE EXACT NAME OF THE PROGRAM IN WHICH T THE LMAS PROVED TO BE NO EXCEPTION TO THIS RULE WITH 173 1986 RESPOI PARTICIPATION IN THE NON-EXISTENT "WORK EXPERIENCE PROGRAM", WHICH PROVIDE A MEASURE OF RESPONSE QUALITY. AS A RESULT, USERS SHOULD E WHEN ANALYZING INDIVIDUAL CJS PROGRAMS.	HEY WERE ENROLLED. NDENTS REPORTING I HAS BEEN ADDED TO
vx48 Q158C290 4 70 - 73 Q158C290 EIC TRAIN START DATE SKILL INVESTMENT PROGRAM 1990	
Q158 WHEN DIDSTART PARTICIPATION IN THIS PROGRAM	? THE SKILL
THIS QUESTION REFERS TO SPECIFIC PROGRAMS SPONSORED BY EMPLOYME CANADA (EIC) 88:90 YY FIRST TWO POSITIONS 01:12 MM SECOND TWO POSITION BLANK DID NOT PARTICIPATE	
vx49 Q158C390 4 74 - 77 Q158C390 EIC TRAIN STOP DATE SKILL INVESTMENT PROGRAM 1990	
Q158 WHEN DIDSTOP PARTICIPATION IN THIS PROGRAM? INVESTMENT PROGRAM	THE SKILL
THIS QUESTION WAS DESIGNED TO IDENTIFY PARTICIPATION IN PROGRAMS SF EMPLOYMENT AND IMMIGRATION CANADA CANADA UNDER THE CANADIAN JOB SUCH IDENTIFICATION IS NOTORIOUSLY DIFFICULT, LARGELY DUE TO THE FAC HAVE DIFFICULTY RECALLING THE EXACT NAME OF THE PROGRAM IN WHICH T THE LMAS PROVED TO BE NO EXCEPTION TO THIS RULE WITH 173 1986 RESPON PARTICIPATION IN THE NON-EXISTENT "WORK EXPERIENCE PROGRAM", WHICH PROVIDE A MEASURE OF RESPONSE QUALITY. AS A RESULT, USERS SHOULD E	IS STRATEGY (CJS). T THAT PARTICIPANTS HEY WERE ENROLLED. NDENTS REPORTING I HAS BEEN ADDED TO

WHEN ANALYZING INDIVIDUAL CJS PROGRAMS. 90:91 YY FIRST TWO POSITIONS 01:12 MM SECOND TWO POSITIONS 99:99 NOT STATED BLANK DID NOT PARTICIPATE

vx50 Q158C490 1 78 - 78 Q158C490 EIC TRAIN STILL-IN SKILLS INVESTMENT PROGRAM 1990 Q158 STILL PARTICIPATING THE SKILL INVESTMENT PROGRAM xxx BLANK DID NOT PARTICIPATE 63007 18397581 9 256 9 NOT STATED 0 0 THIS QUESTION WAS DESIGNED TO IDENTIFY PARTICIPATION IN PROGRAMS SPONSORED BY EMPLOYMENT AND IMMIGRATION CANADA CANADA UNDER THE CANADIAN JOBS STRATEGY (CJS SUCH IDENTIFICATION IS NOTORIOUSLY DIFFICULT, LARGELY DUE TO THE FACT THAT PARTICIPA HAVE DIFFICULTY RECALLING THE EXACT NAME OF THE PROGRAM IN WHICH THEY WERE ENROL THE LMAS PROVED TO BE NO EXCEPTION TO THIS RULE WITH 173 1986 RESPONDENTS REPORTIN PROVIDE A MEASURE OF RESPONSE QUALITY. AS A RESULT, USERS SHOULD EXERCISE CAUTION WHEN ANALYZING INDIVIDUAL CJS PROGRAMS. vx51 Q158 D190 1 79 - 79 Q1588 IN 1990, DIDPARTICIPATE IN ANY OF THE FOLLOWING PROGRAMS SPONSORED BY THE FEDERAL GOVERNMENT UNDER THE CANADIAN JOI STRATEGY? SKILL SHORTAGES PROGRAM	S). ANTS LLED. NG D TO N
xxx BLANK DID NOT PARTICIPATE 63007 18397581 1 STILL PARTICIPATING 9 256 9 NOT STATED 0 0 THIS QUESTION WAS DESIGNED TO IDENTIFY PARTICIPATION IN PROGRAMS SPONSORED BY EMPLOYMENT AND IMMIGRATION CANADA CANADA UNDER THE CANADIAN JOBS STRATEGY (CJS SUCH IDENTIFICATION IS NOTORIOUSLY DIFFICULT, LARGELY DUE TO THE FACT THAT PARTICIPA HAVE DIFFICULTY RECALLING THE EXACT NAME OF THE PROGRAM IN WHICH THEY WERE ENROL THE LMAS PROVED TO BE NO EXCEPTION TO THIS RULE WITH 173 1986 RESPONDENTS REPORTII PARTICIPATION IN THE NON-EXISTENT "WORK EXPERIENCE PROGRAM", WHICH HAS BEEN ADDED PROVIDE A MEASURE OF RESPONSE QUALITY. AS A RESULT, USERS SHOULD EXERCISE CAUTION WHEN ANALYZING INDIVIDUAL CJS PROGRAMS. Vx51 Q158D190 1 79 - 79 Q158D190 1 79 - 79 Q158D190 1 79 - 79 Q158 IN 1990, DIDPARTICIPATE IN ANY OF THE FOLLOWING PROGRAMS SPONSORED BY THE FEDERAL GOVERNMENT UNDER THE CANADIAN JOI	S). ANTS LLED. NG D TO N
18397581 1 STILL PARTICIPATING 9 256 9 NOT STATED 0 0 THIS QUESTION WAS DESIGNED TO IDENTIFY PARTICIPATION IN PROGRAMS SPONSORED BY EMPLOYMENT AND IMMIGRATION CANADA CANADA UNDER THE CANADIAN JOBS STRATEGY (CJS SUCH IDENTIFICATION IS NOTORIOUSLY DIFFICULT, LARGELY DUE TO THE FACT THAT PARTICIPA HAVE DIFFICULTY RECALLING THE EXACT NAME OF THE PROGRAM IN WHICH THEY WERE ENROL THE LMAS PROVED TO BE NO EXCEPTION TO THIS RULE WITH 173 1986 RESPONDENTS REPORTIN PARTICIPATION IN THE NON-EXISTENT "WORK EXPERIENCE PROGRAM", WHICH HAS BEEN ADDED PROVIDE A MEASURE OF RESPONSE QUALITY. AS A RESULT, USERS SHOULD EXERCISE CAUTION WHEN ANALYZING INDIVIDUAL CJS PROGRAMS. Vx51 Q158D190 1 79-79 Q158D190 EIC TRAIN SKILL SHORTAGE PROGRAM 1990 Q158 IN 1990, DIDPARTICIPATE IN ANY OF THE FOLLOWING PROGRAMS SPONSORED BY THE FEDERAL GOVERNMENT UNDER THE CANADIAN JOB	S). ANTS LLED. NG D TO N
9 NOT STATED 0 0 9 NOT STATED 0 0 THIS QUESTION WAS DESIGNED TO IDENTIFY PARTICIPATION IN PROGRAMS SPONSORED BY EMPLOYMENT AND IMMIGRATION CANADA CANADA UNDER THE CANADIAN JOBS STRATEGY (CJS SUCH IDENTIFICATION IS NOTORIOUSLY DIFFICULT, LARGELY DUE TO THE FACT THAT PARTICIPA HAVE DIFFICULTY RECALLING THE EXACT NAME OF THE PROGRAM IN WHICH THEY WERE ENROL PARTICIPATION IN THE NON-EXISTENT "WORK EXPERIENCE PROGRAM", WHICH HAS BEEN ADDED PROVIDE A MEASURE OF RESPONSE QUALITY. AS A RESULT, USERS SHOULD EXERCISE CAUTION WHEN ANALYZING INDIVIDUAL CJS PROGRAMS. VX51 Q158D190 1 79-79 Q158D190 EIC TRAIN SKILL SHORTAGE PROGRAM 1990 Q158 IN 1990, DIDPARTICIPATE IN ANY OF THE FOLLOWING PROGRAMS SPONSORED BY THE FEDERAL GOVERNMENT UNDER THE CANADIAN JOB	S). ANTS LLED. NG D TO N
EMPLOYMENT AND IMMIGRATION CANADA CANADA UNDER THE CANADIAN JOBS STRATEGY (CJS SUCH IDENTIFICATION IS NOTORIOUSLY DIFFICULT, LARGELY DUE TO THE FACT THAT PARTICIPA HAVE DIFFICULTY RECALLING THE EXACT NAME OF THE PROGRAM IN WHICH THEY WERE ENROL THE LMAS PROVED TO BE NO EXCEPTION TO THIS RULE WITH 173 1986 RESPONDENTS REPORTIN PARTICIPATION IN THE NON-EXISTENT "WORK EXPERIENCE PROGRAM", WHICH HAS BEEN ADDED PROVIDE A MEASURE OF RESPONSE QUALITY. AS A RESULT, USERS SHOULD EXERCISE CAUTION WHEN ANALYZING INDIVIDUAL CJS PROGRAMS. VX51 Q158D190 1 79-79 Q158D190 EIC TRAIN SKILL SHORTAGE PROGRAM 1990 Q158 IN 1990, DIDPARTICIPATE IN ANY OF THE FOLLOWING PROGRAMS SPONSORED BY THE FEDERAL GOVERNMENT UNDER THE CANADIAN JOB	ÁNTS LLED. NG D TO N
Q158D190 EIC TRAIN SKILL SHORTAGE PROGRAM 1990 Q158 IN 1990, DIDPARTICIPATE IN ANY OF THE FOLLOWING PROGRAMS SPONSORED BY THE FEDERAL GOVERNMENT UNDER THE CANADIAN JOI	
SPONSORED BY THE FEDERAL GOVERNMENT UNDER THE CANADIAN JOI	
XXX BLANK DID NOT PARTICIPATE 62285 18220270 62285	
1 YES 16 333 2 NO 715 176541	38
THIS QUESTION WAS DESIGNED TO IDENTIFY PARTICIPATION IN PROGRAMS SPONSORED BY EMPLOYMENT AND IMMIGRATION CANADA CANADA UNDER THE CANADIAN JOBS STRATEGY (CJS SUCH IDENTIFICATION IS NOTORIOUSLY DIFFICULT, LARGELY DUE TO THE FACT THAT PARTICIPA HAVE DIFFICULTY RECALLING THE EXACT NAME OF THE PROGRAM IN WHICH THEY WERE ENROL THE LMAS PROVED TO BE NO EXCEPTION TO THIS RULE WITH 173 1986 RESPONDENTS REPORTIN PARTICIPATION IN THE NON-EXISTENT "WORK EXPERIENCE PROGRAM", WHICH HAS BEEN ADDED PROVIDE A MEASURE OF RESPONSE QUALITY. AS A RESULT, USERS SHOULD EXERCISE CAUTION WHEN ANALYZING INDIVIDUAL CJS PROGRAMS.	ÁNTS LLED. NG D TO
vx52 Q158D290 4 80 - 83 Q158D290 EIC TRAIN START DATE SKILL INVESTMENT PROGRAM 1990	
Q158 WHEN DIDSTART PARTICIPATION IN THIS PROGRAM? THE SKILL SHORTAGES PROGRAM	
THIS QUESTION REFERS TO SPECIFIC PROGRAMS SPONSORED BY EMPLOYMENT AND IMMIGRAT CANADA (EIC) 88:90 YY FIRST TWO POSITIONS 01:12 MM SECOND TWO POSITIONS 99:99 NOT STA BLANK DID NOT PARTICIPATE	
vx53 Q158D390 4 84 - 87 Q158D390 EIC TRAIN STOP DATE SKILL INVESTMENT PROGRAM 1990	
Q158 WHEN DIDSTOP PARTICIPATION IN THIS PROGRAM? THE SKILL SHORTAGES PROGRAM	

THIS QUESTION WAS DESIGNED TO IDENTIFY PARTICIPATION IN PROGRAMS SPONSORED BY EMPLOYMENT AND IMMIGRATION CANADA CANADA UNDER THE CANADIAN JOBS STRATEGY (CJS). SUCH IDENTIFICATION IS NOTORIOUSLY DIFFICULT, LARGELY DUE TO THE FACT THAT PARTICIPANTS HAVE DIFFICULTY RECALLING THE EXACT NAME OF THE PROGRAM IN WHICH THEY WERE ENROLLED. THE LMAS PROVED TO BE NO EXCEPTION TO THIS RULE WITH 173 1986 RESPONDENTS REPORTING PARTICIPATION IN THE NON-EXISTENT "WORK EXPERIENCE PROGRAM", WHICH HAS BEEN ADDED TO PROVIDE A MEASURE OF RESPONSE QUALITY. AS A RESULT, USERS SHOULD EXERCISE CAUTION WHEN ANALYZING INDIVIDUAL CJS PROGRAMS. 90:91 YY FIRST TWO POSITIONS 01:12 MM SECOND TWO POSITIONS 99:99 NOT STATED BLANK DID NOT PARTICIPATE

vx54 Q158D490 **1 88 - 88** Q158D490 FIC TRAIN STILL-IN SKILL SHORTAGES PROGRAM

Q158D490 EIC TRAIN STILL-IN SKILL SHORTAGES PROGRAM 1990 Q158 STILL PARTICIPATING THE SKILL SHORTAGES PROGRAM... **XXX** BLANK DID NOT PARTICIPATE 63015 18399707 **1** STILL PARTICIPATING 441 1 **9** NOT STATED 0 0 THIS QUESTION WAS DESIGNED TO IDENTIFY PARTICIPATION IN PROGRAMS SPONSORED BY EMPLOYMENT AND IMMIGRATION CANADA CANADA UNDER THE CANADIAN JOBS STRATEGY (CJS). SUCH IDENTIFICATION IS NOTORIOUSLY DIFFICULT, LARGELY DUE TO THE FACT THAT PARTICIPANTS HAVE DIFFICULTY RECALLING THE EXACT NAME OF THE PROGRAM IN WHICH THEY WERE ENROLLED. THE LMAS PROVED TO BE NO EXCEPTION TO THIS RULE WITH 173 1986 RESPONDENTS REPORTING PARTICIPATION IN THE NON-EXISTENT "WORK EXPERIENCE PROGRAM", WHICH HAS BEEN ADDED TO PROVIDE A MEASURE OF RESPONSE QUALITY. AS A RESULT, USERS SHOULD EXERCISE CAUTION WHEN ANALYZING INDIVIDUAL CJS PROGRAMS. Q158E190 89 - 89 vx55 1 Q158E190 EIC TRAIN CHALLENGE 90 PROGRAM 1990 Q158 IN 1990, DID...PARTICIPATE IN ANY OF THE FOLLOWING PROGRAMS SPONSORED BY THE FEDERAL GOVERNMENT UNDER THE CANADIAN JOBS STRATEGY? CHALLENGE 90 PROGRAM... **XXX** BLANK DID NOT PARTICIPATE 62285 18220270 1 YES 23 3865 2 NO 708 176013 THIS QUESTION WAS DESIGNED TO IDENTIFY PARTICIPATION IN PROGRAMS SPONSORED BY EMPLOYMENT AND IMMIGRATION CANADA CANADA UNDER THE CANADIAN JOBS STRATEGY (CJS). SUCH IDENTIFICATION IS NOTORIOUSLY DIFFICULT, LARGELY DUE TO THE FACT THAT PARTICIPANTS HAVE DIFFICULTY RECALLING THE EXACT NAME OF THE PROGRAM IN WHICH THEY WERE ENROLLED. THE LMAS PROVED TO BE NO EXCEPTION TO THIS RULE WITH 173 1986 RESPONDENTS REPORTING PARTICIPATION IN THE NON-EXISTENT "WORK EXPERIENCE PROGRAM", WHICH HAS BEEN ADDED TO PROVIDE A MEASURE OF RESPONSE QUALITY. AS A RESULT, USERS SHOULD EXERCISE CAUTION WHEN ANALYZING INDIVIDUAL CJS PROGRAMS. Q158E290 vx56 4 90 - 93 Q158E290 EIC TRAIN START DATE CHALLENGE 90 PROGRAM 1990

Q158 WHEN DID...START PARTICIPATION IN THIS PROGRAM? THE CHALLENGE 90 PROGRAM...

THIS QUESTION REFERS TO SPECIFIC PROGRAMS SPONSORED BY EMPLOYMENT AND IMMIGRATION CANADA (EIC) 88:90 YY FIRST TWO POSITIONS 01:12 MM SECOND TWO POSITIONS 99:99 NOT STATED

BLANK DID NOT PARTICIPATE

vx57 Q158E390 **4** 94 - 97

Q158E390 EIC TRAIN STOP DATE CHALLENGE 90 PROGRAM 1990

Q158 WHEN DID...STOP PARTICIPATION IN THIS PROGRAM? THE CHALLENGE 90 PROGRAM...

THIS QUESTION WAS DESIGNED TO IDENTIFY PARTICIPATION IN PROGRAMS SPONSORED BY EMPLOYMENT AND IMMIGRATION CANADA CANADA UNDER THE CANADIAN JOBS STRATEGY (CJS). SUCH IDENTIFICATION IS NOTORIOUSLY DIFFICULT, LARGELY DUE TO THE FACT THAT PARTICIPANTS HAVE DIFFICULTY RECALLING THE EXACT NAME OF THE PROGRAM IN WHICH THEY WERE ENROLLED. THE LMAS PROVED TO BE NO EXCEPTION TO THIS RULE WITH 173 1986 RESPONDENTS REPORTING PARTICIPATION IN THE NON-EXISTENT "WORK EXPERIENCE PROGRAM", WHICH HAS BEEN ADDED TO PROVIDE A MEASURE OF RESPONSE QUALITY. AS A RESULT, USERS SHOULD EXERCISE CAUTION WHEN ANALYZING INDIVIDUAL CJS PROGRAMS. 90:91 YY FIRST TWO POSITIONS 01:12 MM SECOND TWO POSITIONS 99:99 NOT STATED BLANK DID NOT PARTICIPATE

vx58 Q158E490 **1** 98 - 98

Q158E490 EIC TRAIN STILL-IN CHALLENGE 90 PROGRAM 1990

Q158 STILL PARTICIPATING THE CHALLENGE 90 PROGR	AW
xxx BLANK DID NOT PARTICIPATE 18400148	63016
1 STILL PARTICIPATING	0 0
9 NOT STATED	0 0

THIS QUESTION WAS DESIGNED TO IDENTIFY PARTICIPATION IN PROGRAMS SPONSORED BY EMPLOYMENT AND IMMIGRATION CANADA CANADA UNDER THE CANADIAN JOBS STRATEGY (CJS). SUCH IDENTIFICATION IS NOTORIOUSLY DIFFICULT, LARGELY DUE TO THE FACT THAT PARTICIPANTS HAVE DIFFICULTY RECALLING THE EXACT NAME OF THE PROGRAM IN WHICH THEY WERE ENROLLED. THE LMAS PROVED TO BE NO EXCEPTION TO THIS RULE WITH 173 1986 RESPONDENTS REPORTING PARTICIPATION IN THE NON-EXISTENT "WORK EXPERIENCE PROGRAM", WHICH HAS BEEN ADDED TO PROVIDE A MEASURE OF RESPONSE QUALITY. AS A RESULT, USERS SHOULD EXERCISE CAUTION WHEN ANALYZING INDIVIDUAL CJS PROGRAMS.

vx59 Q158F190 **1** 99 - 99

Q158F190 EIC TRAIN COMMUNITY FUTURES PROGRAM 1990

Q158 IN 1990, DID...PARTICIPATE IN ANY OF THE FOLLOWING PROGRAMS SPONSORED BY THE FEDERAL GOVERNMENT UNDER THE CANADIAN JOBS STRATEGY? COMMUNITY FUTURES PROGRAM...

 xxx
 BLANK DID NOT PARTICIPATE 18220270
 62285

 1
 YES
 31
 8147

 2
 NO
 700
 700

 171731
 171731
 171731
 171731

THIS QUESTION WAS DESIGNED TO IDENTIFY PARTICIPATION IN PROGRAMS SPONSORED BY EMPLOYMENT AND IMMIGRATION CANADA CANADA UNDER THE CANADIAN JOBS STRATEGY (CJS). SUCH IDENTIFICATION IS NOTORIOUSLY DIFFICULT, LARGELY DUE TO THE FACT THAT PARTICIPANTS HAVE DIFFICULTY RECALLING THE EXACT NAME OF THE PROGRAM IN WHICH THEY WERE ENROLLED. THE LMAS PROVED TO BE NO EXCEPTION TO THIS RULE WITH 173 1986 RESPONDENTS REPORTING PARTICIPATION IN THE NON-EXISTENT "WORK EXPERIENCE PROGRAM", WHICH HAS BEEN ADDED TO PROVIDE A MEASURE OF RESPONSE QUALITY. AS A RESULT, USERS SHOULD EXERCISE CAUTION WHEN ANALYZING INDIVIDUAL CJS PROGRAMS.

vx60 Q158F290 **4** 100 - 103

Q158F290 EIC TRAIN	START DATE	COMMUNITY	FUTURES	PROGRAM	1990

Q158 WHEN DIDSTART PARTICIPATION IN THIS PROGR FUTURES PROGRAM	AM? THE COMMUNITY
THIS QUESTION REFERS TO SPECIFIC PROGRAMS SPONSORED BY EMPLO CANADA (EIC) 88:90 YY FIRST TWO POSITIONS 01:12 MM SECOND TWO POS BLANK DID NOT PARTICIPATE	
vx61 Q158F390 4 104 - 107 Q158F390 EIC TRAIN STOP DATE COMMUNITY FUTURES PROGRAM 1990	
Q158 WHEN DIDSTOP PARTICIPATION IN THIS PROGRA FUTURES PROGRAM	M? THE COMMUNITY
THIS QUESTION WAS DESIGNED TO IDENTIFY PARTICIPATION IN PROGRAM EMPLOYMENT AND IMMIGRATION CANADA CANADA UNDER THE CANADIAN SUCH IDENTIFICATION IS NOTORIOUSLY DIFFICULT, LARGELY DUE TO THE HAVE DIFFICULTY RECALLING THE EXACT NAME OF THE PROGRAM IN WHIG THE LMAS PROVED TO BE NO EXCEPTION TO THIS RULE WITH 173 1986 RES PARTICIPATION IN THE NON-EXISTENT "WORK EXPERIENCE PROGRAM", WI PROVIDE A MEASURE OF RESPONSE QUALITY. AS A RESULT, USERS SHOU WHEN ANALYZING INDIVIDUAL CJS PROGRAMS. 90:91 YY FIRST TWO POSIT TWO POSITIONS 99:99 NOT STATED BLANK DID NOT PARTICIPATE	I JOBS STRATEGY (CJS). FACT THAT PARTICIPANTS CH THEY WERE ENROLLED. SPONDENTS REPORTING HICH HAS BEEN ADDED TO JLD EXERCISE CAUTION
vx62 Q158F490 1 108 - 108 Q158F490 EIC TRAIN STILL-IN COMMUNITY FUTURES PROGRAM 1990	
Q158 STILL PARTICIPATING THE COMMUNITY FUTURES F	PROGRAM
XXX BLANK DID NOT PARTICIPATE 18398472	63008
1 STILL PARTICIPATING	8 1676
9 NOT STATED	0 0
THIS QUESTION WAS DESIGNED TO IDENTIFY PARTICIPATION IN PROGRAM EMPLOYMENT AND IMMIGRATION CANADA CANADA UNDER THE CANADIAN SUCH IDENTIFICATION IS NOTORIOUSLY DIFFICULT, LARGELY DUE TO THE HAVE DIFFICULTY RECALLING THE EXACT NAME OF THE PROGRAM IN WHIC THE LMAS PROVED TO BE NO EXCEPTION TO THIS RULE WITH 173 1986 RES PARTICIPATION IN THE NON-EXISTENT "WORK EXPERIENCE PROGRAM", WI PROVIDE A MEASURE OF RESPONSE QUALITY. AS A RESULT, USERS SHOU WHEN ANALYZING INDIVIDUAL CJS PROGRAMS.	JOBS STRATEGY (CJS). FACT THAT PARTICIPANTS CH THEY WERE ENROLLED. SPONDENTS REPORTING HICH HAS BEEN ADDED TO
vx63 Q158G190 1 109 - 109 Q158G190 EIC TRAIN ANY OTHER PROGRAM 1990	
Q158 IN 1990, DIDPARTICIPATE IN ANY OF THE FOLLOW SPONSORED BY THE FEDERAL GOVERNMENT UNDER TH STRATEGY? ANY OTHER PROGRAM	
xxx BLANK DID NOT PARTICIPATE 18220270	62285
1 YES	267 69383
2 NO 110496	464
THIS QUESTION WAS DESIGNED TO IDENTIFY PARTICIPATION IN PROGRAM EMPLOYMENT AND IMMIGRATION CANADA CANADA UNDER THE CANADIAN	

SUCH IDENTIFICATION IS NOTORIOUSLY DIFFICULT, LARGELY DUE TO THE HAVE DIFFICULTY RECALLING THE EXACT NAME OF THE PROGRAM IN WHIT THE LMAS PROVED TO BE NO EXCEPTION TO THIS RULE WITH 173 1986 RES PARTICIPATION IN THE NON-EXISTENT "WORK EXPERIENCE PROGRAM", WI PROVIDE A MEASURE OF RESPONSE QUALITY. AS A RESULT, USERS SHOU WHEN ANALYZING INDIVIDUAL CJS PROGRAMS.	CH THEY WERE ENROLLED. SPONDENTS REPORTING HICH HAS BEEN ADDED TO
vx64 Q158G290 4 110 - 113 Q158G290 EIC TRAIN START DATE ANY OTHER PROGRAM 1990	
Q158 WHEN DIDSTART PARTICIPATION IN THIS PROGR PROGRAM	AM? ANY OTHER
THIS QUESTION REFERS TO SPECIFIC PROGRAMS SPONSORED BY EMPLO CANADA (EIC) 88:90 YY FIRST TWO POSITIONS 01:12 MM SECOND TWO POS BLANK DID NOT PARTICIPATE	
vx65 Q158G390 4 114 - 117 Q158G390 EIC TRAIN STOP DATE ANY OTHER PROGRAM 1990	
Q158 WHEN DIDSTOP PARTICIPATION IN THIS PROGRA PROGRAM	M? ANY OTHER
THIS QUESTION WAS DESIGNED TO IDENTIFY PARTICIPATION IN PROGRAM EMPLOYMENT AND IMMIGRATION CANADA CANADA UNDER THE CANADIAN SUCH IDENTIFICATION IS NOTORIOUSLY DIFFICULT, LARGELY DUE TO THE HAVE DIFFICULTY RECALLING THE EXACT NAME OF THE PROGRAM IN WHIT THE LMAS PROVED TO BE NO EXCEPTION TO THIS RULE WITH 173 1986 RES PARTICIPATION IN THE NON-EXISTENT "WORK EXPERIENCE PROGRAM", WI PROVIDE A MEASURE OF RESPONSE QUALITY. AS A RESULT, USERS SHOU WHEN ANALYZING INDIVIDUAL CJS PROGRAMS. 90:91 YY FIRST TWO POSIT TWO POSITIONS 99:99 NOT STATED BLANK DID NOT PARTICIPATE	I JOBS STRATEGY (CJS). FACT THAT PARTICIPANTS CH THEY WERE ENROLLED. SPONDENTS REPORTING HICH HAS BEEN ADDED TO JLD EXERCISE CAUTION
vx66 Q158G490 1 118 - 118 Q158G490 EIC TRAIN STILL-IN ANY OTHER PROGRAM 1990	
Q158 STILL PARTICIPATING ANY OTHER PROGRAM	
xxx BLANK DID NOT PARTICIPATE 18383603	62964
1 STILL PARTICIPATING 9 NOT STATED	52 16545 0 0
THIS QUESTION WAS DESIGNED TO IDENTIFY PARTICIPATION IN PROGRAM EMPLOYMENT AND IMMIGRATION CANADA CANADA UNDER THE CANADIAN SUCH IDENTIFICATION IS NOTORIOUSLY DIFFICULT, LARGELY DUE TO THE HAVE DIFFICULTY RECALLING THE EXACT NAME OF THE PROGRAM IN WHIT THE LMAS PROVED TO BE NO EXCEPTION TO THIS RULE WITH 173 1986 REP PARTICIPATION IN THE NON-EXISTENT "WORK EXPERIENCE PROGRAM", WI PROVIDE A MEASURE OF RESPONSE QUALITY. AS A RESULT, USERS SHOU WHEN ANALYZING INDIVIDUAL CJS PROGRAMS.	I JOBS STRATEGY (CJS). FACT THAT PARTICIPANTS CH THEY WERE ENROLLED. SPONDENTS REPORTING HICH HAS BEEN ADDED TO
vx67 Q159_90 1 119 - 119 Q159_90 TOOK OTHER SKILLS TRAIN PROGRAM 25+ HOURS 1990	
Q159 DIDTAKE ANY OTHER TRAINING WHICH LASTED N TO LEARN A NEW JOB RELATED SKILL OR GET A NEW JO	
xxx BLANK 179879	731

1 YES 1000609	3343
2 NO 17219660	58942
STARTING IN 1987, THOSE WHO DID NOT REPORT EMPLOYMENT AND ASKED TO REPORT OTHER TRAINING TAKEN DURING THE CALENDAR	
vx68 Q160_90 1 120 - 120 Q160_90 OTHER SKILLS TRAIN FULL-PART-TIME PROGRAM 1990	
Q160 WAS THIS TRAINING FULL-TIME OR PART-TIME	?
XXX BLANK	59673
17399539 1 FULL-TIME 408519	1412
2 PART-TIME 581469	1882
3 BOTH	49 10622
STARTING IN 1987, THOSE WHO DID NOT REPORT EMPLOYMENT AND ASKED TO REPORT OTHER TRAINING TAKEN DURING THE CALENDAR	
vx69 Q161JA90 1 121 - 121	
Q161JA90 JANUARY OTHER SKILLS TRAIN PROGRAM 1990	20
Q161 IN WHICH MONTH(S) DIDTAKE THIS TRAINING	5?
xxx BLANK 18216560	62358
1 JANUARY 183589	658
9 NOT STATED	0 0
STARTING IN 1987, THOSE WHO DID NOT REPORT EMPLOYMENT AND ASKED TO REPORT OTHER TRAINING TAKEN DURING THE CALENDAR	
vx70 Q161FE90 1 122 - 122	
Q161FE90 FEBRUARY OTHER SKILLS TRAIN PROGRAM 1990	
Q161 IN WHICH MONTH(S) DIDTAKE THIS TRAINING	G?
xxx BLANK 18164574	62228
	788
1 FEBRUARY	
1 FEBRUARY 235575 9 NOT STATED	0 0
235575	D IMMIGRATION TRAINING ARE
235575 9 NOT STATED STARTING IN 1987, THOSE WHO DID NOT REPORT EMPLOYMENT AND	D IMMIGRATION TRAINING ARE
235575 9 NOT STATED STARTING IN 1987, THOSE WHO DID NOT REPORT EMPLOYMENT AND ASKED TO REPORT OTHER TRAINING TAKEN DURING THE CALENDAR vx71 Q161MR90 1 123 - 123	D IMMIGRATION TRAINING ARE R YEAR.

18155923	
1 MARCH 244225	818
9 NOT STATED	0 0
STARTING IN 1987, THOSE WHO DID NOT REPORT EMP ASKED TO REPORT OTHER TRAINING TAKEN DURING	
vx72 Q161AP90 1 124 - 124 Q161AP90 APRIL OTHER SKILLS TRAIN PROGRAM 1990	0
Q161 IN WHICH MONTH(S) DIDTAKE THI	S TRAINING?
xxx BLANK	62251
18164190 1 APRIL	765
235958 9 NOT STATED	0 0
STARTING IN 1987, THOSE WHO DID NOT REPORT EMP ASKED TO REPORT OTHER TRAINING TAKEN DURING	PLOYMENT AND IMMIGRATION TRAINING ARE
vx73 Q161MY90 1 125 - 125	
Q161MY90 MAY OTHER SKILLS TRAIN PROGRAM 1990	
Q161 IN WHICH MONTH(S) DIDTAKE THI	S TRAINING?
XXX BLANK	62308
18171534 1 MAY	708
228614 9 NOT STATED	0 0
STARTING IN 1987, THOSE WHO DID NOT REPORT EMP ASKED TO REPORT OTHER TRAINING TAKEN DURING	PLOYMENT AND IMMIGRATION TRAINING ARE THE CALENDAR YEAR.
vx74 Q161JN90 1 126 - 126 Q161JN90 JUNE OTHER SKILLS TRAIN PROGRAM 1990	
Q161 IN WHICH MONTH(S) DIDTAKE THI	S TRAINING?
xxx BLANK	62453
18226627 1 JUNE	563
173522 9 NOT STATED	0 0
STARTING IN 1987, THOSE WHO DID NOT REPORT EMP ASKED TO REPORT OTHER TRAINING TAKEN DURING	
vx75 Q161JL90 1 127 - 127 Q161JL90 JULY OTHER SKILLS TRAIN PROGRAM 1990	
Q161 IN WHICH MONTH(S) DIDTAKE THI	S TRAINING?
XXX BLANK	62586
18270560 1 JULY	430

129588 9 NOT STATED	0 0
STARTING IN 1987, THOSE WHO DID NOT REPORT EMPLOYMENT AND IMM ASKED TO REPORT OTHER TRAINING TAKEN DURING THE CALENDAR YEA	
vx76 Q161AU90 1 128 - 128 Q161AU90 AUGUST OTHER SKILLS TRAIN PROGRAM 1990	
Q161 IN WHICH MONTH(S) DIDTAKE THIS TRAINING?	
xxx BLANK 18257935	62583
1 AUGUST 142213	433
9 NOT STATED	0 0
STARTING IN 1987, THOSE WHO DID NOT REPORT EMPLOYMENT AND IMM ASKED TO REPORT OTHER TRAINING TAKEN DURING THE CALENDAR YEA	
vx77 Q161SE90 1 129 - 129 Q161SE90 SEPTEMBER OTHER SKILLS TRAIN PROGRAM 1988	
Q161 IN WHICH MONTH(S) DIDTAKE THIS TRAINING?	
xxx BLANK 18136035	62193
1 SEPTEMBER 264113	823
9 NOT STATED	0 0
STARTING IN 1987, THOSE WHO DID NOT REPORT EMPLOYMENT AND IMM ASKED TO REPORT OTHER TRAINING TAKEN DURING THE CALENDAR YEA	
vx78 Q161OC90 1 130 - 130 Q161OC90 OCTOBER OTHER SKILLS TRAIN PROGRAM 1990	
Q161 IN WHICH MONTH(S) DIDTAKE THIS TRAINING?	
xxx BLANK 18098944	62073
1 OCTOBER 301204	943
9 NOT STATED	0 0
STARTING IN 1987, THOSE WHO DID NOT REPORT EMPLOYMENT AND IMM ASKED TO REPORT OTHER TRAINING TAKEN DURING THE CALENDAR YEA	
vx79 Q161NO90 1 131 - 131 Q161NO90 NOVEMBER OTHER SKILLS TRAIN PROGRAM 1990	
Q161 IN WHICH MONTH(S) DIDTAKE THIS TRAINING?	
xxx BLANK 18113038	62084
1 NOVEMBER 287110	932
9 NOT STATED	0 0

1 132 - 132 x80 Q161DE90 1 132 - 132	
Q161DE90 DECEMBER OTHER SKILLS TRAIN PROGRAM	M 1990
Q161 IN WHICH MONTH(S) DIDTAKE THI	S TRAINING?
xxx BLANK 18184733	62279
1 DECEMBER 215415	737
9 NOT STATED	0 0
STARTING IN 1987, THOSE WHO DID NOT REPORT EMP ASKED TO REPORT OTHER TRAINING TAKEN DURING ⁻	
vx81 Q161TO90 2 133 - 134	
Q161TO90 TOTAL MONTHS IN OTHER SKILLS TRAIN PF	ROGRAM 1990
TOTAL NUMBER OF MONTHS FOR Q161	
xxx BLANK 17399539	59673
yyy 01:12	3343
1000609 99 NOT STATED	0 0
XXX	
x82 Q162_90 1 135 - 135 Q162 90 INCOME ALLOWANCE WHILE TRAIN 1990	
Q162 DIDRECEIVE ANY ALLOWANCES V ALLOWANCES FOR DEPENDENT CARE, F TRAINING?	
XXX BLANK	59673
17399539 1 YES	1080
294545 2 NO	2263
706064 9 NOT STATED	0 0
	0 0
XXX	
IX83 Q10EMP90 2 136 - 137 Q10EMP90 NUMBER EMPLOYERS INCLUDING SELF-EN	IPLOYED IN 1990
Q10 IN 1990, HOW MANY EMPLOYERS DIE EMPLOYMENT?	D WORK FOR, INCLUDING SELF-

ORGANIZED IN TERMS OF JOBS.

EMPVEC90 \$ 10 138 - 147 vx84 EMPVEC90 EMPLOYER ID NUMBER VECTOR 1990 EMPLOYER IDENTIFICATION NUMBER VECTOR FOR 1990 IDENTIFIES JOBS HELD WITH THE SAME EMPLOYER 000000000:1112131415 000000000 THIS PERSON DID NOT WORK IN 1990 1100000000 RECORD HAS ONE JOB 1112131415 RECORD HAS 5 JOBS/ALL DIFF. EMPLOYERS EVERY 2 DIGITS IN THE EMPLOYER VECTOR REPRESENTS DIFFERENT EMPLOYER. EMPLOYER CODES IN THE 10 DIGIT VECTOR CORRESPOND TO THE JOB HELD BY THE PERSON IN THE CALENDAR YEAR UP TO FIVE DIFFERENT JOBS. EMPLOYERS 01-05 CORRESPOND TO EMPLOYERS IN 1988. EMPLOYERS 06-10 CORRESPOND TO EMPLOYERS IN 1989. EMPLOYERS 11-15 CORRESPOND TO EMPLOYERS IN 1990. THE CODES ARE GIVEN IN THE SAME SEQUENCE AS THE JOBS APPEAR ON THE FILE. A "00" INDICATES THAT THERE ARE NO OTHER JOBS FOR THE PERSON. EXAMPLE : 0607060000 IN 1989 0711000000 IN 1990 IN 1989, THIS PERSON WORKED FOR EMPLOYER 06, THEN EMPLOYER 07 AND FINALLY, BACK AGAIN WITH EMPLOYER 06. LAST TWO GROUPS OF TWO ZEROS INDICATE THAT THIS PERSON DID NOT HAVE AN EMPLOYER IN THE LAST TWO PORTIONS OF THE VECTOR. IN 1990, THIS PERSON WORKED FOR THE SAME EMPLOYER 07 AS IN 1989, THEN A NEW EMPLOYER 11. THE LAST THREE GROUPS OF TWO ZEROS INDICATE THAT THIS PERSON DID NOT HAVE ANY OTHER EMPLOYERS IN 1990. JOBIDVEC \$ vx85 10 148 - 157 JOBIDVEC JOB ID VECTOR 1990 JOB ID VECTOR BLANK DID NOT WORK IN 1990 01:15 JOB ID'S OF ALL JOBS IN 1990 IN START DATE OF JOB SEQUENCE 010203040506070809101112131415 SHOWS SEQUENCE OF JOBS IN JOBID. DVTOTJ90 vx86 1 158 - 158 DVTOTJ90 TOTAL NUMBER JOBS 1990 *DV DV FOR TOTAL NUMBER OF JOBS IN 1990 0 DID NOT WORK IN 1990 15092 4411306 yyy 1:5 47924 13988843 THIS CORRESPONDS TO THE NUMBER OF JOBS (OR JOB BLOCKS) THAT APPEAR ON THE FILE FOR THIS PERSON. IT WAS CALCULATED FROM THE NUMBER OF JOB ID'S ON THE PERSON FILE WHICH ARE NOT BLANKS. CLFS9001 1 159 - 159 vx87 CLFS9001 COMPOSITE LABOUR FORCE STATUS ALL-JOBS WEEK 1990 WEEK X OF 53 WEEKS IN 1990 SHOWING HIERARCHICAL LABOUR FORCE STATUS FOR ALL JOBS IN 1990. 1 EMPLOYED 39697 11921055 2 UNEMPLOYED (WITH JOB SEARCH) 3236 799236 3 UNEMPLOYED (NO JOB SEARCH) 570 116093 19513

4 DID NOT WANT WORK 5563765

THIS QUESTION SHOWS THE COMPOSITE LABOUR FORCE STATUS FOR ALL JOBS IN 1990. THIS STATUS FOR EACH WEEK IS HIERARCHICAL THEREFORE ANY EMPLOYMENT IN THIS WEEK FOR ANY JOB WOULD BE CODED FIRST. 1 - THIS RESPONDENT WORKED AT ANY JOB OR BUSINESS ONE HOUR THAT WEEK. 2 - IF A PERSON DID NOT WORK BUT LOOKED FOR WORK AND WAS AVAILABLE FOR WORK AT ANY TIME THAT WEEK. 3 - IF NOT IN EITHER CATEGORY 1 OR 2 BUT THEY WANTED TO WORK A JOB OR BUSINESS THAT WEEK. (WANTED WORK BUT DID NOT LOOK FOR WORK IS COMMONLY REFERRED TO AS DISCOURAGED WORKER SYNDROME) 4 - NOT IN THE LABOUR FORCE BECAUSE NONE OF THE ABOVE OCCURRED: DID NOT WORK, NO ACTIVE JOB SEARCH, AND DID NOT WANT A JOB. REFER TO 7.5.2 OF THE USER DOCUMENTATION FOR MORE INFORMATION.

CLFS9002 160 - 160 vx88 1

CLFS9002 COMPOSITE LABOUR FORCE STATUS ALL-JOBS WEEK 1990

WEEK X OF 53 WEEKS IN 1990 SHOWING HIERARCHICAL LABOUR FORCE STATUS FOR ALL JOBS IN 1990.

1	EMPLOYED 11925201	39724
2	UNEMPLOYED (WITH JOB SEARCH) 807684	3287
3	UNEMPLOYED (NO JOB SEARCH) 115518	563
4	DID NOT WANT WORK 5551745	19442

THIS QUESTION SHOWS THE COMPOSITE LABOUR FORCE STATUS FOR ALL JOBS IN 1990. THIS STATUS FOR EACH WEEK IS HIERARCHICAL THEREFORE ANY EMPLOYMENT IN THIS WEEK FOR ANY JOB WOULD BE CODED FIRST. 1 - THIS RESPONDENT WORKED AT ANY JOB OR BUSINESS ONE HOUR THAT WEEK. 2 - IF A PERSON DID NOT WORK BUT LOOKED FOR WORK AND WAS AVAILABLE FOR WORK AT ANY TIME THAT WEEK. 3 - IF NOT IN EITHER CATEGORY 1 OR 2 BUT THEY WANTED TO WORK A JOB OR BUSINESS THAT WEEK. (WANTED WORK BUT DID NOT LOOK FOR WORK IS COMMONLY REFERRED TO AS DISCOURAGED WORKER SYNDROME) 4 - NOT IN THE LABOUR FORCE BECAUSE NONE OF THE ABOVE OCCURRED: DID NOT WORK, NO ACTIVE JOB SEARCH, AND DID NOT WANT A JOB. REFER TO 7.5.2 OF THE USER DOCUMENTATION FOR MORE INFORMATION.

vx89 CLFS9003 1 161 - 161

CLFS9003 COMPOSITE LABOUR FORCE STATUS ALL-JOBS WEEK 1990

WEEK X OF 53 WEEKS IN 1990 SHOWING HIERARCHICAL LABOUR FORCE STATUS FOR ALL JOBS IN 1990.		
1 EMPLOYED 11944385	39832	
2 UNEMPLOYED (WITH JOB SEARCH) 801192	3268	
3 UNEMPLOYED (NO JOB SEARCH) 115827	557	
4 DID NOT WANT WORK	19359	

DID NOT WANT WORK 5538743

THIS QUESTION SHOWS THE COMPOSITE LABOUR FORCE STATUS FOR ALL JOBS IN 1990. THIS STATUS FOR EACH WEEK IS HIERARCHICAL THEREFORE ANY EMPLOYMENT IN THIS WEEK FOR ANY JOB WOULD BE CODED FIRST. 1 - THIS RESPONDENT WORKED AT ANY JOB OR BUSINESS ONE HOUR THAT WEEK. 2 - IF A PERSON DID NOT WORK BUT LOOKED FOR WORK AND WAS AVAILABLE FOR WORK AT ANY TIME THAT WEEK. 3 - IF NOT IN EITHER CATEGORY 1 OR 2 BUT THEY WANTED TO WORK A JOB OR BUSINESS THAT WEEK. (WANTED WORK BUT DID NOT LOOK FOR WORK IS COMMONLY REFERRED TO AS DISCOURAGED WORKER SYNDROME) 4 - NOT IN THE LABOUR FORCE BECAUSE NONE OF THE ABOVE OCCURRED: DID NOT WORK, NO ACTIVE JOB SEARCH, AND DID NOT WANT A JOB. REFER TO 7.5.2 OF THE USER DOCUMENTATION FOR MORE INFORMATION.

vx90 CLFS9004 1 162 - 162 CLFS9004 COMPOSITE LABOUR FORCE STATUS ALL-JOBS WEEK 1990

WEEK X OF 53 WEEKS IN 1990 SHOWING HIERARCHICAL LABOUR FORCE STATUS FOR ALL JOBS IN 1990.

1	EMPLOYED 11900432	39692
2	UNEMPLOYED (WITH JOB SEARCH) 813100	3326
3	UNEMPLOYED (NO JOB SEARCH) 117426	555
4	DID NOT WANT WORK 5569190	19443

THIS QUESTION SHOWS THE COMPOSITE LABOUR FORCE STATUS FOR ALL JOBS IN 1990. THIS STATUS FOR EACH WEEK IS HIERARCHICAL THEREFORE ANY EMPLOYMENT IN THIS WEEK FOR ANY JOB WOULD BE CODED FIRST. 1 - THIS RESPONDENT WORKED AT ANY JOB OR BUSINESS ONE HOUR THAT WEEK. 2 - IF A PERSON DID NOT WORK BUT LOOKED FOR WORK AND WAS AVAILABLE FOR WORK AT ANY TIME THAT WEEK. 3 - IF NOT IN EITHER CATEGORY 1 OR 2 BUT THEY WANTED TO WORK A JOB OR BUSINESS THAT WEEK. (WANTED WORK BUT DID NOT LOOK FOR WORK IS COMMONLY REFERRED TO AS DISCOURAGED WORKER SYNDROME) 4 - NOT IN THE LABOUR FORCE BECAUSE NONE OF THE ABOVE OCCURRED: DID NOT WORK, NO ACTIVE JOB SEARCH, AND DID NOT WANT A JOB. REFER TO 7.5.2 OF THE USER DOCUMENTATION FOR MORE INFORMATION.

vx91 CLFS9005 1 163 - 163

CLFS9005 COMPOSITE LABOUR FORCE STATUS ALL-JOBS WEEK 1990

WEEK X OF 53 WEEKS IN 1990 SHOWING HIERARCHICAL LABOUR FORCE STATUS FOR ALL JOBS IN 1990.

1	EMPLOYED 11967271	39948
2	UNEMPLOYED (WITH JOB SEARCH) 786659	3213
3	UNEMPLOYED (NO JOB SEARCH) 115645	539
4	DID NOT WANT WORK	19316

THIS QUESTION SHOWS THE COMPOSITE LABOUR FORCE STATUS FOR ALL JOBS IN 1990. THIS STATUS FOR EACH WEEK IS HIERARCHICAL THEREFORE ANY EMPLOYMENT IN THIS WEEK FOR ANY JOB WOULD BE CODED FIRST. 1 - THIS RESPONDENT WORKED AT ANY JOB OR BUSINESS ONE HOUR THAT WEEK. 2 - IF A PERSON DID NOT WORK BUT LOOKED FOR WORK AND WAS AVAILABLE FOR WORK AT ANY TIME THAT WEEK. 3 - IF NOT IN EITHER CATEGORY 1 OR 2 BUT THEY WANTED TO WORK A JOB OR BUSINESS THAT WEEK. (WANTED WORK BUT DID NOT LOOK FOR WORK IS COMMONLY REFERRED TO AS DISCOURAGED WORKER SYNDROME) 4 - NOT IN THE LABOUR FORCE BECAUSE NONE OF THE ABOVE OCCURRED: DID NOT WORK, NO ACTIVE JOB SEARCH, AND DID NOT WANT A JOB. REFER TO 7.5.2 OF THE USER DOCUMENTATION FOR MORE INFORMATION.

vx92 CLFS9006 **1** 164 - 164

CLFS9006 COMPOSITE LABOUR FORCE STATUS ALL-JOBS WEEK 1990

WEEK X OF 53 WEEKS IN 1990 SHOWING HIERARCHICAL LABOUR FORCE STATUS FOR ALL JOBS IN 1990.

1	EMPLOYED 11875483	39623
2	UNEMPLOYED (WITH JOB SEARCH) 820519	3364
3	UNEMPLOYED (NO JOB SEARCH)	549

121373 4 DID NOT WANT WORK 5582772

19480

THIS QUESTION SHOWS THE COMPOSITE LABOUR FORCE STATUS FOR ALL JOBS IN 1990. THIS STATUS FOR EACH WEEK IS HIERARCHICAL THEREFORE ANY EMPLOYMENT IN THIS WEEK FOR ANY JOB WOULD BE CODED FIRST. 1 - THIS RESPONDENT WORKED AT ANY JOB OR BUSINESS ONE HOUR THAT WEEK. 2 - IF A PERSON DID NOT WORK BUT LOOKED FOR WORK AND WAS AVAILABLE FOR WORK AT ANY TIME THAT WEEK. 3 - IF NOT IN EITHER CATEGORY 1 OR 2 BUT THEY WANTED TO WORK A JOB OR BUSINESS THAT WEEK. (WANTED WORK BUT DID NOT LOOK FOR WORK IS COMMONLY REFERRED TO AS DISCOURAGED WORKER SYNDROME) 4 - NOT IN THE LABOUR FORCE BECAUSE NONE OF THE ABOVE OCCURRED: DID NOT WORK, NO ACTIVE JOB SEARCH, AND DID NOT WANT A JOB. REFER TO 7.5.2 OF THE USER DOCUMENTATION FOR MORE INFORMATION.

vx93 CLFS9007 **1 165 - 165**

CLFS9007 COMPOSITE LABOUR FORCE STATUS ALL-JOBS WEEK 1990

WEEK X OF 53 WEEKS IN 1990 SHOWING HIERARCHICAL LABOUR FORCE STATUS FOR ALL JOBS IN 1990.

1	EMPLOYED 11909217	39724
2	UNEMPLOYED (WITH JOB SEARCH) 805504	3317
3	UNEMPLOYED (NO JOB SEARCH) 121055	548
4	DID NOT WANT WORK 5564372	19427

THIS QUESTION SHOWS THE COMPOSITE LABOUR FORCE STATUS FOR ALL JOBS IN 1990. THIS STATUS FOR EACH WEEK IS HIERARCHICAL THEREFORE ANY EMPLOYMENT IN THIS WEEK FOR ANY JOB WOULD BE CODED FIRST. 1 - THIS RESPONDENT WORKED AT ANY JOB OR BUSINESS ONE HOUR THAT WEEK. 2 - IF A PERSON DID NOT WORK BUT LOOKED FOR WORK AND WAS AVAILABLE FOR WORK AT ANY TIME THAT WEEK. 3 - IF NOT IN EITHER CATEGORY 1 OR 2 BUT THEY WANTED TO WORK A JOB OR BUSINESS THAT WEEK. (WANTED WORK BUT DID NOT LOOK FOR WORK IS COMMONLY REFERRED TO AS DISCOURAGED WORKER SYNDROME) 4 - NOT IN THE LABOUR FORCE BECAUSE NONE OF THE ABOVE OCCURRED: DID NOT WORK, NO ACTIVE JOB SEARCH, AND DID NOT WANT A JOB. REFER TO 7.5.2 OF THE USER DOCUMENTATION FOR MORE INFORMATION.

vx94 CLFS9008 1 166 - 166

CLFS9008 COMPOSITE LABOUR FORCE STATUS ALL-JOBS WEEK 1990

WEEK X OF 53 WEEKS IN 1990 SHOWING HIERARCHICAL LABOUR FORCE STATUS FOR ALL JOBS IN 1990.

1	EMPLOYED 11879411	39611
2	UNEMPLOYED (WITH JOB SEARCH) 820458	3375
3	UNEMPLOYED (NO JOB SEARCH) 121957	554
4	DID NOT WANT WORK 5578323	19476

THIS QUESTION SHOWS THE COMPOSITE LABOUR FORCE STATUS FOR ALL JOBS IN 1990. THIS STATUS FOR EACH WEEK IS HIERARCHICAL THEREFORE ANY EMPLOYMENT IN THIS WEEK FOR ANY JOB WOULD BE CODED FIRST. 1 - THIS RESPONDENT WORKED AT ANY JOB OR BUSINESS ONE HOUR THAT WEEK. 2 - IF A PERSON DID NOT WORK BUT LOOKED FOR WORK AND WAS AVAILABLE FOR WORK AT ANY TIME THAT WEEK. 3 - IF NOT IN EITHER CATEGORY 1 OR 2 BUT THEY WANTED TO WORK A JOB OR BUSINESS THAT WEEK. (WANTED WORK BUT DID NOT LOOK FOR WORK IS COMMONLY REFERRED TO AS DISCOURAGED WORKER SYNDROME) 4 - NOT IN THE LABOUR FORCE BECAUSE NONE OF THE

ABOVE OCCURRED: DID NOT WORK, NO ACTIVE JOB SEARCH, AND DID NOT WANT A JOB. REFER TO 7.5.2 OF THE USER DOCUMENTATION FOR MORE INFORMATION.

vx95 CLFS9009 1 167 - 167 CLFS9009 COMPOSITE LABOUR FORCE STATUS ALL-JOBS WEEK 199	0
WEEK X OF 53 WEEKS IN 1990 SHOWING HIERARCH STATUS FOR ALL JOBS IN 1990.	ICAL LABOUR FORCE
1 EMPLOYED 11968300	39914
2 UNEMPLOYED (WITH JOB SEARCH) 771179	3212
3 UNEMPLOYED (NO JOB SEARCH) 121232	546
4 DID NOT WANT WORK 5539437	19344
THIS QUESTION SHOWS THE COMPOSITE LABOUR FORCE STATUS F STATUS FOR EACH WEEK IS HIERARCHICAL THEREFORE ANY EMPLO JOB WOULD BE CODED FIRST. 1 - THIS RESPONDENT WORKED AT AN THAT WEEK. 2 - IF A PERSON DID NOT WORK BUT LOOKED FOR WOR AT ANY TIME THAT WEEK. 3 - IF NOT IN EITHER CATEGORY 1 OR 2 BU OR BUSINESS THAT WEEK. (WANTED WORK BUT DID NOT LOOK FOR TO AS DISCOURAGED WORKER SYNDROME) 4 - NOT IN THE LABOUR ABOVE OCCURRED: DID NOT WORK, NO ACTIVE JOB SEARCH, AND D 7.5.2 OF THE USER DOCUMENTATION FOR MORE INFORMATION.	OYMENT IN THIS WEEK FOR ANY NY JOB OR BUSINESS ONE HOUR K AND WAS AVAILABLE FOR WORK T THEY WANTED TO WORK A JOB WORK IS COMMONLY REFERRED FORCE BECAUSE NONE OF THE
vx96 CLFS9010 1 168 - 168 CLFS9010 COMPOSITE LABOUR FORCE STATUS ALL-JOBS WEEK 199	0
WEEK X OF 53 WEEKS IN 1990 SHOWING HIERARCH STATUS FOR ALL JOBS IN 1990.	ICAL LABOUR FORCE
1 EMPLOYED 11888526	39604
2 UNEMPLOYED (WITH JOB SEARCH) 820243	3394
3 UNEMPLOYED (NO JOB SEARCH) 117820	546
4 DID NOT WANT WORK 5573559	19472
THIS QUESTION SHOWS THE COMPOSITE LABOUR FORCE STATUS FOR STATUS FOR EACH WEEK IS HIERARCHICAL THEREFORE ANY EMPLO JOB WOULD BE CODED FIRST. 1 - THIS RESPONDENT WORKED AT AN THAT WEEK. 2 - IF A PERSON DID NOT WORK BUT LOOKED FOR WOR AT ANY TIME THAT WEEK. 3 - IF NOT IN EITHER CATEGORY 1 OR 2 BU OR BUSINESS THAT WEEK. (WANTED WORK BUT DID NOT LOOK FOR TO AS DISCOURAGED WORKER SYNDROME) 4 - NOT IN THE LABOUR ABOVE OCCURRED: DID NOT WORK, NO ACTIVE JOB SEARCH, AND D 7.5.2 OF THE USER DOCUMENTATION FOR MORE INFORMATION.	OYMENT IN THIS WEEK FOR ANY NY JOB OR BUSINESS ONE HOUR K AND WAS AVAILABLE FOR WORK T THEY WANTED TO WORK A JOB WORK IS COMMONLY REFERRED FORCE BECAUSE NONE OF THE
vx97 CLFS9011 1 169 - 169 CLFS9011 COMPOSITE LABOUR FORCE STATUS ALL-JOBS WEEK 199	0
WEEK X OF 53 WEEKS IN 1990 SHOWING HIERARCH	-
STATUS FOR ALL JOBS IN 1990.	
1 EMPLOYED	39769

11931175	
2 UNEMPLOYED (WITH JOB SEARCH)	3341
806940 3 UNEMPLOYED (NO JOB SEARCH)	539
116011	555
4 DID NOT WANT WORK 5546022	19367
THIS QUESTION SHOWS THE COMPOSITE LABOUR FORCE STA STATUS FOR EACH WEEK IS HIERARCHICAL THEREFORE ANY JOB WOULD BE CODED FIRST. 1 - THIS RESPONDENT WORKED THAT WEEK. 2 - IF A PERSON DID NOT WORK BUT LOOKED FOI AT ANY TIME THAT WEEK. 3 - IF NOT IN EITHER CATEGORY 1 CO OR BUSINESS THAT WEEK. (WANTED WORK BUT DID NOT LOO TO AS DISCOURAGED WORKER SYNDROME) 4 - NOT IN THE LA ABOVE OCCURRED: DID NOT WORK, NO ACTIVE JOB SEARCH, 7.5.2 OF THE USER DOCUMENTATION FOR MORE INFORMATIO	EMPLOYMENT IN THIS WEEK FOR ANY O AT ANY JOB OR BUSINESS ONE HOUR R WORK AND WAS AVAILABLE FOR WORK R 2 BUT THEY WANTED TO WORK A JOB K FOR WORK IS COMMONLY REFERRED BOUR FORCE BECAUSE NONE OF THE AND DID NOT WANT A JOB. REFER TO
vx98 CLFS9012 1 170 - 170 CLFS9012 COMPOSITE LABOUR FORCE STATUS ALL-JOBS WE	EK 1990
WEEK X OF 53 WEEKS IN 1990 SHOWING HIERA STATUS FOR ALL JOBS IN 1990.	RCHICAL LABOUR FORCE
1 EMPLOYED 11896479	39647
2 UNEMPLOYED (WITH JOB SEARCH) 818516	3411
3 UNEMPLOYED (NO JOB SEARCH) 114714	544
4 DID NOT WANT WORK 5570439	19414
THIS QUESTION SHOWS THE COMPOSITE LABOUR FORCE STA STATUS FOR EACH WEEK IS HIERARCHICAL THEREFORE ANY JOB WOULD BE CODED FIRST. 1 - THIS RESPONDENT WORKED THAT WEEK. 2 - IF A PERSON DID NOT WORK BUT LOOKED FOI AT ANY TIME THAT WEEK. 3 - IF NOT IN EITHER CATEGORY 1 C OR BUSINESS THAT WEEK. (WANTED WORK BUT DID NOT LOO TO AS DISCOURAGED WORKER SYNDROME) 4 - NOT IN THE LA ABOVE OCCURRED: DID NOT WORK, NO ACTIVE JOB SEARCH, 7.5.2 OF THE USER DOCUMENTATION FOR MORE INFORMATIO	EMPLOYMENT IN THIS WEEK FOR ANY AT ANY JOB OR BUSINESS ONE HOUR WORK AND WAS AVAILABLE FOR WORK R 2 BUT THEY WANTED TO WORK A JOB K FOR WORK IS COMMONLY REFERRED BOUR FORCE BECAUSE NONE OF THE AND DID NOT WANT A JOB. REFER TO
vx99 CLFS9013 1 171 - 171	
CLFS9013 COMPOSITE LABOUR FORCE STATUS ALL-JOBS WE	
WEEK X OF 53 WEEKS IN 1990 SHOWING HIERA STATUS FOR ALL JOBS IN 1990.	
1 EMPLOYED 11927342	39753
2 UNEMPLOYED (WITH JOB SEARCH) 804567	3370
3 UNEMPLOYED (NO JOB SEARCH) 112537	541
4 DID NOT WANT WORK 5555702	19352
THIS QUESTION SHOWS THE COMPOSITE LABOUR FORCE STA	TUS FOR ALL JOBS IN 1990 THIS

THIS QUESTION SHOWS THE COMPOSITE LABOUR FORCE STATUS FOR ALL JOBS IN 1990. THIS STATUS FOR EACH WEEK IS HIERARCHICAL THEREFORE ANY EMPLOYMENT IN THIS WEEK FOR ANY

JOB WOULD BE CODED FIRST. 1 - THIS RESPONDENT WORKED AT ANY JOB OR BUSINESS ONE HOUR THAT WEEK. 2 - IF A PERSON DID NOT WORK BUT LOOKED FOR WORK AND WAS AVAILABLE FOR WORK. AT ANY TIME THAT WEEK. 3 - IF NOT IN EITHER CATEGORY 1 OR 2 BUT THEY WANTED TO WORK A JOB OR BUSINESS THAT WEEK. (WANTED WORK BUT DID NOT LOOK FOR WORK IS COMMONLY REFERRED TO AS DISCOURAGED WORKER SYNDROME) 4 - NOT IN THE LABOUR FORCE BECAUSE NONE OF THE ABOVE OCCURRED: DID NOT WORK, NO ACTIVE JOB SEARCH, AND DID NOT WANT A JOB. REFER TO 7.5.2 OF THE USER DOCUMENTATION FOR MORE INFORMATION. vx100 CLFS9014 1 172 - 172 CLFS9014 COMPOSITE LABOUR FORCE STATUS ALL-JOBS WEEK 1990 WEEK X OF 53 WEEKS IN 1990 SHOWING HIERARCHICAL LABOUR FORCE STATUS FOR ALL JOBS IN 1990. 1 EMPLOYED 39934 11962964 2 UNEMPLOYED (WITH JOB SEARCH) 3326 806160 3 UNEMPLOYED (NO JOB SEARCH) 538 103377 **4** DID NOT WANT WORK 19218 5527647 THIS QUESTION SHOWS THE COMPOSITE LABOUR FORCE STATUS FOR ALL JOBS IN 1990. THIS STATUS FOR EACH WEEK IS HIERARCHICAL THEREFORE ANY EMPLOYMENT IN THIS WEEK FOR ANY JOB WOULD BE CODED FIRST. 1 - THIS RESPONDENT WORKED AT ANY JOB OR BUSINESS ONE HOUR THAT WEEK. 2 - IF A PERSON DID NOT WORK BUT LOOKED FOR WORK AND WAS AVAILABLE FOR WORK AT ANY TIME THAT WEEK. 3 - IF NOT IN EITHER CATEGORY 1 OR 2 BUT THEY WANTED TO WORK A JOB OR BUSINESS THAT WEEK. (WANTED WORK BUT DID NOT LOOK FOR WORK IS COMMONLY REFERRED TO AS DISCOURAGED WORKER SYNDROME) 4 - NOT IN THE LABOUR FORCE BECAUSE NONE OF THE ABOVE OCCURRED: DID NOT WORK, NO ACTIVE JOB SEARCH, AND DID NOT WANT A JOB. REFER TO 7.5.2 OF THE USER DOCUMENTATION FOR MORE INFORMATION. CLFS9015 173 - 173 vx101 1 CLFS9015 COMPOSITE LABOUR FORCE STATUS ALL-JOBS WEEK 1990 WEEK X OF 53 WEEKS IN 1990 SHOWING HIERARCHICAL LABOUR FORCE STATUS FOR ALL JOBS IN 1990. 1 EMPLOYED 39909 11939822 2 UNEMPLOYED (WITH JOB SEARCH) 3350 823083 3 UNEMPLOYED (NO JOB SEARCH) 536 103876 4 DID NOT WANT WORK 19221 5533367 THIS QUESTION SHOWS THE COMPOSITE LABOUR FORCE STATUS FOR ALL JOBS IN 1990. THIS STATUS FOR EACH WEEK IS HIERARCHICAL THEREFORE ANY EMPLOYMENT IN THIS WEEK FOR ANY JOB WOULD BE CODED FIRST. 1 - THIS RESPONDENT WORKED AT ANY JOB OR BUSINESS ONE HOUR THAT WEEK. 2 - IF A PERSON DID NOT WORK BUT LOOKED FOR WORK AND WAS AVAILABLE FOR WORK AT ANY TIME THAT WEEK. 3 - IF NOT IN EITHER CATEGORY 1 OR 2 BUT THEY WANTED TO WORK A JOB OR BUSINESS THAT WEEK. (WANTED WORK BUT DID NOT LOOK FOR WORK IS COMMONLY REFERRED TO AS DISCOURAGED WORKER SYNDROME) 4 - NOT IN THE LABOUR FORCE BECAUSE NONE OF THE ABOVE OCCURRED: DID NOT WORK, NO ACTIVE JOB SEARCH, AND DID NOT WANT A JOB, REFER TO

7.5.2 OF THE USER DOCUMENTATION FOR MORE INFORMATION.

vx102 CLFS9016 1 174 - 174 CLFS9016 COMPOSITE LABOUR FORCE STATUS ALL-JOBS WEEK 1990

WEEK X OF 53 WEEKS IN 1990 SHOWING HIERARCHICAL LABOUR FORCE STATUS FOR ALL JOBS IN 1990.

1	EMPLOYED 11970701	40102
2	UNEMPLOYED (WITH JOB SEARCH) 815716	3302
3	UNEMPLOYED (NO JOB SEARCH) 102922	522
4	DID NOT WANT WORK 5510809	19090

THIS QUESTION SHOWS THE COMPOSITE LABOUR FORCE STATUS FOR ALL JOBS IN 1990. THIS STATUS FOR EACH WEEK IS HIERARCHICAL THEREFORE ANY EMPLOYMENT IN THIS WEEK FOR ANY JOB WOULD BE CODED FIRST. 1 - THIS RESPONDENT WORKED AT ANY JOB OR BUSINESS ONE HOUR THAT WEEK. 2 - IF A PERSON DID NOT WORK BUT LOOKED FOR WORK AND WAS AVAILABLE FOR WORK AT ANY TIME THAT WEEK. 3 - IF NOT IN EITHER CATEGORY 1 OR 2 BUT THEY WANTED TO WORK A JOB OR BUSINESS THAT WEEK. (WANTED WORK BUT DID NOT LOOK FOR WORK IS COMMONLY REFERRED TO AS DISCOURAGED WORKER SYNDROME) 4 - NOT IN THE LABOUR FORCE BECAUSE NONE OF THE ABOVE OCCURRED: DID NOT WORK, NO ACTIVE JOB SEARCH, AND DID NOT WANT A JOB. REFER TO 7.5.2 OF THE USER DOCUMENTATION FOR MORE INFORMATION.

vx103 CLFS9017 **1** 175 - 175

CLFS9017 COMPOSITE LABOUR FORCE STATUS ALL-JOBS WEEK 1990

WEEK X OF 53 WEEKS IN 1990 SHOWING HIERARCHICAL LABOUR FORCE STATUS FOR ALL JOBS IN 1990.

1 EMPLOYED 11954271	40079
2 UNEMPLOYED (WITH JOB SEARCH) 829916	3324
3 UNEMPLOYED (NO JOB SEARCH) 101780	511
4 DID NOT WANT WORK 5514182	19102

THIS QUESTION SHOWS THE COMPOSITE LABOUR FORCE STATUS FOR ALL JOBS IN 1990. THIS STATUS FOR EACH WEEK IS HIERARCHICAL THEREFORE ANY EMPLOYMENT IN THIS WEEK FOR ANY JOB WOULD BE CODED FIRST. 1 - THIS RESPONDENT WORKED AT ANY JOB OR BUSINESS ONE HOUR THAT WEEK. 2 - IF A PERSON DID NOT WORK BUT LOOKED FOR WORK AND WAS AVAILABLE FOR WORK AT ANY TIME THAT WEEK. 3 - IF NOT IN EITHER CATEGORY 1 OR 2 BUT THEY WANTED TO WORK A JOB OR BUSINESS THAT WEEK. (WANTED WORK BUT DID NOT LOOK FOR WORK IS COMMONLY REFERRED TO AS DISCOURAGED WORKER SYNDROME) 4 - NOT IN THE LABOUR FORCE BECAUSE NONE OF THE ABOVE OCCURRED: DID NOT WORK, NO ACTIVE JOB SEARCH, AND DID NOT WANT A JOB. REFER TO 7.5.2 OF THE USER DOCUMENTATION FOR MORE INFORMATION.

vx104 CLFS9018 1 176 - 176

CLFS9018 COMPOSITE LABOUR FORCE STATUS ALL-JOBS WEEK 1990

WEEK X OF 53 WEEKS IN 1990 SHOWING HIERARCHICAL LABOUR FORCE STATUS FOR ALL JOBS IN 1990.

1	EMPLOYED 12193821	41081
2	UNEMPLOYED (WITH JOB SEARCH) 777955	3035
3	UNEMPLOYED (NO JOB SEARCH) 100620	497

4 DID NOT WANT WORK 5327753

18403

THIS QUESTION SHOWS THE COMPOSITE LABOUR FORCE STATUS FOR ALL JOBS IN 1990. THIS STATUS FOR EACH WEEK IS HIERARCHICAL THEREFORE ANY EMPLOYMENT IN THIS WEEK FOR ANY JOB WOULD BE CODED FIRST. 1 - THIS RESPONDENT WORKED AT ANY JOB OR BUSINESS ONE HOUR THAT WEEK. 2 - IF A PERSON DID NOT WORK BUT LOOKED FOR WORK AND WAS AVAILABLE FOR WORK AT ANY TIME THAT WEEK. 3 - IF NOT IN EITHER CATEGORY 1 OR 2 BUT THEY WANTED TO WORK A JOB OR BUSINESS THAT WEEK. (WANTED WORK BUT DID NOT LOOK FOR WORK IS COMMONLY REFERRED TO AS DISCOURAGED WORKER SYNDROME) 4 - NOT IN THE LABOUR FORCE BECAUSE NONE OF THE ABOVE OCCURRED: DID NOT WORK, NO ACTIVE JOB SEARCH, AND DID NOT WANT A JOB. REFER TO 7.5.2 OF THE USER DOCUMENTATION FOR MORE INFORMATION.

vx105 CLFS9019 1 177 - 177

CLFS9019 COMPOSITE LABOUR FORCE STATUS ALL-JOBS WEEK 1990

WEEK X OF 53 WEEKS IN 1990 SHOWING HIERARCHICAL LABOUR FORCE STATUS FOR ALL JOBS IN 1990.

1	EMPLOYED 12125025	40881
2	UNEMPLOYED (WITH JOB SEARCH) 808513	3121
3	UNEMPLOYED (NO JOB SEARCH) 102031	503
4	DID NOT WANT WORK 5364578	18511

THIS QUESTION SHOWS THE COMPOSITE LABOUR FORCE STATUS FOR ALL JOBS IN 1990. THIS STATUS FOR EACH WEEK IS HIERARCHICAL THEREFORE ANY EMPLOYMENT IN THIS WEEK FOR ANY JOB WOULD BE CODED FIRST. 1 - THIS RESPONDENT WORKED AT ANY JOB OR BUSINESS ONE HOUR THAT WEEK. 2 - IF A PERSON DID NOT WORK BUT LOOKED FOR WORK AND WAS AVAILABLE FOR WORK AT ANY TIME THAT WEEK. 3 - IF NOT IN EITHER CATEGORY 1 OR 2 BUT THEY WANTED TO WORK A JOB OR BUSINESS THAT WEEK. (WANTED WORK BUT DID NOT LOOK FOR WORK IS COMMONLY REFERRED TO AS DISCOURAGED WORKER SYNDROME) 4 - NOT IN THE LABOUR FORCE BECAUSE NONE OF THE ABOVE OCCURRED: DID NOT WORK, NO ACTIVE JOB SEARCH, AND DID NOT WANT A JOB. REFER TO 7.5.2 OF THE USER DOCUMENTATION FOR MORE INFORMATION.

vx106 CLFS9020 1 178 - 178

CLFS9020 COMPOSITE LABOUR FORCE STATUS ALL-JOBS WEEK 1990

WEEK X OF 53 WEEKS IN 1990 SHOWING HIERARCHICAL LABOUR FORCE STATUS FOR ALL JOBS IN 1990.

1 EMPLOYED 12229656	41281
2 UNEMPLOYED (WITH JOB SEARCH) 784300	3003
3 UNEMPLOYED (NO JOB SEARCH)	481 96672
4 DID NOT WANT WORK 5289520	18251

THIS QUESTION SHOWS THE COMPOSITE LABOUR FORCE STATUS FOR ALL JOBS IN 1990. THIS STATUS FOR EACH WEEK IS HIERARCHICAL THEREFORE ANY EMPLOYMENT IN THIS WEEK FOR ANY JOB WOULD BE CODED FIRST. 1 - THIS RESPONDENT WORKED AT ANY JOB OR BUSINESS ONE HOUR THAT WEEK. 2 - IF A PERSON DID NOT WORK BUT LOOKED FOR WORK AND WAS AVAILABLE FOR WORK AT ANY TIME THAT WEEK. 3 - IF NOT IN EITHER CATEGORY 1 OR 2 BUT THEY WANTED TO WORK A JOB OR BUSINESS THAT WEEK. (WANTED WORK BUT DID NOT LOOK FOR WORK IS COMMONLY REFERRED TO AS DISCOURAGED WORKER SYNDROME) 4 - NOT IN THE LABOUR FORCE BECAUSE NONE OF THE ABOVE OCCURRED: DID NOT WORK, NO ACTIVE JOB SEARCH, AND DID NOT WANT A JOB. REFER TO 7.5.2 OF THE USER DOCUMENTATION FOR MORE INFORMATION.

WEEK X OF 53 WEEKS IN 1990 SHOWING HIERARCHIC STATUS FOR ALL JOBS IN 1990.	AL LABOUR FORCE
1 EMPLOYED 12208230	41247
2 UNEMPLOYED (WITH JOB SEARCH) 804269	3050
3 UNEMPLOYED (NO JOB SEARCH)	466 95004
4 DID NOT WANT WORK 5292645	18253
THIS QUESTION SHOWS THE COMPOSITE LABOUR FORCE STATUS FOR STATUS FOR EACH WEEK IS HIERARCHICAL THEREFORE ANY EMPLOYI JOB WOULD BE CODED FIRST. 1 - THIS RESPONDENT WORKED AT ANY THAT WEEK. 2 - IF A PERSON DID NOT WORK BUT LOOKED FOR WORK A AT ANY TIME THAT WEEK. 3 - IF NOT IN EITHER CATEGORY 1 OR 2 BUT OR BUSINESS THAT WEEK. (WANTED WORK BUT DID NOT LOOK FOR W TO AS DISCOURAGED WORKER SYNDROME) 4 - NOT IN THE LABOUR FO ABOVE OCCURRED: DID NOT WORK, NO ACTIVE JOB SEARCH, AND DID 7.5.2 OF THE USER DOCUMENTATION FOR MORE INFORMATION.	MENT IN THIS WEEK FOR ANY JOB OR BUSINESS ONE HOUR AND WAS AVAILABLE FOR WORK THEY WANTED TO WORK A JOB ORK IS COMMONLY REFERRED ORCE BECAUSE NONE OF THE
vx108 CLFS9022 1 180 - 180 CLFS9022 COMPOSITE LABOUR FORCE STATUS ALL-JOBS WEEK 1990	
WEEK X OF 53 WEEKS IN 1990 SHOWING HIERARCHIC STATUS FOR ALL JOBS IN 1990.	AL LABOUR FORCE
1 EMPLOYED 12377385	41914
2 UNEMPLOYED (WITH JOB SEARCH) 741084	2795
3 UNEMPLOYED (NO JOB SEARCH)	441 92477
4 DID NOT WANT WORK 5189202	17866
THIS QUESTION SHOWS THE COMPOSITE LABOUR FORCE STATUS FOR STATUS FOR EACH WEEK IS HIERARCHICAL THEREFORE ANY EMPLOYI JOB WOULD BE CODED FIRST. 1 - THIS RESPONDENT WORKED AT ANY THAT WEEK. 2 - IF A PERSON DID NOT WORK BUT LOOKED FOR WORK A AT ANY TIME THAT WEEK. 3 - IF NOT IN EITHER CATEGORY 1 OR 2 BUT OR BUSINESS THAT WEEK. (WANTED WORK BUT DID NOT LOOK FOR WO TO AS DISCOURAGED WORKER SYNDROME) 4 - NOT IN THE LABOUR FO ABOVE OCCURRED: DID NOT WORK, NO ACTIVE JOB SEARCH, AND DID 7.5.2 OF THE USER DOCUMENTATION FOR MORE INFORMATION.	MENT IN THIS WEEK FOR ANY JOB OR BUSINESS ONE HOUR AND WAS AVAILABLE FOR WORK THEY WANTED TO WORK A JOB ORK IS COMMONLY REFERRED ORCE BECAUSE NONE OF THE
STATUS FOR EACH WEEK IS HIERARCHICAL THEREFORE ANY EMPLOYI JOB WOULD BE CODED FIRST. 1 - THIS RESPONDENT WORKED AT ANY THAT WEEK. 2 - IF A PERSON DID NOT WORK BUT LOOKED FOR WORK AT ANY TIME THAT WEEK. 3 - IF NOT IN EITHER CATEGORY 1 OR 2 BUT OR BUSINESS THAT WEEK. (WANTED WORK BUT DID NOT LOOK FOR W TO AS DISCOURAGED WORKER SYNDROME) 4 - NOT IN THE LABOUR FO ABOVE OCCURRED: DID NOT WORK, NO ACTIVE JOB SEARCH, AND DID	MENT IN THIS WEEK FOR ANY JOB OR BUSINESS ONE HOUR AND WAS AVAILABLE FOR WORK THEY WANTED TO WORK A JOB ORK IS COMMONLY REFERRED ORCE BECAUSE NONE OF THE
STATUS FOR EACH WEEK IS HIERARCHICAL THEREFORE ANY EMPLOYI JOB WOULD BE CODED FIRST. 1 - THIS RESPONDENT WORKED AT ANY THAT WEEK. 2 - IF A PERSON DID NOT WORK BUT LOOKED FOR WORK A AT ANY TIME THAT WEEK. 3 - IF NOT IN EITHER CATEGORY 1 OR 2 BUT OR BUSINESS THAT WEEK. (WANTED WORK BUT DID NOT LOOK FOR W TO AS DISCOURAGED WORKER SYNDROME) 4 - NOT IN THE LABOUR FO ABOVE OCCURRED: DID NOT WORK, NO ACTIVE JOB SEARCH, AND DID 7.5.2 OF THE USER DOCUMENTATION FOR MORE INFORMATION.	MENT IN THIS WEEK FOR ANY JOB OR BUSINESS ONE HOUR AND WAS AVAILABLE FOR WORK THEY WANTED TO WORK A JOB ORK IS COMMONLY REFERRED ORCE BECAUSE NONE OF THE NOT WANT A JOB. REFER TO
STATUS FOR EACH WEEK IS HIERARCHICAL THEREFORE ANY EMPLOYI JOB WOULD BE CODED FIRST. 1 - THIS RESPONDENT WORKED AT ANY THAT WEEK. 2 - IF A PERSON DID NOT WORK BUT LOOKED FOR WORK A AT ANY TIME THAT WEEK. 3 - IF NOT IN EITHER CATEGORY 1 OR 2 BUT OR BUSINESS THAT WEEK. (WANTED WORK BUT DID NOT LOOK FOR W TO AS DISCOURAGED WORKER SYNDROME) 4 - NOT IN THE LABOUR FO ABOVE OCCURRED: DID NOT WORK, NO ACTIVE JOB SEARCH, AND DID 7.5.2 OF THE USER DOCUMENTATION FOR MORE INFORMATION. VX109 CLFS9023 1 181 - 181 CLFS9023 COMPOSITE LABOUR FORCE STATUS ALL-JOBS WEEK 1990 WEEK X OF 53 WEEKS IN 1990 SHOWING HIERARCHIC	MENT IN THIS WEEK FOR ANY JOB OR BUSINESS ONE HOUR AND WAS AVAILABLE FOR WORK THEY WANTED TO WORK A JOB ORK IS COMMONLY REFERRED ORCE BECAUSE NONE OF THE NOT WANT A JOB. REFER TO
STATUS FOR EACH WEEK IS HIERARCHICAL THEREFORE ANY EMPLOYI JOB WOULD BE CODED FIRST. 1 - THIS RESPONDENT WORKED AT ANY THAT WEEK. 2 - IF A PERSON DID NOT WORK BUT LOOKED FOR WORK A AT ANY TIME THAT WEEK. 3 - IF NOT IN EITHER CATEGORY 1 OR 2 BUT OR BUSINESS THAT WEEK. (WANTED WORK BUT DID NOT LOOK FOR WO TO AS DISCOURAGED WORKER SYNDROME) 4 - NOT IN THE LABOUR FO ABOVE OCCURRED: DID NOT WORK, NO ACTIVE JOB SEARCH, AND DID 7.5.2 OF THE USER DOCUMENTATION FOR MORE INFORMATION. VX109 CLFS9023 1 181 - 181 CLFS9023 COMPOSITE LABOUR FORCE STATUS ALL-JOBS WEEK 1990 WEEK X OF 53 WEEKS IN 1990 SHOWING HIERARCHIC STATUS FOR ALL JOBS IN 1990. 1 EMPLOYED	MENT IN THIS WEEK FOR ANY JOB OR BUSINESS ONE HOUR AND WAS AVAILABLE FOR WORK THEY WANTED TO WORK A JOB ORK IS COMMONLY REFERRED DRCE BECAUSE NONE OF THE NOT WANT A JOB. REFER TO

103807 4 DID NOT WANT WORK

5173455

17808

THIS QUESTION SHOWS THE COMPOSITE LABOUR FORCE STATUS FOR ALL JOBS IN 1990. THIS STATUS FOR EACH WEEK IS HIERARCHICAL THEREFORE ANY EMPLOYMENT IN THIS WEEK FOR ANY JOB WOULD BE CODED FIRST. 1 - THIS RESPONDENT WORKED AT ANY JOB OR BUSINESS ONE HOUR THAT WEEK. 2 - IF A PERSON DID NOT WORK BUT LOOKED FOR WORK AND WAS AVAILABLE FOR WORK AT ANY TIME THAT WEEK. 3 - IF NOT IN EITHER CATEGORY 1 OR 2 BUT THEY WANTED TO WORK A JOB OR BUSINESS THAT WEEK. (WANTED WORK BUT DID NOT LOOK FOR WORK IS COMMONLY REFERRED TO AS DISCOURAGED WORKER SYNDROME) 4 - NOT IN THE LABOUR FORCE BECAUSE NONE OF THE ABOVE OCCURRED: DID NOT WORK, NO ACTIVE JOB SEARCH, AND DID NOT WANT A JOB. REFER TO 7.5.2 OF THE USER DOCUMENTATION FOR MORE INFORMATION.

vx110 CLFS9024 **1** 182 - 182

CLFS9024 COMPOSITE LABOUR FORCE STATUS ALL-JOBS WEEK 1990

WEEK X OF 53 WEEKS IN 1990 SHOWING HIERARCHICAL LABOUR FORCE STATUS FOR ALL JOBS IN 1990.

1	EMPLOYED 12363444	41954
2	UNEMPLOYED (WITH JOB SEARCH) 807317	2999
3	UNEMPLOYED (NO JOB SEARCH) 102544	468
4	DID NOT WANT WORK 5126843	17595

THIS QUESTION SHOWS THE COMPOSITE LABOUR FORCE STATUS FOR ALL JOBS IN 1990. THIS STATUS FOR EACH WEEK IS HIERARCHICAL THEREFORE ANY EMPLOYMENT IN THIS WEEK FOR ANY JOB WOULD BE CODED FIRST. 1 - THIS RESPONDENT WORKED AT ANY JOB OR BUSINESS ONE HOUR THAT WEEK. 2 - IF A PERSON DID NOT WORK BUT LOOKED FOR WORK AND WAS AVAILABLE FOR WORK AT ANY TIME THAT WEEK. 3 - IF NOT IN EITHER CATEGORY 1 OR 2 BUT THEY WANTED TO WORK A JOB OR BUSINESS THAT WEEK. (WANTED WORK BUT DID NOT LOOK FOR WORK IS COMMONLY REFERRED TO AS DISCOURAGED WORKER SYNDROME) 4 - NOT IN THE LABOUR FORCE BECAUSE NONE OF THE ABOVE OCCURRED: DID NOT WORK, NO ACTIVE JOB SEARCH, AND DID NOT WANT A JOB. REFER TO 7.5.2 OF THE USER DOCUMENTATION FOR MORE INFORMATION.

vx111 CLFS9025 1 183 - 183

CLFS9025 COMPOSITE LABOUR FORCE STATUS ALL-JOBS WEEK 1990

WEEK X OF 53 WEEKS IN 1990 SHOWING HIERARCHICAL LABOUR FORCE STATUS FOR ALL JOBS IN 1990.

1	EMPLOYED 12327757	41864
2	UNEMPLOYED (WITH JOB SEARCH) 824349	3054
3	UNEMPLOYED (NO JOB SEARCH) 104029	468
4	DID NOT WANT WORK 5144013	17630

THIS QUESTION SHOWS THE COMPOSITE LABOUR FORCE STATUS FOR ALL JOBS IN 1990. THIS STATUS FOR EACH WEEK IS HIERARCHICAL THEREFORE ANY EMPLOYMENT IN THIS WEEK FOR ANY JOB WOULD BE CODED FIRST. 1 - THIS RESPONDENT WORKED AT ANY JOB OR BUSINESS ONE HOUR THAT WEEK. 2 - IF A PERSON DID NOT WORK BUT LOOKED FOR WORK AND WAS AVAILABLE FOR WORK AT ANY TIME THAT WEEK. 3 - IF NOT IN EITHER CATEGORY 1 OR 2 BUT THEY WANTED TO WORK A JOB OR BUSINESS THAT WEEK. (WANTED WORK BUT DID NOT LOOK FOR WORK IS COMMONLY REFERRED TO AS DISCOURAGED WORKER SYNDROME) 4 - NOT IN THE LABOUR FORCE BECAUSE NONE OF THE

ABOVE OCCURRED: DID NOT WORK, NO ACTIVE JOB SEARCH, AND DID NOT WANT A JOB. REFER TO 7.5.2 OF THE USER DOCUMENTATION FOR MORE INFORMATION.

vx112 CLFS9026 1 184 - 184 CLFS9026 COMPOSITE LABOUR FORCE STATUS ALL-JOBS WEEK 1990	
WEEK X OF 53 WEEKS IN 1990 SHOWING HIERARCHIC/ STATUS FOR ALL JOBS IN 1990.	AL LABOUR FORCE
1 EMPLOYED 12389606	42165
2 UNEMPLOYED (WITH JOB SEARCH) 814768	2986
3 UNEMPLOYED (NO JOB SEARCH) 102239	459
4 DID NOT WANT WORK 5093535	17406
THIS QUESTION SHOWS THE COMPOSITE LABOUR FORCE STATUS FOR STATUS FOR EACH WEEK IS HIERARCHICAL THEREFORE ANY EMPLOYM JOB WOULD BE CODED FIRST. 1 - THIS RESPONDENT WORKED AT ANY THAT WEEK. 2 - IF A PERSON DID NOT WORK BUT LOOKED FOR WORK A AT ANY TIME THAT WEEK. 3 - IF NOT IN EITHER CATEGORY 1 OR 2 BUT T OR BUSINESS THAT WEEK. (WANTED WORK BUT DID NOT LOOK FOR WO TO AS DISCOURAGED WORKER SYNDROME) 4 - NOT IN THE LABOUR FO ABOVE OCCURRED: DID NOT WORK, NO ACTIVE JOB SEARCH, AND DID IN 7.5.2 OF THE USER DOCUMENTATION FOR MORE INFORMATION.	IENT IN THIS WEEK FOR ANY IOB OR BUSINESS ONE HOUR ND WAS AVAILABLE FOR WORK HEY WANTED TO WORK A JOB ORK IS COMMONLY REFERRED RCE BECAUSE NONE OF THE
vx113 CLFS9027 1 185 - 185 CLFS9027 COMPOSITE LABOUR FORCE STATUS ALL-JOBS WEEK 1990	
WEEK X OF 53 WEEKS IN 1990 SHOWING HIERARCHICA STATUS FOR ALL JOBS IN 1990.	AL LABOUR FORCE
1 EMPLOYED 12385150	42235
2 UNEMPLOYED (WITH JOB SEARCH) 840039	3122
3 UNEMPLOYED (NO JOB SEARCH) 107457	502
4 DID NOT WANT WORK 5067502	17157
THIS QUESTION SHOWS THE COMPOSITE LABOUR FORCE STATUS FOR STATUS FOR EACH WEEK IS HIERARCHICAL THEREFORE ANY EMPLOYM JOB WOULD BE CODED FIRST. 1 - THIS RESPONDENT WORKED AT ANY THAT WEEK. 2 - IF A PERSON DID NOT WORK BUT LOOKED FOR WORK A AT ANY TIME THAT WEEK. 3 - IF NOT IN EITHER CATEGORY 1 OR 2 BUT T OR BUSINESS THAT WEEK. (WANTED WORK BUT DID NOT LOOK FOR WO TO AS DISCOURAGED WORKER SYNDROME) 4 - NOT IN THE LABOUR FO ABOVE OCCURRED: DID NOT WORK, NO ACTIVE JOB SEARCH, AND DID IN 7.5.2 OF THE USER DOCUMENTATION FOR MORE INFORMATION.	IENT IN THIS WEEK FOR ANY IOB OR BUSINESS ONE HOUR ND WAS AVAILABLE FOR WORK HEY WANTED TO WORK A JOB ORK IS COMMONLY REFERRED RCE BECAUSE NONE OF THE
vx114 CLFS9028 <i>1</i> 186 - 186 CLFS9028 COMPOSITE LABOUR FORCE STATUS ALL-JOBS WEEK 1990	
WEEK X OF 53 WEEKS IN 1990 SHOWING HIERARCHIC/ STATUS FOR ALL JOBS IN 1990.	AL LABOUR FORCE
1 EMPLOYED	42181

12352000	
2 UNEMPLOYED (WITH JOB SEARCH) 850322	3161
3 UNEMPLOYED (NO JOB SEARCH)	504
107620 4 DID NOT WANT WORK 5090207	17170
THIS QUESTION SHOWS THE COMPOSITE LABOUR FORCE STAT STATUS FOR EACH WEEK IS HIERARCHICAL THEREFORE ANY E JOB WOULD BE CODED FIRST. 1 - THIS RESPONDENT WORKED THAT WEEK. 2 - IF A PERSON DID NOT WORK BUT LOOKED FOR AT ANY TIME THAT WEEK. 3 - IF NOT IN EITHER CATEGORY 1 OF OR BUSINESS THAT WEEK. (WANTED WORK BUT DID NOT LOOK TO AS DISCOURAGED WORKER SYNDROME) 4 - NOT IN THE LAB ABOVE OCCURRED: DID NOT WORK, NO ACTIVE JOB SEARCH, <i>A</i> 7.5.2 OF THE USER DOCUMENTATION FOR MORE INFORMATION	MPLOYMENT IN THIS WEEK FOR ANY AT ANY JOB OR BUSINESS ONE HOUR WORK AND WAS AVAILABLE FOR WORK 2 BUT THEY WANTED TO WORK A JOB FOR WORK IS COMMONLY REFERRED BOUR FORCE BECAUSE NONE OF THE AND DID NOT WANT A JOB. REFER TO
x115 CLFS9029 1 187 - 187 CLFS9029 COMPOSITE LABOUR FORCE STATUS ALL-JOBS WEE	EK 1990
WEEK X OF 53 WEEKS IN 1990 SHOWING HIERAI STATUS FOR ALL JOBS IN 1990.	RCHICAL LABOUR FORCE
1 EMPLOYED 12390341	42331
2 UNEMPLOYED (WITH JOB SEARCH) 837841	3108
3 UNEMPLOYED (NO JOB SEARCH) 108066	501
4 DID NOT WANT WORK 5063901	17076
THIS QUESTION SHOWS THE COMPOSITE LABOUR FORCE STAT STATUS FOR EACH WEEK IS HIERARCHICAL THEREFORE ANY E JOB WOULD BE CODED FIRST. 1 - THIS RESPONDENT WORKED	MPLOYMENT IN THIS WEEK FOR ANY AT ANY JOB OR BUSINESS ONE HOUR WORK AND WAS AVAILABLE FOR WORK
THAT WEEK. 2 - IF A PERSON DID NOT WORK BUT LOOKED FOR AT ANY TIME THAT WEEK. 3 - IF NOT IN EITHER CATEGORY 1 OF OR BUSINESS THAT WEEK. (WANTED WORK BUT DID NOT LOOK TO AS DISCOURAGED WORKER SYNDROME) 4 - NOT IN THE LAB ABOVE OCCURRED: DID NOT WORK, NO ACTIVE JOB SEARCH, A 7.5.2 OF THE USER DOCUMENTATION FOR MORE INFORMATION	K FOR WORK IS COMMONLY REFERRED BOUR FORCE BECAUSE NONE OF THE AND DID NOT WANT A JOB. REFER TO
AT ANY TIME THAT WEEK. 3 - IF NOT IN EITHER CATEGORY 1 OF OR BUSINESS THAT WEEK. (WANTED WORK BUT DID NOT LOOK TO AS DISCOURAGED WORKER SYNDROME) 4 - NOT IN THE LAB ABOVE OCCURRED: DID NOT WORK, NO ACTIVE JOB SEARCH, A 7.5.2 OF THE USER DOCUMENTATION FOR MORE INFORMATION TABLE THE USER DOCUMENTATION FOR MORE INFORMATION (1) 188 - 188	K FOR WORK IS COMMONLY REFERRED BOUR FORCE BECAUSE NONE OF THE AND DID NOT WANT A JOB. REFER TO I.
AT ANY TIME THAT WEEK. 3 - IF NOT IN EITHER CATEGORY 1 OF OR BUSINESS THAT WEEK. (WANTED WORK BUT DID NOT LOOK TO AS DISCOURAGED WORKER SYNDROME) 4 - NOT IN THE LAB ABOVE OCCURRED: DID NOT WORK, NO ACTIVE JOB SEARCH, A 7.5.2 OF THE USER DOCUMENTATION FOR MORE INFORMATION x116 CLFS9030 1 188 - 188 CLFS9030 COMPOSITE LABOUR FORCE STATUS ALL-JOBS WEE WEEK X OF 53 WEEKS IN 1990 SHOWING HIERAI	K FOR WORK IS COMMONLY REFERRED BOUR FORCE BECAUSE NONE OF THE AND DID NOT WANT A JOB. REFER TO I.
AT ANY TIME THAT WEEK. 3 - IF NOT IN EITHER CATEGORY 1 OF DR BUSINESS THAT WEEK. (WANTED WORK BUT DID NOT LOOK TO AS DISCOURAGED WORKER SYNDROME) 4 - NOT IN THE LAB ABOVE OCCURRED: DID NOT WORK, NO ACTIVE JOB SEARCH, A 7.5.2 OF THE USER DOCUMENTATION FOR MORE INFORMATION x116 CLFS9030 1 188 - 188 CLFS9030 COMPOSITE LABOUR FORCE STATUS ALL-JOBS WEE WEEK X OF 53 WEEKS IN 1990 SHOWING HIERAN STATUS FOR ALL JOBS IN 1990. 1 EMPLOYED	K FOR WORK IS COMMONLY REFERRED BOUR FORCE BECAUSE NONE OF THE AND DID NOT WANT A JOB. REFER TO I.
AT ANY TIME THAT WEEK. 3 - IF NOT IN EITHER CATEGORY 1 OF OR BUSINESS THAT WEEK. (WANTED WORK BUT DID NOT LOOK TO AS DISCOURAGED WORKER SYNDROME) 4 - NOT IN THE LAB ABOVE OCCURRED: DID NOT WORK, NO ACTIVE JOB SEARCH, A 7.5.2 OF THE USER DOCUMENTATION FOR MORE INFORMATION x116 CLFS9030 1 188 - 188 CLFS9030 COMPOSITE LABOUR FORCE STATUS ALL-JOBS WEE WEEK X OF 53 WEEKS IN 1990 SHOWING HIERAL STATUS FOR ALL JOBS IN 1990. 1 EMPLOYED 12350385 2 UNEMPLOYED (WITH JOB SEARCH)	C FOR WORK IS COMMONLY REFERRED BOUR FORCE BECAUSE NONE OF THE AND DID NOT WANT A JOB. REFER TO I. EK 1990 RCHICAL LABOUR FORCE
AT ANY TIME THAT WEEK. 3 - IF NOT IN EITHER CATEGORY 1 OF OR BUSINESS THAT WEEK. (WANTED WORK BUT DID NOT LOOK TO AS DISCOURAGED WORKER SYNDROME) 4 - NOT IN THE LAB ABOVE OCCURRED: DID NOT WORK, NO ACTIVE JOB SEARCH, A 7.5.2 OF THE USER DOCUMENTATION FOR MORE INFORMATION TALL CLFS9030 1 188 - 188 CLFS9030 COMPOSITE LABOUR FORCE STATUS ALL-JOBS WEE WEEK X OF 53 WEEKS IN 1990 SHOWING HIERAL STATUS FOR ALL JOBS IN 1990. 1 EMPLOYED 12350385	C FOR WORK IS COMMONLY REFERRED BOUR FORCE BECAUSE NONE OF THE AND DID NOT WANT A JOB. REFER TO I. EK 1990 RCHICAL LABOUR FORCE 42162

THIS QUESTION SHOWS THE COMPOSITE LABOUR FORCE STATUS FOR ALL JOBS IN 1990. THIS STATUS FOR EACH WEEK IS HIERARCHICAL THEREFORE ANY EMPLOYMENT IN THIS WEEK FOR ANY

JOB WOULD BE CODED FIRST. 1 - THIS RESPONDENT WORKED AT ANY JOB OR BUSINESS ONE HOUR THAT WEEK. 2 - IF A PERSON DID NOT WORK BUT LOOKED FOR WORK AND WAS AVAILABLE FOR WORK. AT ANY TIME THAT WEEK. 3 - IF NOT IN EITHER CATEGORY 1 OR 2 BUT THEY WANTED TO WORK A JOB OR BUSINESS THAT WEEK. (WANTED WORK BUT DID NOT LOOK FOR WORK IS COMMONLY REFERRED TO AS DISCOURAGED WORKER SYNDROME) 4 - NOT IN THE LABOUR FORCE BECAUSE NONE OF THE ABOVE OCCURRED: DID NOT WORK, NO ACTIVE JOB SEARCH, AND DID NOT WANT A JOB. REFER TO 7.5.2 OF THE USER DOCUMENTATION FOR MORE INFORMATION. vx117 CLFS9031 1 189 - 189 CLFS9031 COMPOSITE LABOUR FORCE STATUS ALL-JOBS WEEK 1990 WEEK X OF 53 WEEKS IN 1990 SHOWING HIERARCHICAL LABOUR FORCE STATUS FOR ALL JOBS IN 1990. 1 EMPLOYED 42450 12422956 2 UNEMPLOYED (WITH JOB SEARCH) 3133 853839

 3
 UNEMPLOYED (NO JOB SEARCH)
 505

 107665
 107

 4
 DID NOT WANT WORK
 16928

 5015688
 16928

THIS QUESTION SHOWS THE COMPOSITE LABOUR FORCE STATUS FOR ALL JOBS IN 1990. THIS STATUS FOR EACH WEEK IS HIERARCHICAL THEREFORE ANY EMPLOYMENT IN THIS WEEK FOR ANY JOB WOULD BE CODED FIRST. 1 - THIS RESPONDENT WORKED AT ANY JOB OR BUSINESS ONE HOUR THAT WEEK. 2 - IF A PERSON DID NOT WORK BUT LOOKED FOR WORK AND WAS AVAILABLE FOR WORK AT ANY TIME THAT WEEK. 3 - IF NOT IN EITHER CATEGORY 1 OR 2 BUT THEY WANTED TO WORK A JOB OR BUSINESS THAT WEEK. (WANTED WORK BUT DID NOT LOOK FOR WORK IS COMMONLY REFERRED TO AS DISCOURAGED WORKER SYNDROME) 4 - NOT IN THE LABOUR FORCE BECAUSE NONE OF THE ABOVE OCCURRED: DID NOT WORK, NO ACTIVE JOB SEARCH, AND DID NOT WANT A JOB. REFER TO 7.5.2 OF THE USER DOCUMENTATION FOR MORE INFORMATION.

vx118 CLFS9032 1 190 - 190

5076889

CLFS9032 COMPOSITE LABOUR FORCE STATUS ALL-JOBS WEEK 1990

WEEK X OF 53 WEEKS IN 1990 SHOWING HIERARCHICAL LABOUR FORCE STATUS FOR ALL JOBS IN 1990.		
1 EMPLOYED 12326149	42117	
2 UNEMPLOYED (WITH JOB SEARCH) 884706	3231	
3 UNEMPLOYED (NO JOB SEARCH) 112404	515	
4 DID NOT WANT WORK	17153	

THIS QUESTION SHOWS THE COMPOSITE LABOUR FORCE STATUS FOR ALL JOBS IN 1990. THIS STATUS FOR EACH WEEK IS HIERARCHICAL THEREFORE ANY EMPLOYMENT IN THIS WEEK FOR ANY JOB WOULD BE CODED FIRST. 1 - THIS RESPONDENT WORKED AT ANY JOB OR BUSINESS ONE HOUR THAT WEEK. 2 - IF A PERSON DID NOT WORK BUT LOOKED FOR WORK AND WAS AVAILABLE FOR WORK AT ANY TIME THAT WEEK. 3 - IF NOT IN EITHER CATEGORY 1 OR 2 BUT THEY WANTED TO WORK A JOB OR BUSINESS THAT WEEK. (WANTED WORK BUT DID NOT LOOK FOR WORK IS COMMONLY REFERRED TO AS DISCOURAGED WORKER SYNDROME) 4 - NOT IN THE LABOUR FORCE BECAUSE NONE OF THE ABOVE OCCURRED: DID NOT WORK, NO ACTIVE JOB SEARCH, AND DID NOT WANT A JOB. REFER TO 7.5.2 OF THE USER DOCUMENTATION FOR MORE INFORMATION.

vx119 CLFS9033 1 191 - 191 CLFS9033 COMPOSITE LABOUR FORCE STATUS ALL-JOBS WEEK 1990

WEEK X OF 53 WEEKS IN 1990 SHOWING HIERARCHICAL LABOUR FORCE STATUS FOR ALL JOBS IN 1990.

1	EMPLOYED 12355680	42205
2	UNEMPLOYED (WITH JOB SEARCH) 865072	3166
3	UNEMPLOYED (NO JOB SEARCH) 111551	511
4	DID NOT WANT WORK 5067845	17134

THIS QUESTION SHOWS THE COMPOSITE LABOUR FORCE STATUS FOR ALL JOBS IN 1990. THIS STATUS FOR EACH WEEK IS HIERARCHICAL THEREFORE ANY EMPLOYMENT IN THIS WEEK FOR ANY JOB WOULD BE CODED FIRST. 1 - THIS RESPONDENT WORKED AT ANY JOB OR BUSINESS ONE HOUR THAT WEEK. 2 - IF A PERSON DID NOT WORK BUT LOOKED FOR WORK AND WAS AVAILABLE FOR WORK AT ANY TIME THAT WEEK. 3 - IF NOT IN EITHER CATEGORY 1 OR 2 BUT THEY WANTED TO WORK A JOB OR BUSINESS THAT WEEK. (WANTED WORK BUT DID NOT LOOK FOR WORK IS COMMONLY REFERRED TO AS DISCOURAGED WORKER SYNDROME) 4 - NOT IN THE LABOUR FORCE BECAUSE NONE OF THE ABOVE OCCURRED: DID NOT WORK, NO ACTIVE JOB SEARCH, AND DID NOT WANT A JOB. REFER TO 7.5.2 OF THE USER DOCUMENTATION FOR MORE INFORMATION.

vx120 CLFS9034 1 192 - 192

CLFS9034 COMPOSITE LABOUR FORCE STATUS ALL-JOBS WEEK 1990

WEEK X OF 53 WEEKS IN 1990 SHOWING HIERARCHICAL LABOUR FORCE STATUS FOR ALL JOBS IN 1990.

1 EMPLOYED 12261843	41816
2 UNEMPLOYED (WITH JOB SEARCH) 892397	3234
3 UNEMPLOYED (NO JOB SEARCH) 112089	511
4 DID NOT WANT WORK 5133818	17455

THIS QUESTION SHOWS THE COMPOSITE LABOUR FORCE STATUS FOR ALL JOBS IN 1990. THIS STATUS FOR EACH WEEK IS HIERARCHICAL THEREFORE ANY EMPLOYMENT IN THIS WEEK FOR ANY JOB WOULD BE CODED FIRST. 1 - THIS RESPONDENT WORKED AT ANY JOB OR BUSINESS ONE HOUR THAT WEEK. 2 - IF A PERSON DID NOT WORK BUT LOOKED FOR WORK AND WAS AVAILABLE FOR WORK AT ANY TIME THAT WEEK. 3 - IF NOT IN EITHER CATEGORY 1 OR 2 BUT THEY WANTED TO WORK A JOB OR BUSINESS THAT WEEK. (WANTED WORK BUT DID NOT LOOK FOR WORK IS COMMONLY REFERRED TO AS DISCOURAGED WORKER SYNDROME) 4 - NOT IN THE LABOUR FORCE BECAUSE NONE OF THE ABOVE OCCURRED: DID NOT WORK, NO ACTIVE JOB SEARCH, AND DID NOT WANT A JOB. REFER TO 7.5.2 OF THE USER DOCUMENTATION FOR MORE INFORMATION.

vx121 CLFS9035 **1** 193 - 193

CLFS9035 COMPOSITE LABOUR FORCE STATUS ALL-JOBS WEEK 1990

WEEK X OF 53 WEEKS IN 1990 SHOWING HIERARCHICAL LABOUR FORCE STATUS FOR ALL JOBS IN 1990.

1 EMPLOYED 12370578	42197
2 UNEMPLOYED (WITH JOB SEARCH) 831113	3005
3 UNEMPLOYED (NO JOB SEARCH) 109850	503

Λ

4 DID NOT WANT WORK 5088607

17311

THIS QUESTION SHOWS THE COMPOSITE LABOUR FORCE STATUS FOR ALL JOBS IN 1990. THIS STATUS FOR EACH WEEK IS HIERARCHICAL THEREFORE ANY EMPLOYMENT IN THIS WEEK FOR ANY JOB WOULD BE CODED FIRST. 1 - THIS RESPONDENT WORKED AT ANY JOB OR BUSINESS ONE HOUR THAT WEEK. 2 - IF A PERSON DID NOT WORK BUT LOOKED FOR WORK AND WAS AVAILABLE FOR WORK AT ANY TIME THAT WEEK. 3 - IF NOT IN EITHER CATEGORY 1 OR 2 BUT THEY WANTED TO WORK A JOB OR BUSINESS THAT WEEK. (WANTED WORK BUT DID NOT LOOK FOR WORK IS COMMONLY REFERRED TO AS DISCOURAGED WORKER SYNDROME) 4 - NOT IN THE LABOUR FORCE BECAUSE NONE OF THE ABOVE OCCURRED: DID NOT WORK, NO ACTIVE JOB SEARCH, AND DID NOT WANT A JOB. REFER TO 7.5.2 OF THE USER DOCUMENTATION FOR MORE INFORMATION.

vx122 CLFS9036 1 194 - 194

CLFS9036 COMPOSITE LABOUR FORCE STATUS ALL-JOBS WEEK 1990

WEEK X OF 53 WEEKS IN 1990 SHOWING HIERARCHICAL LABOUR FORCE STATUS FOR ALL JOBS IN 1990.

1	EMPLOYED 12025675	40938
2	UNEMPLOYED (WITH JOB SEARCH) 907369	3213
3	UNEMPLOYED (NO JOB SEARCH) 115545	492
4	DID NOT WANT WORK 5351560	18373

THIS QUESTION SHOWS THE COMPOSITE LABOUR FORCE STATUS FOR ALL JOBS IN 1990. THIS STATUS FOR EACH WEEK IS HIERARCHICAL THEREFORE ANY EMPLOYMENT IN THIS WEEK FOR ANY JOB WOULD BE CODED FIRST. 1 - THIS RESPONDENT WORKED AT ANY JOB OR BUSINESS ONE HOUR THAT WEEK. 2 - IF A PERSON DID NOT WORK BUT LOOKED FOR WORK AND WAS AVAILABLE FOR WORK AT ANY TIME THAT WEEK. 3 - IF NOT IN EITHER CATEGORY 1 OR 2 BUT THEY WANTED TO WORK A JOB OR BUSINESS THAT WEEK. (WANTED WORK BUT DID NOT LOOK FOR WORK IS COMMONLY REFERRED TO AS DISCOURAGED WORKER SYNDROME) 4 - NOT IN THE LABOUR FORCE BECAUSE NONE OF THE ABOVE OCCURRED: DID NOT WORK, NO ACTIVE JOB SEARCH, AND DID NOT WANT A JOB. REFER TO 7.5.2 OF THE USER DOCUMENTATION FOR MORE INFORMATION.

vx123 CLFS9037 1 195 - 195

CLFS9037 COMPOSITE LABOUR FORCE STATUS ALL-JOBS WEEK 1990

WEEK X OF 53 WEEKS IN 1990 SHOWING HIERARCHICAL LABOUR FORCE STATUS FOR ALL JOBS IN 1990.

1	EMPLOYED 12062742	41051
2	UNEMPLOYED (WITH JOB SEARCH) 883658	3122
3	UNEMPLOYED (NO JOB SEARCH) 116063	487
4	DID NOT WANT WORK 5337685	18356

THIS QUESTION SHOWS THE COMPOSITE LABOUR FORCE STATUS FOR ALL JOBS IN 1990. THIS STATUS FOR EACH WEEK IS HIERARCHICAL THEREFORE ANY EMPLOYMENT IN THIS WEEK FOR ANY JOB WOULD BE CODED FIRST. 1 - THIS RESPONDENT WORKED AT ANY JOB OR BUSINESS ONE HOUR THAT WEEK. 2 - IF A PERSON DID NOT WORK BUT LOOKED FOR WORK AND WAS AVAILABLE FOR WORK AT ANY TIME THAT WEEK. 3 - IF NOT IN EITHER CATEGORY 1 OR 2 BUT THEY WANTED TO WORK A JOB OR BUSINESS THAT WEEK. (WANTED WORK BUT DID NOT LOOK FOR WORK IS COMMONLY REFERRED TO AS DISCOURAGED WORKER SYNDROME) 4 - NOT IN THE LABOUR FORCE BECAUSE NONE OF THE ABOVE OCCURRED: DID NOT WORK, NO ACTIVE JOB SEARCH, AND DID NOT WANT A JOB. REFER TO

7.5.2 OF THE USER DOCUMENTATION FOR MORE INFORMATION.

vx124 CLFS9038 1 196 - 196 CLFS9038 COMPOSITE LABOUR FORCE STATUS ALL-JOBS WEEK 19	990	
WEEK X OF 53 WEEKS IN 1990 SHOWING HIERARCHICAL LABOUR FORCE STATUS FOR ALL JOBS IN 1990.		
1 EMPLOYED 12014340	40813	
2 UNEMPLOYED (WITH JOB SEARCH) 908752	3214	
3 UNEMPLOYED (NO JOB SEARCH) 116321	489	
4 DID NOT WANT WORK 5360735	18500	
THIS QUESTION SHOWS THE COMPOSITE LABOUR FORCE STATUS FOR ALL JOBS IN 1990. THIS STATUS FOR EACH WEEK IS HIERARCHICAL THEREFORE ANY EMPLOYMENT IN THIS WEEK FOR ANY JOB WOULD BE CODED FIRST. 1 - THIS RESPONDENT WORKED AT ANY JOB OR BUSINESS ONE HOUR THAT WEEK. 2 - IF A PERSON DID NOT WORK BUT LOOKED FOR WORK AND WAS AVAILABLE FOR WORK AT ANY TIME THAT WEEK. 3 - IF NOT IN EITHER CATEGORY 1 OR 2 BUT THEY WANTED TO WORK A JOB OR BUSINESS THAT WEEK. (WANTED WORK BUT DID NOT LOOK FOR WORK IS COMMONLY REFERRED TO AS DISCOURAGED WORKER SYNDROME) 4 - NOT IN THE LABOUR FORCE BECAUSE NONE OF THE ABOVE OCCURRED: DID NOT WORK, NO ACTIVE JOB SEARCH, AND DID NOT WANT A JOB. REFER TO 7.5.2 OF THE USER DOCUMENTATION FOR MORE INFORMATION.		
VX125 CLFS9039 1 197 - 197 CLFS9039 COMPOSITE LABOUR FORCE STATUS ALL-JOBS WEEK 19		
WEEK X OF 53 WEEKS IN 1990 SHOWING HIERARCHICAL LABOUR FORCE STATUS FOR ALL JOBS IN 1990.		
1 EMPLOYED 12018167	40820	
2 UNEMPLOYED (WITH JOB SEARCH) 902521	3199	
3 UNEMPLOYED (NO JOB SEARCH) 115064	488	
4 DID NOT WANT WORK 5364396	18509	
THIS QUESTION SHOWS THE COMPOSITE LABOUR FORCE STATUS FOR ALL JOBS IN 1990. THIS STATUS FOR EACH WEEK IS HIERARCHICAL THEREFORE ANY EMPLOYMENT IN THIS WEEK FOR ANY JOB WOULD BE CODED FIRST. 1 - THIS RESPONDENT WORKED AT ANY JOB OR BUSINESS ONE HOUR THAT WEEK. 2 - IF A PERSON DID NOT WORK BUT LOOKED FOR WORK AND WAS AVAILABLE FOR WORK AT ANY TIME THAT WEEK. 3 - IF NOT IN EITHER CATEGORY 1 OR 2 BUT THEY WANTED TO WORK A JOB OR BUSINESS THAT WEEK. (WANTED WORK BUT DID NOT LOOK FOR WORK IS COMMONLY REFERRED TO AS DISCOURAGED WORKER SYNDROME) 4 - NOT IN THE LABOUR FORCE BECAUSE NONE OF THE ABOVE OCCURRED: DID NOT WORK, NO ACTIVE JOB SEARCH, AND DID NOT WANT A JOB. REFER TO 7.5.2 OF THE USER DOCUMENTATION FOR MORE INFORMATION.		
vx126 CLFS9040 1 198 - 198 CLFS9040 COMPOSITE LABOUR FORCE STATUS ALL-JOBS WEEK 19	990	
WEEK X OF 53 WEEKS IN 1990 SHOWING HIERARCHICAL LABOUR FORCE STATUS FOR ALL JOBS IN 1990.		
1 EMPLOYED 12060829	40977	
n		

03/06/2008

2 UNEMPLOYED (WITH JOB SEARCH)	3286		
925282	3200		
3 UNEMPLOYED (NO JOB SEARCH) 118548	503		
4 DID NOT WANT WORK 5295490	18250		
THIS QUESTION SHOWS THE COMPOSITE LABOUR FORCE STATU STATUS FOR EACH WEEK IS HIERARCHICAL THEREFORE ANY EN JOB WOULD BE CODED FIRST. 1 - THIS RESPONDENT WORKED A THAT WEEK. 2 - IF A PERSON DID NOT WORK BUT LOOKED FOR N AT ANY TIME THAT WEEK. 3 - IF NOT IN EITHER CATEGORY 1 OR OR BUSINESS THAT WEEK. (WANTED WORK BUT DID NOT LOOK TO AS DISCOURAGED WORKER SYNDROME) 4 - NOT IN THE LAB ABOVE OCCURRED: DID NOT WORK, NO ACTIVE JOB SEARCH, AN 7.5.2 OF THE USER DOCUMENTATION FOR MORE INFORMATION.	MPLOYMENT IN THIS WEEK FOR ANY AT ANY JOB OR BUSINESS ONE HOUR WORK AND WAS AVAILABLE FOR WORK 2 BUT THEY WANTED TO WORK A JOB FOR WORK IS COMMONLY REFERRED OUR FORCE BECAUSE NONE OF THE ND DID NOT WANT A JOB. REFER TO		
vx127 CLFS9041 1 199 - 199			
CLFS9041 COMPOSITE LABOUR FORCE STATUS ALL-JOBS WEEP	< 1990		
WEEK X OF 53 WEEKS IN 1990 SHOWING HIERAR STATUS FOR ALL JOBS IN 1990.	CHICAL LABOUR FORCE		
1 EMPLOYED 11963865	40557		
2 UNEMPLOYED (WITH JOB SEARCH) 957330	3460		
3 UNEMPLOYED (NO JOB SEARCH) 121223	517		
4 DID NOT WANT WORK 5357730	18482		
THIS QUESTION SHOWS THE COMPOSITE LABOUR FORCE STATUS FOR ALL JOBS IN 1990. THIS STATUS FOR EACH WEEK IS HIERARCHICAL THEREFORE ANY EMPLOYMENT IN THIS WEEK FOR ANY JOB WOULD BE CODED FIRST. 1 - THIS RESPONDENT WORKED AT ANY JOB OR BUSINESS ONE HOUR THAT WEEK. 2 - IF A PERSON DID NOT WORK BUT LOOKED FOR WORK AND WAS AVAILABLE FOR WORK AT ANY TIME THAT WEEK. 3 - IF NOT IN EITHER CATEGORY 1 OR 2 BUT THEY WANTED TO WORK A JOB OR BUSINESS THAT WEEK. (WANTED WORK BUT DID NOT LOOK FOR WORK IS COMMONLY REFERRED TO AS DISCOURAGED WORKER SYNDROME) 4 - NOT IN THE LABOUR FORCE BECAUSE NONE OF THE ABOVE OCCURRED: DID NOT WORK, NO ACTIVE JOB SEARCH, AND DID NOT WANT A JOB. REFER TO 7.5.2 OF THE USER DOCUMENTATION FOR MORE INFORMATION.			
vx128 CLFS9042 1 200 - 200 CLFS9042 COMPOSITE LABOUR FORCE STATUS ALL-JOBS WEEK	< 1990		
WEEK X OF 53 WEEKS IN 1990 SHOWING HIERARCHICAL LABOUR FORCE STATUS FOR ALL JOBS IN 1990.			
1 EMPLOYED 11957087	40552		
2 UNEMPLOYED (WITH JOB SEARCH) 956758	3434		
3 UNEMPLOYED (NO JOB SEARCH) 126422	526		
4 DID NOT WANT WORK 5359882	18504		
THIS QUESTION SHOWS THE COMPOSITE LABOUR FORCE STATI STATUS FOR EACH WEEK IS HIERARCHICAL THEREFORE ANY EN JOB WOULD BE CODED FIRST. 1 - THIS RESPONDENT WORKED A	MPLOYMENT IN THIS WEEK FOR ANY		

THAT WEEK. 2 - IF A PERSON DID NOT WORK BUT LOOKED FOR WORK AND WAS AVAILABLE FOR WORK AT ANY TIME THAT WEEK. 3 - IF NOT IN EITHER CATEGORY 1 OR 2 BUT THEY WANTED TO WORK A JOB OR BUSINESS THAT WEEK. (WANTED WORK BUT DID NOT LOOK FOR WORK IS COMMONLY REFERRED TO AS DISCOURAGED WORKER SYNDROME) 4 - NOT IN THE LABOUR FORCE BECAUSE NONE OF THE ABOVE OCCURRED: DID NOT WORK, NO ACTIVE JOB SEARCH, AND DID NOT WANT A JOB. REFER TO 7.5.2 OF THE USER DOCUMENTATION FOR MORE INFORMATION.			
vx129 CLFS9043 1 201 - 201 CLFS9043 COMPOSITE LABOUR FORCE STATUS ALL-JOBS WEEK 1990)		
WEEK X OF 53 WEEKS IN 1990 SHOWING HIERARCHICAL LABOUR FORCE STATUS FOR ALL JOBS IN 1990.			
1 EMPLOYED 11886940	40211		
2 UNEMPLOYED (WITH JOB SEARCH) 989758	3574		
3 UNEMPLOYED (NO JOB SEARCH) 130153	546		
4 DID NOT WANT WORK 5393297	18685		
THIS QUESTION SHOWS THE COMPOSITE LABOUR FORCE STATUS FOR ALL JOBS IN 1990. THIS STATUS FOR EACH WEEK IS HIERARCHICAL THEREFORE ANY EMPLOYMENT IN THIS WEEK FOR ANY JOB WOULD BE CODED FIRST. 1 - THIS RESPONDENT WORKED AT ANY JOB OR BUSINESS ONE HOUR THAT WEEK. 2 - IF A PERSON DID NOT WORK BUT LOOKED FOR WORK AND WAS AVAILABLE FOR WORK AT ANY TIME THAT WEEK. 3 - IF NOT IN EITHER CATEGORY 1 OR 2 BUT THEY WANTED TO WORK A JOB OR BUSINESS THAT WEEK. (WANTED WORK BUT DID NOT LOOK FOR WORK IS COMMONLY REFERRED TO AS DISCOURAGED WORKER SYNDROME) 4 - NOT IN THE LABOUR FORCE BECAUSE NONE OF THE ABOVE OCCURRED: DID NOT WORK, NO ACTIVE JOB SEARCH, AND DID NOT WANT A JOB. REFER TO 7.5.2 OF THE USER DOCUMENTATION FOR MORE INFORMATION.			
vx130 CLFS9044 1 202 - 202 CLFS9044 COMPOSITE LABOUR FORCE STATUS ALL-JOBS WEEK 1990			
WEEK X OF 53 WEEKS IN 1990 SHOWING HIERARCHICAL LABOUR FORCE STATUS FOR ALL JOBS IN 1990.			
1 EMPLOYED 11937006	40362		
2 UNEMPLOYED (WITH JOB SEARCH) 964757	3472		
3 UNEMPLOYED (NO JOB SEARCH) 129493	542		
4 DID NOT WANT WORK 5368892	18640		
THIS QUESTION SHOWS THE COMPOSITE LABOUR FORCE STATUS FOR ALL JOBS IN 1990. THIS STATUS FOR EACH WEEK IS HIERARCHICAL THEREFORE ANY EMPLOYMENT IN THIS WEEK FOR ANY JOB WOULD BE CODED FIRST. 1 - THIS RESPONDENT WORKED AT ANY JOB OR BUSINESS ONE HOUR THAT WEEK. 2 - IF A PERSON DID NOT WORK BUT LOOKED FOR WORK AND WAS AVAILABLE FOR WORK AT ANY TIME THAT WEEK. 3 - IF NOT IN EITHER CATEGORY 1 OR 2 BUT THEY WANTED TO WORK A JOB OR BUSINESS THAT WEEK. (WANTED WORK BUT DID NOT LOOK FOR WORK IS COMMONLY REFERRED TO AS DISCOURAGED WORKER SYNDROME) 4 - NOT IN THE LABOUR FORCE BECAUSE NONE OF THE ABOVE OCCURRED: DID NOT WORK, NO ACTIVE JOB SEARCH, AND DID NOT WANT A JOB. REFER TO 7.5.2 OF THE USER DOCUMENTATION FOR MORE INFORMATION.			
vx131 CLFS9045 1 203 - 203 CLFS9045 COMPOSITE LABOUR FORCE STATUS ALL-JOBS WEEK 1990			

WEEK X OF 53 WEEKS IN 1990 SHOWING HIERARCHICAL LABOUR FORCE

STATUS FOR ALL JOBS IN 1990.

1	EMPLOYED 11804288	39817
2	UNEMPLOYED (WITH JOB SEARCH) 1061475	3926
3	UNEMPLOYED (NO JOB SEARCH) 152076	643
4	DID NOT WANT WORK 5382310	18630

THIS QUESTION SHOWS THE COMPOSITE LABOUR FORCE STATUS FOR ALL JOBS IN 1990. THIS STATUS FOR EACH WEEK IS HIERARCHICAL THEREFORE ANY EMPLOYMENT IN THIS WEEK FOR ANY JOB WOULD BE CODED FIRST. 1 - THIS RESPONDENT WORKED AT ANY JOB OR BUSINESS ONE HOUR THAT WEEK. 2 - IF A PERSON DID NOT WORK BUT LOOKED FOR WORK AND WAS AVAILABLE FOR WORK AT ANY TIME THAT WEEK. 3 - IF NOT IN EITHER CATEGORY 1 OR 2 BUT THEY WANTED TO WORK A JOB OR BUSINESS THAT WEEK. (WANTED WORK BUT DID NOT LOOK FOR WORK IS COMMONLY REFERRED TO AS DISCOURAGED WORKER SYNDROME) 4 - NOT IN THE LABOUR FORCE BECAUSE NONE OF THE ABOVE OCCURRED: DID NOT WORK, NO ACTIVE JOB SEARCH, AND DID NOT WANT A JOB. REFER TO 7.5.2 OF THE USER DOCUMENTATION FOR MORE INFORMATION.

vx132 CLFS9046 1 204 - 204

CLFS9046 COMPOSITE LABOUR FORCE STATUS ALL-JOBS WEEK 1990

WEEK X OF 53 WEEKS IN 1990 SHOWING HIERARCHICAL LABOUR FORCE STATUS FOR ALL JOBS IN 1990.

1	EMPLOYED 11806850	39816
2	UNEMPLOYED (WITH JOB SEARCH) 1055094	3892
3	UNEMPLOYED (NO JOB SEARCH) 154857	660
4	DID NOT WANT WORK 5383347	18648

THIS QUESTION SHOWS THE COMPOSITE LABOUR FORCE STATUS FOR ALL JOBS IN 1990. THIS STATUS FOR EACH WEEK IS HIERARCHICAL THEREFORE ANY EMPLOYMENT IN THIS WEEK FOR ANY JOB WOULD BE CODED FIRST. 1 - THIS RESPONDENT WORKED AT ANY JOB OR BUSINESS ONE HOUR THAT WEEK. 2 - IF A PERSON DID NOT WORK BUT LOOKED FOR WORK AND WAS AVAILABLE FOR WORK AT ANY TIME THAT WEEK. 3 - IF NOT IN EITHER CATEGORY 1 OR 2 BUT THEY WANTED TO WORK A JOB OR BUSINESS THAT WEEK. (WANTED WORK BUT DID NOT LOOK FOR WORK IS COMMONLY REFERRED TO AS DISCOURAGED WORKER SYNDROME) 4 - NOT IN THE LABOUR FORCE BECAUSE NONE OF THE ABOVE OCCURRED: DID NOT WORK, NO ACTIVE JOB SEARCH, AND DID NOT WANT A JOB. REFER TO 7.5.2 OF THE USER DOCUMENTATION FOR MORE INFORMATION.

vx133 CLFS9047 1 205 - 205

CLFS9047 COMPOSITE LABOUR FORCE STATUS ALL-JOBS WEEK 1990

WEEK X OF 53 WEEKS IN 1990 SHOWING HIERARCHICAL LABOUR FORCE STATUS FOR ALL JOBS IN 1990.

1 EMPLOYED 11745421	39541
2 UNEMPLOYED (WITH JOB SEARCH) 1086061	4015
3 UNEMPLOYED (NO JOB SEARCH) 157171	675
4 DID NOT WANT WORK	18785

5411496

THIS QUESTION SHOWS THE COMPOSITE LABOUR FORCE STATUS FOR ALL JOBS IN 1990. THIS STATUS FOR EACH WEEK IS HIERARCHICAL THEREFORE ANY EMPLOYMENT IN THIS WEEK FOR ANY JOB WOULD BE CODED FIRST. 1 - THIS RESPONDENT WORKED AT ANY JOB OR BUSINESS ONE HOUR THAT WEEK. 2 - IF A PERSON DID NOT WORK BUT LOOKED FOR WORK AND WAS AVAILABLE FOR WORK AT ANY TIME THAT WEEK. 3 - IF NOT IN EITHER CATEGORY 1 OR 2 BUT THEY WANTED TO WORK A JOB OR BUSINESS THAT WEEK. (WANTED WORK BUT DID NOT LOOK FOR WORK IS COMMONLY REFERRED TO AS DISCOURAGED WORKER SYNDROME) 4 - NOT IN THE LABOUR FORCE BECAUSE NONE OF THE ABOVE OCCURRED: DID NOT WORK, NO ACTIVE JOB SEARCH, AND DID NOT WANT A JOB. REFER TO 7.5.2 OF THE USER DOCUMENTATION FOR MORE INFORMATION.

vx134 CLFS9048 1 206 - 206 CLFS9048 COMPOSITE LABOUR FORCE STATUS ALL-JOBS WEEK 1990

WEEK X OF 53 WEEKS IN 1990 SHOWING HIERARCHICAL LABOUR FORCE STATUS FOR ALL JOBS IN 1990.

1	EMPLOYED 11772394	39633
2	UNEMPLOYED (WITH JOB SEARCH) 1070220	3953
3	UNEMPLOYED (NO JOB SEARCH) 159265	679
4	DID NOT WANT WORK 5398270	18751

THIS QUESTION SHOWS THE COMPOSITE LABOUR FORCE STATUS FOR ALL JOBS IN 1990. THIS STATUS FOR EACH WEEK IS HIERARCHICAL THEREFORE ANY EMPLOYMENT IN THIS WEEK FOR ANY JOB WOULD BE CODED FIRST. 1 - THIS RESPONDENT WORKED AT ANY JOB OR BUSINESS ONE HOUR THAT WEEK. 2 - IF A PERSON DID NOT WORK BUT LOOKED FOR WORK AND WAS AVAILABLE FOR WORK AT ANY TIME THAT WEEK. 3 - IF NOT IN EITHER CATEGORY 1 OR 2 BUT THEY WANTED TO WORK A JOB OR BUSINESS THAT WEEK. (WANTED WORK BUT DID NOT LOOK FOR WORK IS COMMONLY REFERRED TO AS DISCOURAGED WORKER SYNDROME) 4 - NOT IN THE LABOUR FORCE BECAUSE NONE OF THE ABOVE OCCURRED: DID NOT WORK, NO ACTIVE JOB SEARCH, AND DID NOT WANT A JOB. REFER TO 7.5.2 OF THE USER DOCUMENTATION FOR MORE INFORMATION.

vx135 CLFS9049 **1** 207 - 207

CLFS9049 COMPOSITE LABOUR FORCE STATUS ALL-JOBS WEEK 1990

WEEK X OF 53 WEEKS IN 1990 SHOWING HIERARCHICAL LABOUR FORCE STATUS FOR ALL JOBS IN 1990.			
1 EMPLOYED 11662726	39159		
2 UNEMPLOYED (WITH JOB SEARCH) 1174124	4374		
3 UNEMPLOYED (NO JOB SEARCH) 184007	774		
4 DID NOT WANT WORK 5379291	18709		

THIS QUESTION SHOWS THE COMPOSITE LABOUR FORCE STATUS FOR ALL JOBS IN 1990. THIS STATUS FOR EACH WEEK IS HIERARCHICAL THEREFORE ANY EMPLOYMENT IN THIS WEEK FOR ANY JOB WOULD BE CODED FIRST. 1 - THIS RESPONDENT WORKED AT ANY JOB OR BUSINESS ONE HOUR THAT WEEK. 2 - IF A PERSON DID NOT WORK BUT LOOKED FOR WORK AND WAS AVAILABLE FOR WORK AT ANY TIME THAT WEEK. 3 - IF NOT IN EITHER CATEGORY 1 OR 2 BUT THEY WANTED TO WORK A JOB OR BUSINESS THAT WEEK. (WANTED WORK BUT DID NOT LOOK FOR WORK IS COMMONLY REFERRED TO AS DISCOURAGED WORKER SYNDROME) 4 - NOT IN THE LABOUR FORCE BECAUSE NONE OF THE ABOVE OCCURRED: DID NOT WORK, NO ACTIVE JOB SEARCH, AND DID NOT WANT A JOB. REFER TO 7.5.2 OF THE USER DOCUMENTATION FOR MORE INFORMATION.

WEEK X OF 53 WEEKS IN 1990 SHOWING HIERAF STATUS FOR ALL JOBS IN 1990.	RCHICAL LABOUR FORCE
1 EMPLOYED 11654767	39100
2 UNEMPLOYED (WITH JOB SEARCH) 1177972	4392
3 UNEMPLOYED (NO JOB SEARCH) 187202	790
4 DID NOT WANT WORK 5380207	18734
THIS QUESTION SHOWS THE COMPOSITE LABOUR FORCE STAT STATUS FOR EACH WEEK IS HIERARCHICAL THEREFORE ANY E JOB WOULD BE CODED FIRST. 1 - THIS RESPONDENT WORKED THAT WEEK. 2 - IF A PERSON DID NOT WORK BUT LOOKED FOR WORK AT ANY TIME THAT WEEK. 3 - IF NOT IN EITHER CATEGOF A JOB OR BUSINESS THAT WEEK. (WANTED WORK BUT DID NOT REFERRED TO AS DISCOURAGED WORKER SYNDROME) 4 - NOT NONE OF THE ABOVE OCCURRED: DID NOT WORK, NO ACTIVE JOB. REFER TO 7.5.2 OF THE USER DOCUMENTATION FOR MOR	MPLOYMENT IN THIS WEEK FOR ANY AT ANY JOB OR BUSINESS ONE HOUR WORK AND WAS AVAILABLE FOR RY 1 OR 2 BUT THEY WANTED TO WORK LOOK FOR WORK IS COMMONLY IN THE LABOUR FORCE BECAUSE JOB SEARCH, AND DID NOT WANT A
x137 CLFS9051 1 209 - 209 CLFS9051 COMPOSITE LABOUR FORCE STATUS ALL-JOBS WEE	K 1990
WEEK X OF 53 WEEKS IN 1990 SHOWING HIERAN STATUS FOR ALL JOBS IN 1990.	RCHICAL LABOUR FORCE
1 EMPLOYED 11544155	38689
2 UNEMPLOYED (WITH JOB SEARCH) 1234653	4571
3 UNEMPLOYED (NO JOB SEARCH) 193296	828
4 DID NOT WANT WORK 5428044	18928
THIS QUESTION SHOWS THE COMPOSITE LABOUR FORCE STAT STATUS FOR EACH WEEK IS HIERARCHICAL THEREFORE ANY E JOB WOULD BE CODED FIRST. 1 - THIS RESPONDENT WORKED THAT WEEK. 2 - IF A PERSON DID NOT WORK BUT LOOKED FOR WORK AT ANY TIME THAT WEEK. 3 - IF NOT IN EITHER CATEGOF A JOB OR BUSINESS THAT WEEK. (WANTED WORK BUT DID NOT REFERRED TO AS DISCOURAGED WORKER SYNDROME) 4 - NOT NONE OF THE ABOVE OCCURRED: DID NOT WORK, NO ACTIVE JOB. REFER TO 7.5.2 OF THE USER DOCUMENTATION FOR MOR	MPLOYMENT IN THIS WEEK FOR ANY AT ANY JOB OR BUSINESS ONE HOUR WORK AND WAS AVAILABLE FOR RY 1 OR 2 BUT THEY WANTED TO WORK LOOK FOR WORK IS COMMONLY IN THE LABOUR FORCE BECAUSE JOB SEARCH, AND DID NOT WANT A
x <mark>x138</mark> CLFS9052 1 210 - 210 CLFS9052 COMPOSITE LABOUR FORCE STATUS ALL-JOBS WEE	FK 1990
WEEK X OF 53 WEEKS IN 1990 SHOWING HIERAI STATUS FOR ALL JOBS IN 1990.	RCHICAL LABOUR FORCE
1 EMPLOYED	38171
11416223	

1279021 3 UNEMPLOYED (NO JOB SEARCH) 206854	885
4 DID NOT WANT WORK 5498051	19215
THIS QUESTION SHOWS THE COMPOSITE LABOUR FORCE STATUS FO STATUS FOR EACH WEEK IS HIERARCHICAL THEREFORE ANY EMPLOY JOB WOULD BE CODED FIRST. 1 - THIS RESPONDENT WORKED AT ANY THAT WEEK. 2 - IF A PERSON DID NOT WORK BUT LOOKED FOR WORK AT ANY TIME THAT WEEK. 3 - IF NOT IN EITHER CATEGORY 1 OR 2 BUT OR BUSINESS THAT WEEK. (WANTED WORK BUT DID NOT LOOK FOR V TO AS DISCOURAGED WORKER SYNDROME) 4 - NOT IN THE LABOUR F ABOVE OCCURRED: DID NOT WORK, NO ACTIVE JOB SEARCH, AND DID 7.5.2 OF THE USER DOCUMENTATION FOR MORE INFORMATION.	MENT IN THIS WEEK FOR ANY JOB OR BUSINESS ONE HOUR AND WAS AVAILABLE FOR WORK THEY WANTED TO WORK A JOB WORK IS COMMONLY REFERRED ORCE BECAUSE NONE OF THE
vx139 CLFS9053 1 211 - 211 CLFS9053 COMPOSITE LABOUR FORCE STATUS ALL-JOBS WEEK 1990	
WEEK X OF 53 WEEKS IN 1990 SHOWING HIERARCHIC STATUS FOR ALL JOBS IN 1990.	CAL LABOUR FORCE
1 EMPLOYED 11410429	38129
2 UNEMPLOYED (WITH JOB SEARCH) 1278170	4732
3 UNEMPLOYED (NO JOB SEARCH) 208856	904
4 DID NOT WANT WORK 5502692	19251
THIS QUESTION SHOWS THE COMPOSITE LABOUR FORCE STATUS FO STATUS FOR EACH WEEK IS HIERARCHICAL THEREFORE ANY EMPLOY JOB WOULD BE CODED FIRST. 1 - THIS RESPONDENT WORKED AT ANY THAT WEEK. 2 - IF A PERSON DID NOT WORK BUT LOOKED FOR WORK AT ANY TIME THAT WEEK. 3 - IF NOT IN EITHER CATEGORY 1 OR 2 BUT OR BUSINESS THAT WEEK. (WANTED WORK BUT DID NOT LOOK FOR V TO AS DISCOURAGED WORKER SYNDROME) 4 - NOT IN THE LABOUR F ABOVE OCCURRED: DID NOT WORK, NO ACTIVE JOB SEARCH, AND DID 7.5.2 OF THE USER DOCUMENTATION FOR MORE INFORMATION.	MENT IN THIS WEEK FOR ANY JOB OR BUSINESS ONE HOUR AND WAS AVAILABLE FOR WORK THEY WANTED TO WORK A JOB VORK IS COMMONLY REFERRED ORCE BECAUSE NONE OF THE
vx140 CLFS9054 1 212 - 212	<u></u>
CLFS9054 COMPOSITE LABOUR FORCE STATUS ALL-JOBS WEEK1 199 WHETHER EMPLOYED STATUS CONTINUED INTO 199	-
0 EMPLOYED STATUS STOPPED BEFORE WEEK 54.	25446
7140424 1 EMPLOYED STATUS CONTINUES 11259724	37570
THIS QUESTION SHOWS THE EMPLOYED COMPOSITE LABOUR FORCE FIRST FULL WEEK OF 1990. IT IS AN INDICATOR TO ASSESS WHETHER 1990. 1 - THIS RESPONDENT WORKED AT ANY JOB OR BUSINESS ONE 7.5.2 OF THE USER DOCUMENTATION FOR MORE INFORMATION.	EMPLOYMENT CONTINUES INTO
vx141 DVTOHR90 4 213 - 216 DVTOHR90 HOURS WORKED ALL PAID JOBS 1990 *DV	
TOTAL HOURS WORKED FOR ALL PAID JOBS IN 1990	

file://C:\Internet\lmas\1990 LMAS Job File.xml

file://C·	Internet\	lmas\	1990	LMAS	Ioh	File.xml
110.77 C·V	monitor	inas	1770		300	I IIC.AIIII

	Page 47 of 191
0000 DID NOT WORK AS A PAID WORKER IN 1990 6103621	21536
yyy 0001:9646 12296528	41480
THIS VARIABLE IS DERIVED BY SUMMING OVER ALL JOBS (Q101*Q102*Q103 MONTH AND OR NUMBER OF LUNAR MONTHS) Q101=WEEKS USUALLY WOF MONTH Q102=PAID DAYS PER WEEK USUALLY WORKED Q103=PAID HOURS WORKED FOR EXAMPLE A PERSON WORKING (4 WEEKS PER LUNAR MONT HOURS PER DAY MULTIPLIED BY 13 LUNAR MONTHS EQUALS 2080 HOURS	RKED AT JOB PER LUNAR S PER DAY USUALLY H, 5 DAYS PER WEEK, 8
vx142 WKE90 2 217 - 218	
WKE90 COMPOSITE WEEKS EMPLOYED 1990 *DV	
DV FOR COMPOSITE ANNUAL WEEKS EMPLOYED	
00 DID NOT WORK IN 1990 4411306	15092
yyy 01:53 13988843	47924
THIS VARIABLE IS A COUNT OF ALL THE WEEKS "EMPLOYED" (1"S) FROM TI FORCE STATUS VARIABLES CLFS9001 TO CLFS9053. THIS COUNT REPRESE WEEKS WORKED IN THE YEAR.	
vx143 WKOU90 2 219 - 220	
WKOU90 COMPOSITE WEEKS UNEMPLOYED 1990 OFFICIAL DEF *DV	
DV FOR COMPOSITE WEEKS UNEMPLOYED OFFICIAL DE TEMPORARILY LAID OFF	F: LOOKING OR
00 NO WEEKS CODED UNEMPLOYED IN 1990 15809109	53420
yyy 01:53 2591040	9596
THIS VARIABLE IS A COUNT OF ALL THE WEEKS "UNEMPLOYED" (2"S) FROM FORCE STATUS VARIABLES CLFS9001 TO CLFS9053. THIS COUNT REPRESE WEEKS UNEMPLOYED IN THE YEAR.	
vx144 WKUA90 2 221 - 222	

WKUA90 COMPOSITE WEEKS UNEMPLOYED 1990 ALTERNEATE DEF *DV

 DV FOR COMPOSITE ANNUAL WEEKS UNEMPLOYED ALTERNATE DEF:

 WANTING TO WORK

 00
 NO WEEKS CODED WANTING A JOB IN 1990

 61614

 18094503

 yyy
 01:53

 305645

 THIS VARIABLE IS A COUNT OF ALL THE WEEKS "UNEMPLOYED WITH NO JOB SEARCH" (3"S). FROM

 THE COMPOSITE LABOUR FORCE STATUS VARIABLES CLFS9001 TO CLFS9053. THIS COUNT

 REPRESENTS THE NUMBER OF WEEKS UNEMPLOYED AND LOOKING FOR WORK. THIS IS KNOWN AS

 THE DISCOURAGED WORKER SYNDROME.

vx145 WKN90 2 223 - 224 WKN90 COMPOSITE WEEKS INACTIVE 1990 *DV

DV FOR COMPOSITE ANNUAL WEEKS INACTIVE	
zzz IN 1990	0 0
00 NO WEEKS CODED, NOT IN LABOUR FORCE 10803488	36435
yyy 01:53 7596660	26581
THIS VARIABLE IS A COUNT OF ALL THE WEEKS "DID NOT WORK" (4"S). FRO FORCE STATUS VARIABLES CLFS9001 TO CLFS9053. THIS COUNT REPRESE WEEKS NOT IN THE LABOUR FORCE.(INACTIVE)	
vx146 COANEN90 7 225 - 231 COANEN90 ANNUAL EARN ALL PAID JOBS 1990 INCOME	
DV FOR TOTAL ANNUAL EARNINGS FOR ALL JOBS	
NO EARNINGS FROM PAID EMPLOYMENT IN 1990 21536/610362 0000000 0000001:9999999 (NO DECIMAL PLACE) 12296528	41480
THIS IS DERIVED FROM THE HOURLY WAGE RATES AND HOURS WORKED F CALENDAR YEAR.	FOR ALL JOBS IN THE
vx147 Q137A90 1 232 - 232	
Q137A90 FAMILY ALLOWANCE BENEFITS 1990 INCOME	
Q137 IN 1990 DIDRECEIVE INCOME FROM ANY OF THE SOURCES?	FOLLOWING
1 YES - FAMILY ALLOWANCE BENEFITS 3620357	13618
2 NO - FAMILY ALLOWANCE BENEFITS 14779791	49398
ALSO INCORPORATES INFO FROM Q149	
vx148 Q138_90 1 233 - 233 Q138_90 SOCIAL ASSISTANCE OR WELFARE BENEFITS	
Q138 IN 1990 DIDRECEIVE INCOME FROM ANY OF THE SOURCES?	FOLLOWING
1 YES - SOCIAL ASSISTANCE OR WELFARE BENEFITS 1007358	3323
2 NO - SOCIAL ASSISTANCE OR WELFARE BENEFITS 17392790	59693
	59693
17392790	59693
17392790 xxx	59693
17392790 xxx vx149 Q139JA90 <i>1</i> 234 - 234	59693
17392790 xxx vx149 Q139JA90 1 234 - 234 Q139JA90 SOCIAL ASSISTANCE INCOME JANUARY 1990	59693

THIS VARIABLE RELATES TO THE INDIVIDUAL	
<mark>x150</mark> Q139FE90 1 235 - 235 Q139FE90 SOCIAL ASSSISTANCE INCOME FEBRUARY 1990	
Q139 IN WHICH MONTH(S) DIDRECEIVE THIS INCOME?	
xxx BLANK - DID NOT RECEIVE BENEFITS 17632680	60549
1 RECEIVED BENEFITS FOR FEBRUARY 767469	2467
THIS VARIABLE RELATES TO THE INDIVIDUAL	
v <mark>x151</mark> Q139MR90 1 236 - 236 Q139MR90 SOCIAL ASSISTANCE INCOME MARCH 1990	
Q139 IN WHICH MONTH(S) DIDRECEIVE THIS INCOME?	
xxx BLANK - DID NOT RECEIVE BENEFITS 17633369	60551
1 RECEIVED BENEFITS FOR MARCH 766779	2465
THIS VARIABLE RELATES TO THE INDIVIDUAL	
vx152 Q139AP90 1 237 - 237 Q139AP90 SOCIAL ASSISTANCE INCOME APRIL 1990 Q130 NUMULAL MONTH(S) DID DECEIVE THIS INCOME2	
Q139 IN WHICH MONTH(S) DIDRECEIVE THIS INCOME?	
xxx BLANK - DID NOT RECEIVE BENEFITS 17629258	60545
1 RECEIVED BENEFITS FOR APRIL 770891	2471
THIS VARIABLE RELATES TO THE INDIVIDUAL	
v <mark>x153</mark> Q139MY90 1 238 - 238 Q139MY90 SOCIAL ASSISTANCE INCOME MAY 1990	
Q139 IN WHICH MONTH(S) DIDRECEIVE THIS INCOME?	
xxx BLANK - DID NOT RECEIVE BENEFITS 17626232	60542
1 RECEIVED BENEFITS FOR MAY 773916	2474
THIS VARIABLE RELATES TO THE INDIVIDUAL	
v <mark>x154</mark> Q139JN90 1 239 - 239 Q139JN90 SOCIAL ASSISTANCE INCOME JUNE 1989	
Q139 IN WHICH MONTH(S) DIDRECEIVE THIS INCOME?	
Q139 IN WHICH MONTH(3) DIDRECEIVE THIS INCOME?	

1 RECEIVED BENEFITS FOR JUNE 778670	2490
THIS VARIABLE RELATES TO THE INDIVIDUAL	
vx155 Q139JL90 1 240 - 240 <i>Q139JL90 SOCIAL ASSISTANCE INCOME JULY 1990</i>	
Q139 IN WHICH MONTH(S) DIDRECEIVE THIS INCOME?	
xxx BLANK - DID NOT RECEIVE BENEFITS 17623630	60525
1 RECEIVED BENEFITS FOR JULY 776518	2491
THIS VARIABLE RELATES TO THE INDIVIDUAL	
vx156 Q139AU90 1 241 - 241 Q139AU90 SOCIAL ASSISTANCE INCOME AUGUST 1990	
Q139 IN WHICH MONTH(S) DIDRECEIVE THIS INCOME?	
xxx BLANK - DID NOT RECEIVE BENEFITS 17611690	60485
1 RECEIVED BENEFITS FOR AUGUST 788458	2531
THIS VARIABLE RELATES TO THE INDIVIDUAL	
vx157 Q139SE90 1 242 - 242 Q139SE90 SOCIAL ASSISTANCE INCOME SEPTEMBER 1990	
Q139 IN WHICH MONTH(S) DIDRECEIVE THIS INCOME?	
xxx BLANK - DID NOT RECEIVE BENEFITS 17613118	60478
1 RECEIVED BENEFITS FOR SEPTEMBER 787031	2538
THIS VARIABLE RELATES TO THE INDIVIDUAL	
vx158 Q139OC90 1 243 - 243 Q139OC90 SOCIAL ASSISTANCE INCOME OCTOBER 1990	
Q1390C90 SOCIAL ASSISTANCE INCOME OCTOBER 1990 Q139 IN WHICH MONTH(S) DIDRECEIVE THIS INCOME? XXX BLANK - DID NOT RECEIVE BENEFITS	60433
Q1390C90 SOCIAL ASSISTANCE INCOME OCTOBER 1990 Q139 IN WHICH MONTH(S) DIDRECEIVE THIS INCOME?	60433 2583
Q1390C90 SOCIAL ASSISTANCE INCOME OCTOBER 1990 Q139 IN WHICH MONTH(S) DIDRECEIVE THIS INCOME? xxx BLANK - DID NOT RECEIVE BENEFITS 17603187 1 RECEIVED BENEFITS FOR OCTOBER	
Q139OC90 SOCIAL ASSISTANCE INCOME OCTOBER 1990 Q139 IN WHICH MONTH(S) DIDRECEIVE THIS INCOME? xxx BLANK - DID NOT RECEIVE BENEFITS 17603187 1 RECEIVED BENEFITS FOR OCTOBER 796961	
Q1390C90 SOCIAL ASSISTANCE INCOME OCTOBER 1990 Q139 IN WHICH MONTH(S) DIDRECEIVE THIS INCOME? XXX BLANK - DID NOT RECEIVE BENEFITS 17603187 1 RECEIVED BENEFITS FOR OCTOBER 796961 THIS VARIABLE RELATES TO THE INDIVIDUAL Vx159 Q139NO90 1 244 - 244	

xxx BLANK - DID NOT RECEIVE BENEFITS 17594158	60407
1 RECEIVED BENEFITS FOR NOVEMBER 805990	2609
THIS VARIABLE RELATES TO THE INDIVIDUAL	
x160 Q139DE90 1 245 - 245 Q139DE90 SOCIAL ASSISTANCE INCOME DECEMBER 1990	
Q139 IN WHICH MONTH(S) DIDRECEIVE THIS INCO	DME?
xxx BLANK - DID NOT RECEIVE BENEFITS 17574717	60357
1 RECEIVED BENEFITS FOR DECEMBER 825431	2659
THIS VARIABLE RELATES TO THE INDIVIDUAL	
x161 Q139TO90 <mark>2 246 - 247</mark> Q139TO90 TOTAL MONTHS SOCIAL ASSISTANCE INCOME	
FOTAL NUMBER OF MONTHS FOR Q139	
xxx BLANK yyy 00:12	0 0 63016
18400148 99 NOT STATED	0 0
THIS VARIABLE RELATES TO THE INDIVIDUAL	
x162 Q137B90 1 248 - 248 Q137B90 PENSION INCOME 1990 INCOME	
Q137 IN 1990 DIDRECEIVE INCOME FROM ANY OF SOURCES?	THE FOLLOWING
1 YES - PENSION INCOME 1874134	6799
2 NO - PENSION INCOME 16526015	56217
xx	
x163 Q137C90 1 249 - 249 Q137C90 WORKERS COMPENSATION 1990 INCOME	
Q137 IN 1990 DIDRECEIVE INCOME FROM ANY OF SOURCES?	THE FOLLOWING
1 YES - WORKER'S COMPENSATION 409198	1375
2 NO - WORKER'S COMPENSATION 17990951	61641

Q137D90 UNEMPLOYMENT BENEFITS 1990 INCOME

Q137 IN 1990 DIDRECEIVE INCOME FROM ANY OF THE FOLLOWING SOURCES? 1 YES - UNEMPLOYMENT INSURANCE BENEFITS \$535 230517 2 NO - UNEMPLOYMENT INSURANCE BENEFITS \$53481 xxx \$535 3080_01 \$2 xxx \$536 3080_01 \$2 \$21 - 252 3081_01 JOBI_D_01 \$2 \$21 - 252 3081_01 \$3481 xxx \$2081_01 \$2 \$21 - 252 3081_01 \$3481 JOBI_DENTIFICATION \$3490 \$5092 411306 \$411306 xxx BLANK IF DID NOT WORK AT JOB IN 1990 \$15092 411306 \$47924 THIS CODE UNIQUELY IDENTIFIES EACH JOB (UP T0 15 JOBS) THAT THE PERSON HAD DURING THE CALENDAR YEAR. THESE CODES WERE ASSIGNED TO JOBS ART THE TIME OF THE INTERVIEW. JOBS ARE NOT IN JOB ID SEQUENCE ON THE FILE, HOWEVER, BECAUSE SOME JOBS HAD TO BE DOROPED DURING PROCESSIGN AND THEN RESTORED. JOBS ARE THEREFORE NOT IN JOB ID SEQUENCE BUT IN JOBS START FORMED AT A USUAL WAGE OR SALARY. A JOB COULD BE HELD FOR AS LITTLE AS ONE DAT TO BE COUNTED. VX166 SIC190 \$2 253 - 254 \$311 900 \$3024 \$314 902 \$411306 \$411306 \$411306 \$411306 \$411306 \$411306 \$411306 \$411306 \$411306 \$411306 \$411306 \$411306 <	Q137E	90 UNEMPLOYMENT BENEFITS 1990 INCOME	
2305197 2 N0 - UNEMPLOYMENT INSURANCE BENEFITS 53481 xxx yx165 JOBID_01 2 251 - 252 JOBID_01 JOB IDENTIFICATION NUMBER JOBI 1990 15092 4411306 yy 0115 47924 13989843 47924 THS CODE UNIQUELY IDENTIFIES EACH JOB (UP TO 15 JOBS) THAT THE PERSON HAD DURING THE CALENDAR YEAR. THESE CODES WERE ASSIGNED TO JOBS AT THE TIME OF THE INTERVIEW. JOBS ARE NOT IN JOB ID SEQUENCE ON THE FILE, HOWEVER, BECAUSE SOME JOBS HAD TO BE DROPPED DURING PROCESSING AND THEN RESTORED. JOBS ARE THEREFORE NOT IN JOB ID SEQUENCE ON THE FILE, HOWEVER, BECAUSE SOME JOBS HAD TO BE DROPPED DURING PROCESSING AND THEN RESTORED. JOBS ARE THEREFORE NOT IN JOB ID SEQUENCE ON THE FILE, HOWEVER, BECAUSE SOME JOBS HAD TO BE DROPPED DURING PROCESSING AND THEN RESTORED. JOBS ARE THEREFORE NOT IN JOB ID SEQUENCE BUT IN JOB START DATE. IF TWO JOBS STARTED ON THE SAME DAT BE AND THEY ARE SORTED ACCORDING TO WHICH ONE COUNTED. vx166 SIC190 2 253 - 254 SIC190 INDUSTRY CODE SIC JOBI 1990 INDUSTRY CODE xxx BLANK DID NOT WORK IN 1990 15092 4411306 567 5642 370 49225 370 49225 370 49225 370 49225 3666 3612 3612 3666 3612 3612 3612 3612 3612 36			FOLLOWING
16094961 xxx VX165 JOBID_01 2 251 - 252 JOBID_01 JOB IDENTIFICATION NUMBER JOB1 1990 JOBIDENTIFICATION JOB IDENTIFICATION 4411306 xxx BLANK IF DID NOT WORK AT JOB IN 1990 15092 x11306 47924 THIS CODE UNIQUELY IDENTIFIES EACH JOB (UP TO 15 JOBS) THAT THE PERSON HAD DURING THE CALENDAR YEAR. THESE CODES WERE ASSIGNED TO JOBS AT THE TIME OF THE INTERVIEW. JOBS ARE NOT IN JOB ID SEQUENCE ON THE RESENSE JOBS HAD TO BE DROPPED DURING PROCESSING AND THEN RESTORED JOBS ARE THEREFORE NOT IN JOB ID SEQUENCE BUT IN JOB ID SEQUENCE ON THE SAME DATE AND THEY ARE SORTED A CCORDING TO WHICH ONE ENDED FIRST DURING THE CALENDAR YEAR. JOBS ARE DEFINED IN TERMS OF USUAL DUTES PERFORMED AT A USUAL WAGE OR SALARY. A JOB COULD BE HELD FOR AS LITTLE AS ONE DAY TO BE COUNTED. vx166 SIC190 2 253 - 254 SIC190 INDUSTRY CODE SIC JOBI 1990 INDUSTRY CODE xxx BLANK DID NOT WORK IN 1990 15092 4411306 12 6567 5443 512 55443 512 55443 512 55443 512 55443 512 55443 512 55443 512 55443 512 554433 512 554433 <	1		9535
vx165 JOBID_01 2 251 - 252 JOBID_01 JOB IDENTIFICATION NUMBER JOB1 1990 15092 JJOB DENTIFICATION 15092 xxx BLANK IF DID NOT WORK AT JOB IN 1990 15092 x111306 47924 13988843 THIS CODE UNIQUELY IDENTIFIES EACH JOB (UP TO 15 JOBS) THAT THE PERSON HAD DURING THE CALENDAR YEAR. THESE CODES WERE ASSIGNED TO JOBS AT THE TIME OF THE INTERVIEW. JOBS ARE NOT IN JOB ID SEQUENCE ON THE FILE, HOWEVER, BECAUSE SOME JOBS HAD TO BE DROPPED DURING PROCESSING AND THEN RESTORED. JOBS ARE THEREFORE NOT IN JOB ID SEQUENCE BUT IN JOB START DATE. IF TWO JOBS STARTED ON THE SAME DATE AND THEY ARE SORTED ACCORDING TO WHICH ONE ENDED FIRST DURING THE CALENDAR YEAR. JOBS ARE DEFINED IN ITEMS OF USUAL DUTIES PERFORMED AT A USUAL WAGE OR SALARY. A JOB COULD BE HELD FOR AS LITTLE AS ONE DAY TO BE COUNTED. VX166 SIC190 2 253 - 254 SIC190 INDUSTRY CODE XXX BLANK DID NOT WORK IN 1990 15092 4111306 15092 01 AGRICULTURE 483300 567 56422 567 56422 567 56422 567 56422 567 56422 370 49255 49525 370 49252 48312 567 56422 567 56422 567 56422 <td>2</td> <td></td> <td>53481</td>	2		53481
JOBID_01 JOB IDENTIFICATION NUMBER JOB1 1990 JOB IDENTIFICATION XXX BLANK IF DID NOT WORK AT JOB IN 1990 4411306 YY 01:15 13988843 THIS CODE UNIQUELY IDENTIFIES EACH JOB (UP TO 15 JOBS) THAT THE PERSON HAD DURING THE CALENDAR YEAR. THESE CODES WERE ASSIGNED TO JOBS AT THE TIME OF THE INTERVIEW. JOBS ARE NOT IN JOB ID SEQUENCE ON THE FILE, HOWEVER, BECAUSE SOME JOBS HAD TO BE DROPPED DURING PROCESSING AND THEN RESTORED. JOBS ARE THEREFORE NOT IN JOB ID SEQUENCE BUT IN JOB START DATE. IF TWO JOBS STARTED ON THE SAME DATE AND THEY ARE SORTED ACCORDING TO WHICH ONE ENDED FIRST DURING THE CALENDAR YEAR. JOBS ARE DEFINED IN TERMS OF USUAL DUTIES PERFORMED AT A USUAL WAGE OR SALARY. A JOB COULD BE HELD FOR AS LITTLE AS ONE DAY TO BE COUNTED. XXX BLANK DID NOT WORK IN 1990 1 AGRICULTURE 483900 0 FORESTRY CODE SIC JOBI 1990 INDUSTRY CODE XXX BLANK DID NOT WORK IN 1990 4411306 01 AGRICULTURE 483900 20 FORESTRY 512 56422 64 METAL MINES 567 56422 64 METAL MINES 70 49255 70 QUARRIES AND SAND PITS 34 9522 70 FOOD AND BEVERAGE INDUSTRIES 1445 298669 71 TOBACCOP RODUCTS 71 RUBBER AND PLASTICS PRODUCTS 200	ххх		
xxx BLANK IF DID NOT WORK AT JOB IN 1990 15092 4411306 47924 13988843 47924 THIS CODE UNIQUELY IDENTIFIES EACH JOB (UP TO 15 JOBS) THAT THE PERSON HAD DURING THE CALENDAR YEAR. THESE CODES WERE ASSIGNED TO JOBS AT THE TIME OF THE INTERVIEW JOBS ARE NOT IN JOB DI SEQUENCE ON THE FILE, HOWEVER, BECAUSE SOME JOBS HAD TO BE DROPPED DURING PROCESSING AND THEN RESTORED. JOBS ARE THEREFORE NOT IN JOB DI SEQUENCE BUT IN JOB STARTED ON THE SAME DATE. AND THEY ARE SORTED ACCORDING TO WHICH ONE ENDED FIRST DURING THE CALENDAR YEAR. JOBS ARE DEFINED IN TERMS OF USUAL DUTIES PERFORMED AT A USUAL WAGE OR SALARY. A JOB COULD BE HELD FOR AS LITTLE AS ONE DAY TO BE COUNTED. vx166 SIC190 2 253 - 254 SIC190 12 253 - 254 SIC190 12 253 - 254 SIC190 12 2897 433900 15092 4111306 15092 4111306 15092 411306 14 O1 AGRICULTURE 2897 433900 567 5463 567 54422 370 48463 370 49255 370 49255 370 49255 370 4112 370 49255		—	
4411306 47924 yyy 01:15 13988843 THIS CODE UNIQUELY IDENTIFIES EACH JOB (UP TO 15 JOBS) THAT THE PERSON HAD DURING THE CALENDAR YEAR. THESE CODES WERE ASSIGNED TO JOBS AT THE TIME OF THE INTERVIEW. JOBS ARE NOT IN JOB ID SEQUENCE ON THE FILE, HOWEVER, BECAUSE SOME JOBS HAD TO BE DROPPED DURING PROCESSING AND THEN RESTORED. JOBS ARE THEREFORE NOT IN JOB ID SEQUENCE BUT IN JOB JOB SEQUENCE ON THE SAME DATE AND THEY ARE SORED ACCORDING TO WHICH ONE ENDED FIRST DURING THE CALENDAR YEAR. JOBS ARE DEFINED IN TERMS OF USUAL DUTIES PERFORMED AT A USUAL WAGE OR SALARY. A JOB COULD BE HELD FOR AS LITTLE AS ONE DAY TO BE COUNTED. vx166 SIC190 2 253 - 254 SIC190 INDUSTRY CODE INDUSTRY CODE SIC JOB1 1990 15092 INDUSTRY CODE 4411306 15092 01 AGRICULTURE 2897 483900 15092 44411306 02 FORESTRY 512 85463 667 5542 04 METAL MINES 370 49255 370 49255 06 NON-METAL MINES 74 9722 07 QUARRIES AND SAND PITS 34 9522 08 SERVICES INCIDENTAL TO MINING 206 38112 09 <td>JOB</td> <td>DENTIFICATION</td> <td></td>	JOB	DENTIFICATION	
1398843 THIS CODE UNIQUELY IDENTIFIES EACH JOB (UP TO 15 JOBS) THAT THE PERSON HAD DURING THE CALENDAR YEAR. THESE CODES WERE ASSIGNED TO JOBS AT THE TIME OF THE INTERVIEW. JOBS ARE NOT IN JOB ID SEQUENCE ON THE FILE, HOWEVER, BECAUSE SOME JOBS HAD TO BE DOPPED DURING PROCESSING AND THEN RESTORED. JOBS ARE THEREFORE NOT IN JOB ID SEQUENCE BUT IN JOB START DATE. IF TWO JOBS STARTED ON THE SAME DATE AND THEY ARE SORTED ACCORDING TO WHICH ONE ENDED FIRST DURING THE CALENDAR YEAR. JOBS ARE DEFINED IN TERMS OF USUAL DUTIES PERFORMED AT A USUAL WAGE OR SALARY. A JOB COULD BE HELD FOR AS LITTLE AS ONE DAY TO BE COUNTED. XX166 SIC190 2 253 - 254 SIC190 INDUSTRY CODE SIC JOB1 1990 INDUSTRY CODE XXX BLANK DID NOT WORK IN 1990 4411306 1 AGRICULTURE 483900 2 FORESTRY 512 5442 4411306 567 55422 4 METAL MINES 74 9722 7 QUARRIES AND SAND PITS 34 9522 96 NON-METAL MINES 74 9722 77 QUARRIES AND SAND PITS 34 9522 97 96 NON-METAL MINES 74 9522 98 SERVICES INCIDENTAL TO MINING 38112 99 FOOD AND BEVERAGE INDUSTRIES 11445 298669 10 TOBACCO PRODUCTS 12 6767 11 RUBBER AND PLASTICS PRODUCTS 22	ххх		15092
CALENDAR YEAR. THESE CODES WERE ASSIGNED TO JOBS ÅT THE TIME OF THE INTERVIEW. JOBS ARE NOT IN JOB ID SEQUENCE ON THE FILE, HOWEVER, BECAUSE SOME JOBS HAD TO BE DROPPED DURING PROCESSING AND THEN RESTORED. JOBS ARE THEREFORE NOT IN JOB ID SEQUENCE BUT IN JOB START DATE. IF TWO JOBS STARTED ON THE SAME DATE AND THEY ARE SORTED ACCORDING TO WHICH ONE ENDED FIRST DURING THE CALENDAR YEAR. JOBS ARE DEFINED IN TERMS OF USUAL DUTIES PERFORMED AT A USUAL WAGE OR SALARY. A JOB COULD BE HELD FOR AS LITTLE AS ONE DAY TO BE COUNTED. VX166 SIC190 2 253 - 254 <i>SIC190 INDUSTRY CODE SIC JOB1 1990</i> INDUSTRY CODE VX166 SIC190 CODE SIC JOB1 1990 INDUSTRY CODE VX166 SIC190 TWORK IN 1990 4411306 1 AGRICULTURE 483900 2 FORESTRY 85463 3 FISHING AND TRAPPING 567 56422 04 METAL MINES 67017 05 MINERAL FUELS 370 49255 06 NON-METAL MINES 74 9722 07 QUARRIES AND SAND PITS 34 9522 08 SERVICES INCIDENTAL TO MINING 206 38112 09 FOOD AND BEVERAGE INDUSTRIES 1445 298669 10 TOBACCO PRODUCTS 12 6767 11 RUBBER AND PLASTICS PRODUCTS 230	ууу		47924
INDUSTRY CODExxxBLANK DID NOT WORK IN 1990 441130615092 441130601AGRICULTURE 483900289702FORESTRY 8546351203FISHING AND TRAPPING 5542256704METAL MINES 6701733105MINERAL FUELS 4925537006NON-METAL MINES74972206NON-METAL MINES07QUARRIES AND SAND PITS3408SERVICES INCIDENTAL TO MINING 3811220609FOOD AND BEVERAGE INDUSTRIES 298669144510TOBACCO PRODUCTS1211RUBBER AND PLASTICS PRODUCTS230	ARE NO DURIN JOB ST WHICH DUTIES DAY TO	OT IN JOB ID SEQUENCE ON THE FILE, HOWEVER, BECAUSE SOME J G PROCESSING AND THEN RESTORED. JOBS ARE THEREFORE NOT "ART DATE. IF TWO JOBS STARTED ON THE SAME DATE AND THEY A I ONE ENDED FIRST DURING THE CALENDAR YEAR. JOBS ARE DEFIN & PERFORMED AT A USUAL WAGE OR SALARY. A JOB COULD BE HEL D BE COUNTED.	OBS HAD TO BE DROPPED IN JOB ID SEQUENCE BUT IN RE SORTED ACCORDING TO ED IN TERMS OF USUAL
xxx BLANK DID NOT WORK IN 1990 15092 4411306 2897 01 AGRICULTURE 2897 483900 512 02 FORESTRY 512 85463 567 03 FISHING AND TRAPPING 567 55422 567 04 METAL MINES 331 67017 370 05 MINERAL FUELS 370 49255 370 06 NON-METAL MINES 74 9722 07 QUARRIES AND SAND PITS 34 9522 08 SERVICES INCIDENTAL TO MINING 206 38112 09 FOOD AND BEVERAGE INDUSTRIES 1445 298669 10 TOBACCO PRODUCTS 12 6767 11 RUBBER AND PLASTICS PRODUCTS 230 230			
4411306 2897 01 AGRICULTURE 483900 2897 02 FORESTRY 85463 512 03 FISHING AND TRAPPING 55422 567 04 METAL MINES 67017 331 05 MINERAL FUELS 49255 370 06 NON-METAL MINES 74 9722 07 QUARRIES AND SAND PITS 34 9522 08 SERVICES INCIDENTAL TO MINING 38112 206 206 09 FOOD AND BEVERAGE INDUSTRIES 298669 1445 207 10 TOBACCO PRODUCTS 12 6767 11 RUBBER AND PLASTICS PRODUCTS 230 230	INDU	STRY CODE	
483900 02 FORESTRY 85463 512 03 FISHING AND TRAPPING 55422 567 04 METAL MINES 67017 331 05 MINERAL FUELS 49255 370 06 NON-METAL MINES 74 9722 07 QUARRIES AND SAND PITS 34 9522 08 SERVICES INCIDENTAL TO MINING 38112 206 1445 09 FOOD AND BEVERAGE INDUSTRIES 298669 1445 145 10 TOBACCO PRODUCTS 12 6767 11 RUBBER AND PLASTICS PRODUCTS 230 10	ххх		15092
85463 567 03 FISHING AND TRAPPING 55422 567 04 METAL MINES 67017 331 05 MINERAL FUELS 49255 370 06 NON-METAL MINES 74 9722 07 QUARRIES AND SAND PITS 08 SERVICES INCIDENTAL TO MINING 38112 206 09 FOOD AND BEVERAGE INDUSTRIES 10 TOBACCO PRODUCTS 11 RUBBER AND PLASTICS PRODUCTS	01		2897
55422METAL MINES33104METAL MINES331670175MINERAL FUELS05MINERAL FUELS3704925574972206NON-METAL MINES7407QUARRIES AND SAND PITS3408SERVICES INCIDENTAL TO MINING 3811220609FOOD AND BEVERAGE INDUSTRIES 298669144510TOBACCO PRODUCTS1211RUBBER AND PLASTICS PRODUCTS230		85463	512
670176701705MINERAL FUELS 4925537006NON-METAL MINES7407QUARRIES AND SAND PITS3408SERVICES INCIDENTAL TO MINING 3811220609FOOD AND BEVERAGE INDUSTRIES 298669144510TOBACCO PRODUCTS1211RUBBER AND PLASTICS PRODUCTS230		55422	
49255 06 NON-METAL MINES 74 9722 07 QUARRIES AND SAND PITS 34 9522 08 SERVICES INCIDENTAL TO MINING 38112 206 206 09 FOOD AND BEVERAGE INDUSTRIES 298669 1445 2 10 TOBACCO PRODUCTS 12 6767 11 RUBBER AND PLASTICS PRODUCTS 230 230		67017	
07QUARRIES AND SAND PITS34952208SERVICES INCIDENTAL TO MINING 3811220620609FOOD AND BEVERAGE INDUSTRIES 2986691445144510TOBACCO PRODUCTS12676711RUBBER AND PLASTICS PRODUCTS230230		49255	
08SERVICES INCIDENTAL TO MINING 3811220609FOOD AND BEVERAGE INDUSTRIES 298669144510TOBACCO PRODUCTS1211RUBBER AND PLASTICS PRODUCTS230			
381129FOOD AND BEVERAGE INDUSTRIES144509FOOD AND BEVERAGE INDUSTRIES144529866910TOBACCO PRODUCTS1210TOBACCO PRODUCTS12676711RUBBER AND PLASTICS PRODUCTS230	-		
29866910TOBACCO PRODUCTS12676711RUBBER AND PLASTICS PRODUCTS230		38112	
11 RUBBER AND PLASTICS PRODUCTS230		298669	
37033		RUBBER AND PLASTICS PRODUCTS	
12 LEATHER INDUSTRIES42	12		42

13	26495 TEXTILE INDUSTRIES AND KNITTING MILLS	148
15	67398 CLOTHING INDUSTRIES 150959	253
16	WOOD INDUSTRIES 158285	595
17	FURNITURE AND FIXTURE INDUSTRIES 76153	148
18	PAPER AND ALLIED INDUSTRIES	586
19	PRINTING-PUBLISHING AND ALLIED INDUSTRIES 185658	447
20	PRIMARY METAL INDUSTRIES 126619	330
21	METAL FABRICATING INDUSTRIES 173016	371
22	MACHINERY INDUSTRIES 77473	218
23	TRANSPORTATION EQUIPMENT INDUSTRIES 239152	590
24	ELECTRICAL PRODUCTS INDUSTRIES 149676	278
25	NON-METALLIC MINERAL PRODUCTS INDUSTRIES 68798	198
26	PETROLEUM AND COAL PRODUCTS INDUSTRIES 26805	106
27	CHEMICAL AND CHEMICAL PRODUCTS INDUSTRIES 103280	219
28	MISCELLANEOUS MANUFACTURING INDUSTRIES 81460	199
29	GENERAL CONTRACTORS 343765	1279
30	SPECIAL-TRADES CONTRACTORS 538064	1856
31	TRANSPORTATION 536472	1889
32	STORAGE 20749	69
33	COMMUNICATION 299643	935
34	ELECTRIC POWER, GAS AND WATER UTILITIES 146263	527
35	WHOLESALE TRADE 589247	1863
36	RETAIL TRADE 1897575	6471
37	FINANCE INDUSTRIES 348413	941
38	INSURANCE CARRIERS 134652	358
39	INSURANCE AGENCIES AND REAL ESTATE INDUSTRIES 244424	765
40	EDUCATION AND RELATED SERVICES 907936	3300
41	HEALTH AND WELFARE SERVICES 1225281	4272

42	RELIGIOUS ORGANIZATIONS 72557	271
43	AMUSEMENT AND RECREATION SERVICES 238154	691
44	SERVICES TO BUSINESS MANAGEMENT 760488	1894
45	PERSONAL SERVICES 383767	1441
46	ACCOMMODATION AND FOOD SERVICES 922036	3225
47	MISCELLANEOUS SERVICES 390746	1201
48	FEDERAL ADMINISTRATION 331796	1050
49	PROVINCIAL ADMINISTRATION 268382	1153
50	LOCAL ADMINISTRATION 311943	1030
51	OTHER GOVERNMENT OFFICES	2 132
52	SERVICES INCIDENTAL TO CONSTRUCTION 13124	35
/x167 SOC19	SOC190 2 255 - 256 90 OCCUPATION CODE SOC JOB1 1990	
000	UPATION CODE	
ххх	BLANK DID NOT WORK IN 1990 4411306	15092
01	OFFICIALS AND ADMINISTRATORS, GOV'T. 65036	245
02	OTHER MANAGERS AND ADMINISTRATORS 1055268	3285
03	MANAGEMENT AND ADMINISTRATION RELATED 470824	1288
04	PHYSICAL, LIFE SCIENCE 92390	309
05	MATHS, STATS, SYSTEMS ANALYSIS AND RELATED 128633	286
06	ARCHITECTS AND ENGINEERS 155415	413
07	ARCHITECTURE AND ENGINEERING RELATED 115483	339
08	SOCIAL SCIENCE AND RELATED 263607	836
09	RELIGION 30496	131

11	ELEMENTARY, SECONDARY AND RELATED 385281	1475
12	OTHER TEACHING AND RELATED 131949	470
13	HEALTH DIAGNOSING AND TREATING 84610	225
14	NURSING, THERAPY AND RELATED 428910	1586
15	MEDICINE AND HEALTH RELATED 128751	450
16	ARTISTIC AND RECREATION 321175	846
17	STENOGRAPHIC AND TYPING 518132	1625
18	BOOKKEEPING, ACCOUNT-RECORDING AND RELATED 645593	2217
19	OFFICE MACHINE AND EDP OPERATORS 157218	364
20	MATERIAL RECORDING, SCHEDULING AND DISTRIBUTION 234859	576
21	RECEPTION, INFO. MAIL AND MESSAGE DISTRIBUTION 272423	811
22	LIBRARY, FILE., CORRES., OTHER CLERICAL DUTIES 501725	1529
23	SALES, COMMODITIES 1095852	3652
24	SALES, SERVICES AND OTHER SALES 236700	730
25	PROTECTIVE SERVICES 239307	773
26	FOOD AND BEVERAGE PREPARATION; LODGING AND ACCOM. 828028	2944
27	PERSONAL, APPAREL AND FURNISHING SERVICE 467349	1798
28	OTHER SERVICE OCCUPATIONS 469554	1668
29	FARMERS AND FARM MANAGEMENT 262349	1675
30	OTHER FARMING, HORTICULTURE AND ANIMAL HUSBANDRY 251464	1277
31	FISHING, HUNTING, TRAPPING AND RELATED 51336	553
32	FORRESTRY AND LOGGING 75615	451
33	MINING AND QUARRYING-INCLUDING GAS AND OIL FIELD 58295	366
34	FOOD, BEVERAGE AND RELATED PROCESSING 191941	1016
35	OTHER PROCESSING OCCUPATIONS 251159	815
36	METAL SHAPING AND FORMING OCCUPATIONS 140132	460
37	OTHER MACHINING OCCUPATIONS 110034	294
38	METAL PRODUCTS, N.E.C. 154445	347
39	ELECTRICAL, ELECTRONICS AND RELATED EQUIPMENT	434

	159412		
40	TEXTILES, FURS AND LEATHER GOODS 179965	375	
41	WOOD PRODUCTS, RUBBER, PLASTICS AND OTHER RELATED 226212	596	
42	MECHANICS AND REPAIRMEN, EXCEPT ELECTRICAL 381967	1427	
43	EXCAVATING, GRADING, PAVING AND RELATED 133957	604	
44	ELECTRICAL POWER, LIGHTING AND WIRE COMM. 135186	477	
45	OTHER CONSTRUCTION TRADES 596903	2181	
46	MOTOR TRANSPORT OPERATORS 427727	1565	
47	OTHER TRANSPORTATION OPERATORS 65618	319	
48	MATERIAL HANDLING 337894	1065	
49	OTHER CRAFTS AND EQUIPMENT OPERATORS 176048	506	
50	OTHER OCCUPATIONS, N.E.C. 10671	20	
COLLE SERVIO RESPO 1980 S THIS F PERMI	ACH JOB HELD BY A RESPONDENT IN 1988, 1989, OR 1990 THE LMAS QUESTION CTED INFORMATION ON THE NAME OF THE EMPLOYER, THE KIND OF BUSINES CE THE EMPLOYER WAS IN, THE KIND OF WORK DONE AND THE USUAL DUTIES ONSIBILITIES OF THE RESPONDENT JOB. THIS INFORMATION WAS USED TO AS TANDARD INDUSTRIAL CODE AND A FOUR-DIGIT 1980 STANDARD OCCUPATION ILE THE CODES WERE COLLAPSED TO 52 AND 49 GROUPS RESPECTIVELY. IF S TS DETAILED CUSTOM TABULATIONS MAY BE OBTAINED FROM STATISTICS CA	S, INDUS OR SIGN THI NAL COD SAMPLE	REE-DIGIT E. ON SIZE
vx168	Q15COW1 1 257 - 257 DW1 CLASS OF WORKER JOB1 1990		
	SS OF WORKER		
XXX	BLANK DID NOT WORK IN 1990 4411306	1509	2
1	PAID WORKER 11984449	40065	
2	UNPAID FAMILY WORKER	455	90519
3	INCORPORATED BUSINESS - WITH PAID HELP 446309	1470	
4	INCORPORATED BUSINESS - NO PAID HELP	346	

4 INCORPORATED BUSINESS - NO PAID HELP 118747

- 5 NOT INCORPORATED BUSINESS WITH PAID HELP 1296 325675 6 NOT INCORPORATED BUSINESS - NO PAID HELP 4251 1010594
- 9 SELF-EMPLOYED, NOT SPECIFIED

WORKERS ARE GROUPED INTO TWO BROAD GROUPS, THOSE WORKING FOR OTHERS (PAID WORKERS) AND THOSE WHO WORK FOR THEMSELVES (SELF-EMPLOYED). MANY DATA ITEMS ARE ONLY AVAILABLE FOR PAID-WORKER JOBS (E.G. WAGES, HOURS, FIRM SIZE) CAUTION: SELF-EMPLOYED WORKERS IN INCORPORATED BUSINESS ARE CONSIDERED PAID WORKERS IN THE LABOUR FORCE SURVEY, IN THE LMA THEY ARE SELF- EMPLOYED. PAY INCLUDES CASH PAYMENT AND PAYMENT IN KIND WHETHER OR NOT THE PAYMENT WAS RECEIVED IN THE YEAR THE DUTIES

41

WERE PERFORMED. SELF EMPLOYED - A VARIETY OF DUTIES HELD UNDER THE SAME COMPANY NAME WOULD COUNT AS ONE EMPLOYER. FOR SELF-EMPLOYED PERSONS WITH MORE THAN ONE BUSINESS, EACH BUSINESS WAS TREATED AS A SEPARATE EMPLOYER.

53 W	LFS19001 2 258 - 259 001 JOB STATUS JOB1 1990 EEK LABOUR FORCE STATUS OF JOB 1 WEEK 1 ENDS JRDAY IN 1990. WEEK 53 STARTS ON THE LAST SUNDA		ST
xxx	BLANK 4411306	15092	2
00	RESPONDENT DID NOT HOLD JOB THIS WEEK 1555246	5819	
01	WORKING 11914988	39642	
13	E GOING TO SCHOOL 115889	445	
16	H LABOUR DISPUTE	37	1964
17	J UNPAID OR PARTIALLY PAID VACATION 11541	50	
21	F TEMPORARY LAYOFF DUE TO SEASONAL CONDITIONS 191319	1098	
22	G TEMPORARY LAYOFF DUE TO NON-SEASON CONDITION 79952	340	
25	M AN ON-CALL ARRANGEMENT 21433	102	
41	L FOUND A NEW JOB	40	9822
42	N OTHER 20464	111	
51	A OWN ILLNESS 27848	105	
52	BACCIDENT	25	7704
53	C PREGNANCY 24559	76	
54	D PERSONAL OR FAMILY RESPONSIBILITIES	29	5444
55	I FULLY PAID VACATION	2	286
56	K FULLY PAID EDUCATION LEAVE	3	383
OB FO	NCORPORATES Q125 THIS VARIABLE INDICATES WHETHER THE RESPO OR THIS WEEK OR THE REASON FOR NOT WORKING. 53 WEEK LABOUR 01 CORRESPONDS TO WEEK 4644. WEEK 53 STARTS ON THE LAST SUN S ARE COMPARABLE FOR 1988, 1989 AND 1990.	FORCE STATUS	FOR 1990
<mark>x170</mark> LFS19	LFS19002 2 260 - 261 002 JOB STATUS JOB1 1990		
	EEK LABOUR FORCE STATUS OF JOB 1 WEEK 1 ENDS JRDAY IN 1990. WEEK 53 STARTS ON THE LAST SUNDA		ST
xxx	BLANK 4411306	15092	2
00	RESPONDENT DID NOT HOLD JOB THIS WEEK 1580164	5915	
01	WORKING 11910044	39629	

13 E GOING TO SCHOOL

	117908		
	H LABOUR DISPUTE	36	1937
17 、	J UNPAID OR PARTIALLY PAID VACATION	34	8433
	F TEMPORARY LAYOFF DUE TO SEASONAL CONDITIONS 178997	1059	
	G TEMPORARY LAYOFF DUE TO NON-SEASON CONDITION 68926	308	
	M AN ON-CALL ARRANGEMENT 20365	95	
41 l	_ FOUND A NEW JOB	40	9822
	N OTHER 16943	101	
-	A OWN ILLNESS 32403	122	
52 E	B ACCIDENT	26	9026
	C PREGNANCY 26246	73	
54 [D PERSONAL OR FAMILY RESPONSIBILITIES	33	7045
	FULLY PAID VACATION	2	286
56 I	K FULLY PAID EDUCATION LEAVE	2	298
171	ARE COMPARABLE FOR 1988, 1989 AND 1990. LFS19003 2 262 - 263 03 JOB STATUS JOB1 1990 1990		
71 51900	LFS19003 2 262 - 263		ST
ALUES 71 -S1900 3 WE ATUI	LFS19003 2 262 - 263 03 JOB STATUS JOB1 1990 EK LABOUR FORCE STATUS OF JOB 1 WEEK 1 ENDS ON TH		
71 	LFS19003 2 262 - 263 03 JOB STATUS JOB1 1990 EEK LABOUR FORCE STATUS OF JOB 1 WEEK 1 ENDS ON TH RDAY IN 1990. WEEK 53 STARTS ON THE LAST SUNDAY IN 1 BLANK	990.	
71 71 551900 3 WE ATUI xxx 00 F	LFS19003 2 262 - 263 03 JOB STATUS JOB1 1990 EK LABOUR FORCE STATUS OF JOB 1 WEEK 1 ENDS ON TH RDAY IN 1990. WEEK 53 STARTS ON THE LAST SUNDAY IN 1 BLANK 4411306 RESPONDENT DID NOT HOLD JOB THIS WEEK	1 990. 15092	
71 71 71 71 71 71 71 71 71 71	LFS19003 2 262 - 263 03 JOB STATUS JOB1 1990 EK LABOUR FORCE STATUS OF JOB 1 WEEK 1 ENDS ON TH RDAY IN 1990. WEEK 53 STARTS ON THE LAST SUNDAY IN 1 BLANK 4411306 RESPONDENT DID NOT HOLD JOB THIS WEEK 1584236 WORKING	15092 5895	
71 -51900 3 WE ATUI xxx 00 F 01 V 13 F	LFS19003 2 262 - 263 03 JOB STATUS JOB1 1990 EK LABOUR FORCE STATUS OF JOB 1 WEEK 1 ENDS ON TH RDAY IN 1990. WEEK 53 STARTS ON THE LAST SUNDAY IN 1 BLANK 4411306 RESPONDENT DID NOT HOLD JOB THIS WEEK 1584236 WORKING 11912875 E GOING TO SCHOOL	1990. 15092 5895 39699 447 22	
IUES 71	LFS19003 2 262 - 263 03 JOB STATUS JOB1 1990 EK LABOUR FORCE STATUS OF JOB 1 WEEK 1 ENDS ON TH RDAY IN 1990. WEEK 53 STARTS ON THE LAST SUNDAY IN 1 BLANK 4411306 RESPONDENT DID NOT HOLD JOB THIS WEEK 1584236 WORKING 11912875 E GOING TO SCHOOL 116225	1990. 15092 5895 39699 447	
71 -51900 3 WE ATUI 21 F	LFS19003 2 262 - 263 03 JOB STATUS JOB1 1990 EK LABOUR FORCE STATUS OF JOB 1 WEEK 1 ENDS ON TH RDAY IN 1990. WEEK 53 STARTS ON THE LAST SUNDAY IN 1 BLANK 4411306 RESPONDENT DID NOT HOLD JOB THIS WEEK 1584236 WORKING 11912875 E GOING TO SCHOOL 116225 H LABOUR DISPUTE J UNPAID OR PARTIALLY PAID VACATION 10033 F TEMPORARY LAYOFF DUE TO SEASONAL CONDITIONS 175562	1990. 15092 5895 39699 447 22 34 1047	
IUES 71 531900 3 WE ATUI 00 F 01 N 13 F 16 F 17 S 21 F 22 0	LFS19003 2 262 - 263 03 JOB STATUS JOB1 1990 EEK LABOUR FORCE STATUS OF JOB 1 WEEK 1 ENDS ON TH RDAY IN 1990. WEEK 53 STARTS ON THE LAST SUNDAY IN 1 BLANK 4411306 RESPONDENT DID NOT HOLD JOB THIS WEEK 1584236 WORKING 11912875 E GOING TO SCHOOL 116225 H LABOUR DISPUTE J UNPAID OR PARTIALLY PAID VACATION 10033 F TEMPORARY LAYOFF DUE TO SEASONAL CONDITIONS 175562 G TEMPORARY LAYOFF DUE TO NON-SEASON CONDITION 63476	1990. 15092 5895 39699 447 22 34 1047 288	
IUUES 71 531900 3 WE ATUI XXX 00 13 16 17 21 22 25	LFS19003 2 262 - 263 03 JOB STATUS JOB1 1990 EEK LABOUR FORCE STATUS OF JOB 1 WEEK 1 ENDS ON TH RDAY IN 1990. WEEK 53 STARTS ON THE LAST SUNDAY IN 1 BLANK 4411306 RESPONDENT DID NOT HOLD JOB THIS WEEK 1584236 WORKING 11912875 E GOING TO SCHOOL 116225 H LABOUR DISPUTE J UNPAID OR PARTIALLY PAID VACATION 10033 F TEMPORARY LAYOFF DUE TO SEASONAL CONDITIONS 175562 G TEMPORARY LAYOFF DUE TO NON-SEASON CONDITION 63476 M AN ON-CALL ARRANGEMENT 19802	1990. 15092 5895 39699 447 22 34 1047 288 92	1471
LUES 71 5 1900 3 WE ATUE 13 E 16 F 17 5 21 F 22 0 25 F 41 L	LFS19003 2 262 - 263 03 JOB STATUS JOB1 1990 EEK LABOUR FORCE STATUS OF JOB 1 WEEK 1 ENDS ON TH RDAY IN 1990. WEEK 53 STARTS ON THE LAST SUNDAY IN 1 BLANK 4411306 RESPONDENT DID NOT HOLD JOB THIS WEEK 1584236 WORKING 11912875 E GOING TO SCHOOL 116225 H LABOUR DISPUTE J UNPAID OR PARTIALLY PAID VACATION 10033 F TEMPORARY LAYOFF DUE TO SEASONAL CONDITIONS 175562 G TEMPORARY LAYOFF DUE TO NON-SEASON CONDITION 63476 M AN ON-CALL ARRANGEMENT 19802 - FOUND A NEW JOB	1990. 15092 5895 39699 447 22 34 1047 288 92 38	
IUES 71	LFS19003 2 262 - 263 03 JOB STATUS JOB1 1990 EEK LABOUR FORCE STATUS OF JOB 1 WEEK 1 ENDS ON TH RDAY IN 1990. WEEK 53 STARTS ON THE LAST SUNDAY IN 1 BLANK 4411306 RESPONDENT DID NOT HOLD JOB THIS WEEK 1584236 WORKING 11912875 E GOING TO SCHOOL 116225 H LABOUR DISPUTE J UNPAID OR PARTIALLY PAID VACATION 10033 F TEMPORARY LAYOFF DUE TO SEASONAL CONDITIONS 175562 G TEMPORARY LAYOFF DUE TO NON-SEASON CONDITION 63476 M AN ON-CALL ARRANGEMENT 19802 - FOUND A NEW JOB N OTHER 16419	1990. 15092 5895 39699 447 22 34 1047 288 92 38 92 38 95	1471
LUES 71 51900 3 WE ATUI 23 F 10 F 13 F 16 F 17 S 21 F 22 C 25 F 41 F 42 F 41 F	LFS19003 2 262 - 263 03 JOB STATUS JOB1 1990 EEK LABOUR FORCE STATUS OF JOB 1 WEEK 1 ENDS ON TH RDAY IN 1990. WEEK 53 STARTS ON THE LAST SUNDAY IN 1 BLANK 4411306 RESPONDENT DID NOT HOLD JOB THIS WEEK 1584236 WORKING 11912875 E GOING TO SCHOOL 116225 H LABOUR DISPUTE J UNPAID OR PARTIALLY PAID VACATION 10033 F TEMPORARY LAYOFF DUE TO SEASONAL CONDITIONS 175562 G TEMPORARY LAYOFF DUE TO NON-SEASON CONDITION 63476 M AN ON-CALL ARRANGEMENT 19802 - FOUND A NEW JOB N OTHER	1990. 15092 5895 39699 447 22 34 1047 288 92 38	1471

53	C PREGNANCY 25768	71	
54	D PERSONAL OR FAMILY RESPONSIBILITIES	36	7804
55	I FULLY PAID VACATION	1	166
56	K FULLY PAID EDUCATION LEAVE	2	298

ALSO INCORPORATES Q125 THIS VARIABLE INDICATES WHETHER THE RESPONDENT WORKED THIS JOB FOR THIS WEEK OR THE REASON FOR NOT WORKING. 53 WEEK LABOUR FORCE STATUS FOR 1990 WEEK 01 CORRESPONDS TO WEEK 4644. WEEK 53 STARTS ON THE LAST SUNDAY IN 1990.(WK 4696) VALUES ARE COMPARABLE FOR 1988, 1989 AND 1990.

vx172 LFS19004 2 264 - 265

LFS19004 JOB STATUS JOB1 1990

53 WEEK LABOUR FORCE STATUS OF JOB 1 WEEK 1 ENDS ON THE FIRST SATURDAY IN 1990. WEEK 53 STARTS ON THE LAST SUNDAY IN 1990.

xxx	BLANK 4411306	15092	
00	RESPONDENT DID NOT HOLD JOB THIS WEEK 1649068	6118	
01	WORKING 11844502	39498	
13	E GOING TO SCHOOL 116629	449	
16	H LABOUR DISPUTE	11	967
17	J UNPAID OR PARTIALLY PAID VACATION 10331	33	
21	F TEMPORARY LAYOFF DUE TO SEASONAL CONDITIONS 179702	1044	
22	G TEMPORARY LAYOFF DUE TO NON-SEASON CONDITION 64189	287	
25	M AN ON-CALL ARRANGEMENT 19005	90	
41	L FOUND A NEW JOB	38	8000
42	N OTHER 15885	93	
51	A OWN ILLNESS 34441	124	
52	B ACCIDENT 10370	28	
53	C PREGNANCY 27379	73	
54	D PERSONAL OR FAMILY RESPONSIBILITIES	35	7910
55	I FULLY PAID VACATION	1	166
56	K FULLY PAID EDUCATION LEAVE	2	298

ALSO INCORPORATES Q125 THIS VARIABLE INDICATES WHETHER THE RESPONDENT WORKED THIS JOB FOR THIS WEEK OR THE REASON FOR NOT WORKING. 53 WEEK LABOUR FORCE STATUS FOR 1990 WEEK 01 CORRESPONDS TO WEEK 4644. WEEK 53 STARTS ON THE LAST SUNDAY IN 1990.(WK 4696) VALUES ARE COMPARABLE FOR 1988, 1989 AND 1990.

vx173 LFS19005 2 266 - 267 LFS19005 JOB STATUS JOB1 1990

53 WEEK LABOUR FORCE STATUS OF JOB 1 WEEK 1 ENDS ON THE FIRST SATURDAY IN 1990. WEEK 53 STARTS ON THE LAST SUNDAY IN 1990.

xxx	BLANK 4411306	15092	
00	RESPONDENT DID NOT HOLD JOB THIS WEEK 1617357	5992	
01	WORKING 11892421	39713	
13	E GOING TO SCHOOL 116754	445	
16	H LABOUR DISPUTE	11	967
17	J UNPAID OR PARTIALLY PAID VACATION	29	9829
21	F TEMPORARY LAYOFF DUE TO SEASONAL CONDITIONS 173304	1009	
22	G TEMPORARY LAYOFF DUE TO NON-SEASON CONDITION 58961	266	
25	M AN ON-CALL ARRANGEMENT 17627	82	
41	L FOUND A NEW JOB	37	7872
42	N OTHER 14933	89	
51	A OWN ILLNESS 34156	117	
52	BACCIDENT	24	9288
53	C PREGNANCY 27907	74	
54	D PERSONAL OR FAMILY RESPONSIBILITIES	33	7002
55	I FULLY PAID VACATION	1	166
56	K FULLY PAID EDUCATION LEAVE	2	298

ALSO INCORPORATES Q125 THIS VARIABLE INDICATES WHETHER THE RESPONDENT WORKED THIS JOB FOR THIS WEEK OR THE REASON FOR NOT WORKING. 53 WEEK LABOUR FORCE STATUS FOR 1990 WEEK 01 CORRESPONDS TO WEEK 4644. WEEK 53 STARTS ON THE LAST SUNDAY IN 1990.(WK 4696) VALUES ARE COMPARABLE FOR 1988, 1989 AND 1990.

vx174 LFS19006 2 268 - 269

LFS19006 JOB STATUS JOB1 1990

53 WEEK LABOUR FORCE STATUS OF JOB 1 WEEK 1 ENDS ON THE FIRST SATURDAY IN 1990. WEEK 53 STARTS ON THE LAST SUNDAY IN 1990.

xxx	BLANK 4411306	15092	
00	RESPONDENT DID NOT HOLD JOB THIS WEEK 1736097	6361	
01	WORKING 11743497	39237	
13	E GOING TO SCHOOL 116290	445	
16	H LABOUR DISPUTE	13	1192
17	J UNPAID OR PARTIALLY PAID VACATION 11797	34	
21	F TEMPORARY LAYOFF DUE TO SEASONAL CONDITIONS 176110	1024	
22	G TEMPORARY LAYOFF DUE TO NON-SEASON CONDITION	292	

	62938		
25	M AN ON-CALL ARRANGEMENT 17026	82	
41	L FOUND A NEW JOB	39	9151
42	N OTHER 17370	97	
51	A OWN ILLNESS 45396	146	
52	B ACCIDENT 10461	28	
53	C PREGNANCY 33729	87	
54	D PERSONAL OR FAMILY RESPONSIBILITIES	36	7325
55	I FULLY PAID VACATION	1	166
56	K FULLY PAID EDUCATION LEAVE	2	298

ALSO INCORPORATES Q125 THIS VARIABLE INDICATES WHETHER THE RESPONDENT WORKED THIS JOB FOR THIS WEEK OR THE REASON FOR NOT WORKING. 53 WEEK LABOUR FORCE STATUS FOR 1990 WEEK 01 CORRESPONDS TO WEEK 4644. WEEK 53 STARTS ON THE LAST SUNDAY IN 1990.(WK 4696) VALUES ARE COMPARABLE FOR 1988, 1989 AND 1990.

vx175 LFS19007 2 270 - 271 LFS19007 JOB STATUS JOB1 1990

53 WEEK LABOUR FORCE STATUS OF JOB 1 WEEK 1 ENDS ON THE FIRST SATURDAY IN 1990. WEEK 53 STARTS ON THE LAST SUNDAY IN 1990.

~~~	BLANK	15092	
~~/	4411306	15092	
00	RESPONDENT DID NOT HOLD JOB THIS WEEK 1718355	6320	
01	WORKING 11771048	39305	
13	E GOING TO SCHOOL 116346	443	
16	H LABOUR DISPUTE	8	839
17	J UNPAID OR PARTIALLY PAID VACATION 11220	32	
21	F TEMPORARY LAYOFF DUE TO SEASONAL CONDITIONS 174583	1018	
22	G TEMPORARY LAYOFF DUE TO NON-SEASON CONDITION 60665	283	
25	M AN ON-CALL ARRANGEMENT 17023	82	
41	L FOUND A NEW JOB	37	8242
42	N OTHER 17675	96	
51	A OWN ILLNESS 42510	145	
52	B ACCIDENT	27	8173
53	C PREGNANCY 34417	89	
54	D PERSONAL OR FAMILY RESPONSIBILITIES	36	7283
55	I FULLY PAID VACATION	1	166
56	K FULLY PAID EDUCATION LEAVE	2	298

JOB FO WEEK	NCORPORATES Q125 THIS VARIABLE INDICATES WHETHER THE RESPON OR THIS WEEK OR THE REASON FOR NOT WORKING. 53 WEEK LABOUR FO 01 CORRESPONDS TO WEEK 4644. WEEK 53 STARTS ON THE LAST SUND/ S ARE COMPARABLE FOR 1988, 1989 AND 1990.	ORCE STATUS	FOR 1990
vx176	LFS19008 2 272 - 273		
LFS19	008 JOB STATUS JOB1 1990		
	EEK LABOUR FORCE STATUS OF JOB 1 WEEK 1 ENDS C IRDAY IN 1990. WEEK 53 STARTS ON THE LAST SUNDAY		ST
ххх	BLANK 4411306	15092	
00	RESPONDENT DID NOT HOLD JOB THIS WEEK 1758981	6472	
-	WORKING 11720633	39113	
13	E GOING TO SCHOOL 117134	444	
	H LABOUR DISPUTE	8	1238
	J UNPAID OR PARTIALLY PAID VACATION 11212	33	
	F TEMPORARY LAYOFF DUE TO SEASONAL CONDITIONS 177311	1030	
	G TEMPORARY LAYOFF DUE TO NON-SEASON CONDITION 61797	290	
-	M AN ON-CALL ARRANGEMENT 16373	81	
	L FOUND A NEW JOB	36	7719
	N OTHER 17760	97	
	A OWN ILLNESS 43118	153	
	BACCIDENT	29	8498
53	C PREGNANCY 37452	95	
54	D PERSONAL OR FAMILY RESPONSIBILITIES	40	9152
	I FULLY PAID VACATION	1	166
56	K FULLY PAID EDUCATION LEAVE	2	298
JOB FO WEEK	NCORPORATES Q125 THIS VARIABLE INDICATES WHETHER THE RESPON OR THIS WEEK OR THE REASON FOR NOT WORKING. 53 WEEK LABOUR FO 01 CORRESPONDS TO WEEK 4644. WEEK 53 STARTS ON THE LAST SUND/ S ARE COMPARABLE FOR 1988, 1989 AND 1990.	ORCE STATUS	FOR 1990
vx177 <i>LF</i> S19	LFS19009 <b>2 274 - 275</b> 009 JOB STATUS JOB1 1990		
	EEK LABOUR FORCE STATUS OF JOB 1 WEEK 1 ENDS C IRDAY IN 1990. WEEK 53 STARTS ON THE LAST SUNDAY		ST
ххх	BLANK 4411306	15092	
00	RESPONDENT DID NOT HOLD JOB THIS WEEK 1720222	6327	
01	WORKING 11784991	39342	

13	E GOING TO SCHOOL 115711	439	
16	H LABOUR DISPUTE	9	1686
17	J UNPAID OR PARTIALLY PAID VACATION	26	7718
21	F TEMPORARY LAYOFF DUE TO SEASONAL CONDITIONS 168300	1006	
22	G TEMPORARY LAYOFF DUE TO NON-SEASON CONDITION 54911	270	
25	M AN ON-CALL ARRANGEMENT 15731	74	
41	L FOUND A NEW JOB	34	7353
42	N OTHER 16549	93	
51	A OWN ILLNESS 41920	144	
52	BACCIDENT	28	8534
53	C PREGNANCY 37633	96	
54	D PERSONAL OR FAMILY RESPONSIBILITIES	33	7120
55	I FULLY PAID VACATION	1	166
56	K FULLY PAID EDUCATION LEAVE	2	298
JOB FO WEEK	NCORPORATES Q125 THIS VARIABLE INDICATES WHETHER THE RESPONDE OR THIS WEEK OR THE REASON FOR NOT WORKING. 53 WEEK LABOUR FOR 01 CORRESPONDS TO WEEK 4644. WEEK 53 STARTS ON THE LAST SUNDAY S ARE COMPARABLE FOR 1988, 1989 AND 1990.	CE STATUS	FOR 1990
vx178	LFS19010 2 276 - 277		
LFS19	010 JOB STATUS JOB1 1990		
	EEK LABOUR FORCE STATUS OF JOB 1 WEEK 1 ENDS ON JRDAY IN 1990. WEEK 53 STARTS ON THE LAST SUNDAY II		ST
	BLANK 4411306	15092	2
1			

ххх	BLANK 4411306	15092	
00	RESPONDENT DID NOT HOLD JOB THIS WEEK 1830641	6691	
01	WORKING 11656713	38875	
13	E GOING TO SCHOOL 116971	443	
16	H LABOUR DISPUTE	12	2873
17	J UNPAID OR PARTIALLY PAID VACATION	25	7212
21	F TEMPORARY LAYOFF DUE TO SEASONAL CONDITIONS 167409	1037	
22	G TEMPORARY LAYOFF DUE TO NON-SEASON CONDITION 63012	301	
25	M AN ON-CALL ARRANGEMENT 16205	76	
41	L FOUND A NEW JOB	37	8315
42	N OTHER 16604	96	
51	A OWN ILLNESS 46697	161	
52	B ACCIDENT 10223	34	

53	C PREGNANCY 37800	98	
54	D PERSONAL OR FAMILY RESPONSIBILITIES	35	7705
55	I FULLY PAID VACATION	1	166
56	K FULLY PAID EDUCATION LEAVE	2	298

ALSO INCORPORATES Q125 THIS VARIABLE INDICATES WHETHER THE RESPONDENT WORKED THIS JOB FOR THIS WEEK OR THE REASON FOR NOT WORKING. 53 WEEK LABOUR FORCE STATUS FOR 1990 WEEK 01 CORRESPONDS TO WEEK 4644. WEEK 53 STARTS ON THE LAST SUNDAY IN 1990.(WK 4696) VALUES ARE COMPARABLE FOR 1988, 1989 AND 1990.

### vx179 LFS19011 2 278 - 279

LFS19011 JOB STATUS JOB1 1990

#### 53 WEEK LABOUR FORCE STATUS OF JOB 1 WEEK 1 ENDS ON THE FIRST SATURDAY IN 1990. WEEK 53 STARTS ON THE LAST SUNDAY IN 1990.

xxx	BLANK 4411306	15092	
00	RESPONDENT DID NOT HOLD JOB THIS WEEK 1815902	6630	
01	WORKING 11683412	38987	
13	E GOING TO SCHOOL 116231	441	
16	H LABOUR DISPUTE	12	2873
17	J UNPAID OR PARTIALLY PAID VACATION	28	8816
21	F TEMPORARY LAYOFF DUE TO SEASONAL CONDITIONS 163114	1017	
22	G TEMPORARY LAYOFF DUE TO NON-SEASON CONDITION 63465	291	
25	M AN ON-CALL ARRANGEMENT 14887	72	
41	L FOUND A NEW JOB	36	8101
42	N OTHER 14297	90	
51	A OWN ILLNESS 43869	156	
52	BACCIDENT	31	9013
53	C PREGNANCY 37049	98	
54	D PERSONAL OR FAMILY RESPONSIBILITIES	32	7349
55	I FULLY PAID VACATION	1	166
56	K FULLY PAID EDUCATION LEAVE	2	298

ALSO INCORPORATES Q125 THIS VARIABLE INDICATES WHETHER THE RESPONDENT WORKED THIS JOB FOR THIS WEEK OR THE REASON FOR NOT WORKING. 53 WEEK LABOUR FORCE STATUS FOR 1990 WEEK 01 CORRESPONDS TO WEEK 4644. WEEK 53 STARTS ON THE LAST SUNDAY IN 1990.(WK 4696) VALUES ARE COMPARABLE FOR 1988, 1989 AND 1990.

vx180 LFS19012 2 280 - 281 LFS19012 JOB STATUS JOB1 1990

53 WEEK LABOUR FORCE STATUS OF JOB 1 WEEK 1 ENDS ON THE FIRST SATURDAY IN 1990. WEEK 53 STARTS ON THE LAST SUNDAY IN 1990.

ххх

ххх			
	BLANK 4411306	15092	2
00	RESPONDENT DID NOT HOLD JOB THIS WEEK 1868581	6804	
01	WORKING 11619531	38776	
13	E GOING TO SCHOOL 116877	441	
16	H LABOUR DISPUTE	10	2399
17	J UNPAID OR PARTIALLY PAID VACATION	26	7473
21	F TEMPORARY LAYOFF DUE TO SEASONAL CONDITIONS 165927	1032	
22	G TEMPORARY LAYOFF DUE TO NON-SEASON CONDITION 60727	288	
25	M AN ON-CALL ARRANGEMENT 14613	73	
41	L FOUND A NEW JOB	34	7651
42	N OTHER 14791	91	
51	A OWN ILLNESS 51016	171	
52	B ACCIDENT 10243	35	
53	C PREGNANCY 40843	106	
54	D PERSONAL OR FAMILY RESPONSIBILITIES	34	7705
55	I FULLY PAID VACATION	1	100
			166
56	K FULLY PAID EDUCATION LEAVE	2	298
LSO I DB FC EEK	K FULLY PAID EDUCATION LEAVE NCORPORATES Q125 THIS VARIABLE INDICATES WHETHER THE RESPONDENT OR THIS WEEK OR THE REASON FOR NOT WORKING. 53 WEEK LABOUR FORCE 01 CORRESPONDS TO WEEK 4644. WEEK 53 STARTS ON THE LAST SUNDAY IN S ARE COMPARABLE FOR 1988, 1989 AND 1990.	2 WORKEI STATUS	298 D THIS FOR 1990
LSO I DB FC EEK ALUE	NCORPORATES Q125 THIS VARIABLE INDICATES WHETHER THE RESPONDENT OR THIS WEEK OR THE REASON FOR NOT WORKING. 53 WEEK LABOUR FORCE 01 CORRESPONDS TO WEEK 4644. WEEK 53 STARTS ON THE LAST SUNDAY IN	2 WORKEI STATUS	298 D THIS FOR 1990
LSO I DB FC EEK ALUE 181 FS19 3 W	NCORPORATES Q125 THIS VARIABLE INDICATES WHETHER THE RESPONDENT OR THIS WEEK OR THE REASON FOR NOT WORKING. 53 WEEK LABOUR FORCE 01 CORRESPONDS TO WEEK 4644. WEEK 53 STARTS ON THE LAST SUNDAY IN S ARE COMPARABLE FOR 1988, 1989 AND 1990. LFS19013 2 282 - 283	2 WORKEI STATUS 1990.(WK	298 D THIS FOR 1990 4696)
LSO I DB FC EEK ALUE 181 FS19 3 W ATL	NCORPORATES Q125 THIS VARIABLE INDICATES WHETHER THE RESPONDENT OR THIS WEEK OR THE REASON FOR NOT WORKING. 53 WEEK LABOUR FORCE 01 CORRESPONDS TO WEEK 4644. WEEK 53 STARTS ON THE LAST SUNDAY IN S ARE COMPARABLE FOR 1988, 1989 AND 1990. LFS19013 2 282 - 283 013 JOB STATUS JOB1 1990 EEK LABOUR FORCE STATUS OF JOB 1 WEEK 1 ENDS ON THE	2 WORKEI STATUS 1990.(WK	298 D THIS FOR 1990 4696) ST
LSO I DB FC EEK ALUE 181 FS19 3 W ATL XXX	NCORPORATES Q125 THIS VARIABLE INDICATES WHETHER THE RESPONDENT OR THIS WEEK OR THE REASON FOR NOT WORKING. 53 WEEK LABOUR FORCE 01 CORRESPONDS TO WEEK 4644. WEEK 53 STARTS ON THE LAST SUNDAY IN S ARE COMPARABLE FOR 1988, 1989 AND 1990. LFS19013 2 282 - 283 013 JOB STATUS JOB1 1990 EEK LABOUR FORCE STATUS OF JOB 1 WEEK 1 ENDS ON TH JRDAY IN 1990. WEEK 53 STARTS ON THE LAST SUNDAY IN 1 BLANK	2 WORKEI STATUS 1990.(WK	298 D THIS FOR 1990 4696) ST
LSO I DB FC EEK ALUE 181 FS19 3 W ATL xxx 00	NCORPORATES Q125 THIS VARIABLE INDICATES WHETHER THE RESPONDENT OR THIS WEEK OR THE REASON FOR NOT WORKING. 53 WEEK LABOUR FORCE 01 CORRESPONDS TO WEEK 4644. WEEK 53 STARTS ON THE LAST SUNDAY IN S ARE COMPARABLE FOR 1988, 1989 AND 1990. LFS19013 2 282 - 283 013 JOB STATUS JOB1 1990 EEK LABOUR FORCE STATUS OF JOB 1 WEEK 1 ENDS ON TH JRDAY IN 1990. WEEK 53 STARTS ON THE LAST SUNDAY IN 1 BLANK 4411306 RESPONDENT DID NOT HOLD JOB THIS WEEK	2 WORKEI STATUS 1990.(WK HE FIR 990. 15092	298 D THIS FOR 1990 4696) ST
LSO I DB FC EEK ALUE 181 FS19 3 W ATL xxx 00 01	NCORPORATES Q125 THIS VARIABLE INDICATES WHETHER THE RESPONDENT OR THIS WEEK OR THE REASON FOR NOT WORKING. 53 WEEK LABOUR FORCE 01 CORRESPONDS TO WEEK 4644. WEEK 53 STARTS ON THE LAST SUNDAY IN S ARE COMPARABLE FOR 1988, 1989 AND 1990. LFS19013 2 282 - 283 013 JOB STATUS JOB1 1990 EEK LABOUR FORCE STATUS OF JOB 1 WEEK 1 ENDS ON TH JRDAY IN 1990. WEEK 53 STARTS ON THE LAST SUNDAY IN 1 BLANK 4411306 RESPONDENT DID NOT HOLD JOB THIS WEEK 1864320 WORKING	2 WORKEI STATUS 1990.(WK HE FIR 1990. 15092 6785	298 D THIS FOR 1990 4696) ST
SO I DB FC EEK ALUE 181 FS19 3 W ATL xxx 00 01 13	NCORPORATES Q125 THIS VARIABLE INDICATES WHETHER THE RESPONDENT OR THIS WEEK OR THE REASON FOR NOT WORKING. 53 WEEK LABOUR FORCE 01 CORRESPONDS TO WEEK 4644. WEEK 53 STARTS ON THE LAST SUNDAY IN S ARE COMPARABLE FOR 1988, 1989 AND 1990. LFS19013 2 282 - 283 013 JOB STATUS JOB1 1990 EEK LABOUR FORCE STATUS OF JOB 1 WEEK 1 ENDS ON TH JRDAY IN 1990. WEEK 53 STARTS ON THE LAST SUNDAY IN 1 BLANK 4411306 RESPONDENT DID NOT HOLD JOB THIS WEEK 1864320 WORKING 11634716 E GOING TO SCHOOL	2 WORKEI STATUS 1990.(WK HE FIR 990. 15092 6785 38842	298 D THIS FOR 1990 4696) ST

27 J UNPAID OR PARTIALLY PAID VACATION 7461 11 21 F TEMPORARY LAYOFF DUE TO SEASONAL CONDITIONS 1015 160582 22 G TEMPORARY LAYOFF DUE TO NON-SEASON CONDITION 271 57209 25 M AN ON-CALL ARRANGEMENT 73 14619

11

41	L FOUND A NEW JOB	35	8376
42	N OTHER 14665	89	
51	A OWN ILLNESS 50449	165	
52	BACCIDENT	34	9798
53	C PREGNANCY 39978	105	
54	D PERSONAL OR FAMILY RESPONSIBILITIES	34	7705
55	I FULLY PAID VACATION	1	166
56	K FULLY PAID EDUCATION LEAVE	2	298
ALSO I	NCORPORATES Q125 THIS VARIABLE INDICATES WHETHER THE RESPONDEN	T WORKE	D THIS

JOB FOR THIS WEEK OR THE REASON FOR NOT WORKING. 53 WEEK LABOUR FORCE STATUS FOR 1990 WEEK 01 CORRESPONDS TO WEEK 4644. WEEK 53 STARTS ON THE LAST SUNDAY IN 1990.(WK 4696) VALUES ARE COMPARABLE FOR 1988, 1989 AND 1990.

vx182 LFS19014 2 284 - 285

LFS19014 JOB STATUS JOB1 1990

# 53 WEEK LABOUR FORCE STATUS OF JOB 1 WEEK 1 ENDS ON THE FIRST SATURDAY IN 1990. WEEK 53 STARTS ON THE LAST SUNDAY IN 1990.

ххх	BLANK 4411306	15092	
00	RESPONDENT DID NOT HOLD JOB THIS WEEK	6921	
01	WORKING 11597284	38777	
13	E GOING TO SCHOOL 112795	421	
16	H LABOUR DISPUTE	12	3041
17	J UNPAID OR PARTIALLY PAID VACATION	27	7535
21	F TEMPORARY LAYOFF DUE TO SEASONAL CONDITIONS 144641	950	
22	G TEMPORARY LAYOFF DUE TO NON-SEASON CONDITION 57424	261	
25	M AN ON-CALL ARRANGEMENT 12325	62	
41	L FOUND A NEW JOB	37	9445
42	N OTHER 17163	100	
51	A OWN ILLNESS 55892	182	
52	BACCIDENT	33	9735
53	C PREGNANCY 41824	108	
54	D PERSONAL OR FAMILY RESPONSIBILITIES	29	7249
55	I FULLY PAID VACATION	1	166
56	K FULLY PAID EDUCATION LEAVE	3	408

ALSO INCORPORATES Q125 THIS VARIABLE INDICATES WHETHER THE RESPONDENT WORKED THIS JOB FOR THIS WEEK OR THE REASON FOR NOT WORKING. 53 WEEK LABOUR FORCE STATUS FOR 1990 WEEK 01 CORRESPONDS TO WEEK 4644. WEEK 53 STARTS ON THE LAST SUNDAY IN 1990.(WK 4696) VALUES ARE COMPARABLE FOR 1988, 1989 AND 1990.

	19015 <b>2</b> 286 - 287 STATUS JOB1 1990	
53 WEEK LA	ABOUR FORCE STATUS OF JOB 1 WEEK 1 EN IN 1990. WEEK 53 STARTS ON THE LAST SU	
xxx BLANK 441130		15092
	NDENT DID NOT HOLD JOB THIS WEEK	7076
01 WORKIN 1154999	NG	38663
13 E GOIN 112427	G TO SCHOOL	419
16 H LABO 2816	UR DISPUTE	10
<b>17 J UNPA</b> 7196	ID OR PARTIALLY PAID VACATION	26
21 F TEMP 142321	ORARY LAYOFF DUE TO SEASONAL CONDITIONS	907
22 G TEMP 54536	PORARY LAYOFF DUE TO NON-SEASON CONDITION	256
25 M AN O 12401	N-CALL ARRANGEMENT	63
41 L FOUN 9445	ID A NEW JOB	37
42 N OTHE 16270	R	100
51 A OWN 56366	ILLNESS	187
52 B ACCIE 9891	DENT	34
53 C PREG 41876	SNANCY	112
54 D PERS 7813	ONAL OR FAMILY RESPONSIBILITIES	30
55 I FULLY	PAID VACATION	1 166
56 K FULLY	Y PAID EDUCATION LEAVE	3 408
JOB FOR THIS 1990 WEEK 01	DRATES Q125 THIS VARIABLE INDICATES WHETHER THE RE WEEK OR THE REASON FOR NOT WORKING. 53 WEEK LABC CORRESPONDS TO WEEK 4644. WEEK 53 STARTS ON THE L ARE COMPARABLE FOR 1988, 1989 AND 1990.	OUR FORCE STATUS FOR
	19016 <mark>2 288 - 289</mark> STATUS JOB1 1990	
53 WEEK LA	ABOUR FORCE STATUS OF JOB 1 WEEK 1 EN IN 1990. WEEK 53 STARTS ON THE LAST SU	
<b>xxx</b> BLANK 441130		15092
	NDENT DID NOT HOLD JOB THIS WEEK	7056
01 WORKIN 115527	NG	38752
	G TO SCHOOL	404

	108569		
16	H LABOUR DISPUTE	20	4655
17	J UNPAID OR PARTIALLY PAID VACATION	31	7864
21	F TEMPORARY LAYOFF DUE TO SEASONAL CONDITIONS 134445	848	
22	G TEMPORARY LAYOFF DUE TO NON-SEASON CONDITION 52982	243	
25	M AN ON-CALL ARRANGEMENT 13229	58	
41	L FOUND A NEW JOB 10324	38	
42	N OTHER 16452	102	
51	A OWN ILLNESS 59482	195	
52	B ACCIDENT 10509	34	
53	C PREGNANCY 40417	112	
54	D PERSONAL OR FAMILY RESPONSIBILITIES	27	7651
55	I FULLY PAID VACATION	1	166
56	K FULLY PAID EDUCATION LEAVE	3	408
VALUE	01 CORRESPONDS TO WEEK 4644. WEEK 53 STARTS ON THE LAST SUND/ S ARE COMPARABLE FOR 1988, 1989 AND 1990.	41 IN 1990.(Wr	(4090)
vx185	LFS19017 2 290 - 291 0017 JOB STATUS JOB1 1990		
LFSTS	UT7 JOB STATUS JOBT 1990		
	EEK LABOUR FORCE STATUS OF JOB 1 WEEK 1 ENDS C JRDAY IN 1990. WEEK 53 STARTS ON THE LAST SUNDAY		ST
ХХХ	BLANK 4411306	15092	2
00	RESPONDENT DID NOT HOLD JOB THIS WEEK 2002008	7172	
01	WORKING 11525055	38683	
13	E GOING TO SCHOOL 109158	401	
16	H LABOUR DISPUTE	20	4655
17	J UNPAID OR PARTIALLY PAID VACATION	26	7513
21	F TEMPORARY LAYOFF DUE TO SEASONAL CONDITIONS 132704	821	
22	G TEMPORARY LAYOFF DUE TO NON-SEASON CONDITION 50677	236	
25	M AN ON-CALL ARRANGEMENT 11706	53	

⁵² 

52	B ACCIDENT 10369	34	
53	C PREGNANCY 40206	112	
54	D PERSONAL OR FAMILY RESPONSIBILITIES	26	7610
55	I FULLY PAID VACATION	1	166
56	K FULLY PAID EDUCATION LEAVE	3	408

ALSO INCORPORATES Q125 THIS VARIABLE INDICATES WHETHER THE RESPONDENT WORKED THIS JOB FOR THIS WEEK OR THE REASON FOR NOT WORKING. 53 WEEK LABOUR FORCE STATUS FOR 1990 WEEK 01 CORRESPONDS TO WEEK 4644. WEEK 53 STARTS ON THE LAST SUNDAY IN 1990.(WK 4696) VALUES ARE COMPARABLE FOR 1988, 1989 AND 1990.

#### vx186 LFS19018 2 292 - 293 LFS19018 JOB STATUS JOB1 1990

53 WEEK LABOUR FORCE STATUS OF JOB 1 WEEK 1 ENDS ON THE FIRST

## SATURDAY IN 1990. WEEK 53 STARTS ON THE LAST SUNDAY IN 1990.

xxx	BLANK	15092	
	4411306		
00	RESPONDENT DID NOT HOLD JOB THIS WEEK 1905775	6754	
01	WORKING 11701368	39471	
13	E GOING TO SCHOOL 75942	299	
16	H LABOUR DISPUTE	19	5168
17	J UNPAID OR PARTIALLY PAID VACATION	22	7188
21	F TEMPORARY LAYOFF DUE TO SEASONAL CONDITIONS 107244	645	
22	G TEMPORARY LAYOFF DUE TO NON-SEASON CONDITION 41938	196	
25	M AN ON-CALL ARRANGEMENT	38	9665
41	L FOUND A NEW JOB	35	7505
42	N OTHER 13889	94	
51	A OWN ILLNESS 55440	181	
52	B ACCIDENT 12007	35	
53	C PREGNANCY 38980	111	
54	D PERSONAL OR FAMILY RESPONSIBILITIES	21	6346
55	I FULLY PAID VACATION	1	166
56	K FULLY PAID EDUCATION LEAVE	2	220

ALSO INCORPORATES Q125 THIS VARIABLE INDICATES WHETHER THE RESPONDENT WORKED THIS JOB FOR THIS WEEK OR THE REASON FOR NOT WORKING. 53 WEEK LABOUR FORCE STATUS FOR 1990 WEEK 01 CORRESPONDS TO WEEK 4644. WEEK 53 STARTS ON THE LAST SUNDAY IN 1990.(WK 4696) VALUES ARE COMPARABLE FOR 1988, 1989 AND 1990.

vx187 LFS19019 2 294 - 295 LFS19019 JOB STATUS JOB1 1990

# 53 WEEK LABOUR FORCE STATUS OF JOB 1 WEEK 1 ENDS ON THE FIRST SATURDAY IN 1990. WEEK 53 STARTS ON THE LAST SUNDAY IN 1990.

κxx	BLANK 4411306	15092	2
00	RESPONDENT DID NOT HOLD JOB THIS WEEK 2038648	7160	
01	WORKING 11554994	39046	
13	E GOING TO SCHOOL 76098	300	
16	H LABOUR DISPUTE	20	6669
17	J UNPAID OR PARTIALLY PAID VACATION 10075	28	
21	F TEMPORARY LAYOFF DUE TO SEASONAL CONDITIONS 106681	621	
22	G TEMPORARY LAYOFF DUE TO NON-SEASON CONDITION 43198	201	
25	M AN ON-CALL ARRANGEMENT	39	9767
41	L FOUND A NEW JOB	37	7671
42	N OTHER 14390	97	
51	A OWN ILLNESS 59336	193	
52	B ACCIDENT 12487	36	
53	C PREGNANCY 40723	118	
54	D PERSONAL OR FAMILY RESPONSIBILITIES	25	7720
55	I FULLY PAID VACATION	1	166
56	K FULLY PAID EDUCATION LEAVE	2	220

ALSO INCORPORATES Q125 THIS VARIABLE INDICATES WHETHER THE RESPONDENT WORKED THIS JOB FOR THIS WEEK OR THE REASON FOR NOT WORKING. 53 WEEK LABOUR FORCE STATUS FOR 1990 WEEK 01 CORRESPONDS TO WEEK 4644. WEEK 53 STARTS ON THE LAST SUNDAY IN 1990.(WK 4696) VALUES ARE COMPARABLE FOR 1988, 1989 AND 1990.

vx188 LFS19020 2 296 - 297

LFS19020 JOB STATUS JOB1 1990

# 53 WEEK LABOUR FORCE STATUS OF JOB 1 WEEK 1 ENDS ON THE FIRST SATURDAY IN 1990. WEEK 53 STARTS ON THE LAST SUNDAY IN 1990.

xxx	BLANK 4411306	15092	
00	RESPONDENT DID NOT HOLD JOB THIS WEEK 2010080	7033	
01	WORKING 11624219	39343	
13	E GOING TO SCHOOL 64348	261	
16	H LABOUR DISPUTE	19	7509
17	J UNPAID OR PARTIALLY PAID VACATION 10389	28	
21	F TEMPORARY LAYOFF DUE TO SEASONAL CONDITIONS 93092	539	

22	G TEMPORARY LAYOFF DUE TO NON-SEASON CONDITION 36429	178		
25	M AN ON-CALL ARRANGEMENT	35	8438	
41	L FOUND A NEW JOB	36	7629	
42	N OTHER 12936	87		
51	A OWN ILLNESS 55803	190		
52	B ACCIDENT 11086	34		
53	C PREGNANCY 38816	111		
54	D PERSONAL OR FAMILY RESPONSIBILITIES	28	7794	
55	I FULLY PAID VACATION	1	166	
56	K FULLY PAID EDUCATION LEAVE	1	110	
ALSO INCORPORATES Q125 THIS VARIABLE INDICATES WHETHER THE RESPONDENT WORKED THIS				

JOB FOR THIS WEEK OR THE REASON FOR NOT WORKING. 53 WEEK LABOUR FORCE STATUS FOR 1990 WEEK 01 CORRESPONDS TO WEEK 4644. WEEK 53 STARTS ON THE LAST SUNDAY IN 1990.(WK 4696) VALUES ARE COMPARABLE FOR 1988, 1989 AND 1990.

vx189 LFS19021 **2** 298 - 299

LFS19021 JOB STATUS JOB1 1990

### 53 WEEK LABOUR FORCE STATUS OF JOB 1 WEEK 1 ENDS ON THE FIRST SATURDAY IN 1990. WEEK 53 STARTS ON THE LAST SUNDAY IN 1990.

xxx	BLANK 4411306	15092	
00	RESPONDENT DID NOT HOLD JOB THIS WEEK 2051121	7180	
01	WORKING 11581439	39213	
13	E GOING TO SCHOOL 62217	253	
16	H LABOUR DISPUTE	20	7632
17	J UNPAID OR PARTIALLY PAID VACATION 10037	28	
21	F TEMPORARY LAYOFF DUE TO SEASONAL CONDITIONS 89067	520	
22	G TEMPORARY LAYOFF DUE TO NON-SEASON CONDITION 39174	179	
25	M AN ON-CALL ARRANGEMENT	37	8243
41	L FOUND A NEW JOB	40	8691
42	N OTHER 12393	76	
51	A OWN ILLNESS 56997	198	
52	B ACCIDENT 12449	34	
53	C PREGNANCY 41789	119	
54	D PERSONAL OR FAMILY RESPONSIBILITIES	26	7428
55	I FULLY PAID VACATION	1	166
56	K FULLY PAID EDUCATION LEAVE	0	0

ALSO INCORPORATES Q125 THIS VARIABLE INDICATES WHETHER THE JOB FOR THIS WEEK OR THE REASON FOR NOT WORKING. 53 WEEK LA WEEK 01 CORRESPONDS TO WEEK 4644. WEEK 53 STARTS ON THE LAS VALUES ARE COMPARABLE FOR 1988, 1989 AND 1990.	ABOUR FORCE STATUS FOR 1990
vx190 LFS19022 2 300 - 301 LFS19022 JOB STATUS JOB1 1990	
53 WEEK LABOUR FORCE STATUS OF JOB 1 WEEK 1 B SATURDAY IN 1990. WEEK 53 STARTS ON THE LAST S	
xxx BLANK 4411306	15092
00 RESPONDENT DID NOT HOLD JOB THIS WEEK 1957682	6853
01 WORKING 11707803	39719
13 E GOING TO SCHOOL 51105	201
16 H LABOUR DISPUTE	18 7047
17 J UNPAID OR PARTIALLY PAID VACATION	<b>27</b> 9003
21 F TEMPORARY LAYOFF DUE TO SEASONAL CONDITIONS 72670	436
22 G TEMPORARY LAYOFF DUE TO NON-SEASON CONDITION 37015	166
25 M AN ON-CALL ARRANGEMENT	31 7809
41 L FOUND A NEW JOB	<b>39</b> 8346
42 N OTHER 11789	65
51 A OWN ILLNESS 56607	191
52 B ACCIDENT 12357	34
53 C PREGNANCY 41389	120
54 D PERSONAL OR FAMILY RESPONSIBILITIES	23 8054
55 I FULLY PAID VACATION	1 166
56 K FULLY PAID EDUCATION LEAVE	0 0
ALSO INCORPORATES Q125 THIS VARIABLE INDICATES WHETHER THE JOB FOR THIS WEEK OR THE REASON FOR NOT WORKING. 53 WEEK LA WEEK 01 CORRESPONDS TO WEEK 4644. WEEK 53 STARTS ON THE LAS VALUES ARE COMPARABLE FOR 1988, 1989 AND 1990.	BOUR FORCE STATUS FOR 1990
vx191 LFS19023 <b>2</b> 302 - 303	
LFS19023 JOB STATUS JOB1 1990	
53 WEEK LABOUR FORCE STATUS OF JOB 1 WEEK 1 I SATURDAY IN 1990. WEEK 53 STARTS ON THE LAST S	
<b>xxx BLANK</b> 4411306	15092
00 RESPONDENT DID NOT HOLD JOB THIS WEEK 2079949	7301
01 WORKING 11562935	39201
13	

13	E GOING TO SCHOOL 50180	196	
16	H LABOUR DISPUTE	22	8165
17	J UNPAID OR PARTIALLY PAID VACATION	32	9957
21	F TEMPORARY LAYOFF DUE TO SEASONAL CONDITIONS 71135	425	
22	G TEMPORARY LAYOFF DUE TO NON-SEASON CONDITION 43022	187	
25	M AN ON-CALL ARRANGEMENT	30	8317
41	L FOUND A NEW JOB	46	9503
42	N OTHER 12895	72	
51	A OWN ILLNESS 66625	221	
52	B ACCIDENT 13274	35	
53	C PREGNANCY 44059	128	
54	D PERSONAL OR FAMILY RESPONSIBILITIES	27	8663
55	I FULLY PAID VACATION	1	166
56	K FULLY PAID EDUCATION LEAVE	0	0
VEEK /ALUE x192	DR THIS WEEK OR THE REASON FOR NOT WORKING. 53 WEEK LABOUR FO 01 CORRESPONDS TO WEEK 4644. WEEK 53 STARTS ON THE LAST SUNDA S ARE COMPARABLE FOR 1988, 1989 AND 1990. LFS19024 2 304 - 305 024 JOB STATUS JOB1 1990		
			<u></u>
	EEK LABOUR FORCE STATUS OF JOB 1 WEEK 1 ENDS C JRDAY IN 1990. WEEK 53 STARTS ON THE LAST SUNDAY		51
xxx	BLANK 4411306	15092	2
00	RESPONDENT DID NOT HOLD JOB THIS WEEK 2062130	7192	
01	WORKING 11601690	39410	
13	E GOING TO SCHOOL 42983	168	
16	H LABOUR DISPUTE	19	7615
17	J UNPAID OR PARTIALLY PAID VACATION	30	9160

17	J UNPAID OR PARTIALLY PAID VACATION	30	9160
21	F TEMPORARY LAYOFF DUE TO SEASONAL CONDITIONS 64572	386	
22	G TEMPORARY LAYOFF DUE TO NON-SEASON CONDITION 41743	180	
25	M AN ON-CALL ARRANGEMENT	25	6938
41	L FOUND A NEW JOB	45	9427
42	N OTHER 12218	70	
51	A OWN ILLNESS 64091	212	
52	B ACCIDENT 13948	35	
53	C PREGNANCY	125	

	44046		
54	D PERSONAL OR FAMILY RESPONSIBILITIES	26	8114
55	I FULLY PAID VACATION	1	166
56	K FULLY PAID EDUCATION LEAVE	0	0

vx193 LFS19025 2 306 - 307 LFS19025 JOB STATUS JOB1 1990

### 53 WEEK LABOUR FORCE STATUS OF JOB 1 WEEK 1 ENDS ON THE FIRST SATURDAY IN 1990. WEEK 53 STARTS ON THE LAST SUNDAY IN 1990.

xxx	BLANK 4411306	15092	
00	RESPONDENT DID NOT HOLD JOB THIS WEEK 2119607	7388	
01	WORKING 11535917	39206	
13	E GOING TO SCHOOL 40333	158	
16	H LABOUR DISPUTE	23	8468
17	J UNPAID OR PARTIALLY PAID VACATION 11699	33	
21	F TEMPORARY LAYOFF DUE TO SEASONAL CONDITIONS 63882	378	
22	G TEMPORARY LAYOFF DUE TO NON-SEASON CONDITION 39573	173	
25	M AN ON-CALL ARRANGEMENT	26	6222
41	L FOUND A NEW JOB 10114	48	
42	N OTHER 12540	70	
51	A OWN ILLNESS 70942	226	
52	B ACCIDENT 14133	35	
53	C PREGNANCY 47132	133	
54	D PERSONAL OR FAMILY RESPONSIBILITIES	26	8114
55	I FULLY PAID VACATION	1	166
56	K FULLY PAID EDUCATION LEAVE	0	0

ALSO INCORPORATES Q125 THIS VARIABLE INDICATES WHETHER THE RESPONDENT WORKED THIS JOB FOR THIS WEEK OR THE REASON FOR NOT WORKING. 53 WEEK LABOUR FORCE STATUS FOR 1990 WEEK 01 CORRESPONDS TO WEEK 4644. WEEK 53 STARTS ON THE LAST SUNDAY IN 1990.(WK 4696) VALUES ARE COMPARABLE FOR 1988, 1989 AND 1990.

vx194 LFS19026 2 308 - 309 LFS19026 JOB STATUS JOB1 1990

53 WEEK LABOUR FORCE STATUS OF JOB 1 WEEK 1 ENDS ON THE FIRST SATURDAY IN 1990. WEEK 53 STARTS ON THE LAST SUNDAY IN 1990.

xxx	BLANK 4411306	15092	2
00	RESPONDENT DID NOT HOLD JOB THIS WEEK 2088229	7238	
01	WORKING 11573903	39410	
13	E GOING TO SCHOOL 27325	109	
16	H LABOUR DISPUTE	19	7244
17	J UNPAID OR PARTIALLY PAID VACATION 13977	42	
21	F TEMPORARY LAYOFF DUE TO SEASONAL CONDITIONS 66231	355	
22	G TEMPORARY LAYOFF DUE TO NON-SEASON CONDITION 42737	179	
25	M AN ON-CALL ARRANGEMENT	30	6818
41	L FOUND A NEW JOB 10852	50	
42	N OTHER 12392	73	
51	A OWN ILLNESS 67329	219	
52	B ACCIDENT 14899	35	
53	C PREGNANCY 48450	136	
54	D PERSONAL OR FAMILY RESPONSIBILITIES	28	8292
55	I FULLY PAID VACATION	1	166
56	K FULLY PAID EDUCATION LEAVE	0	0
JOB FO WEEK VALUE	NCORPORATES Q125 THIS VARIABLE INDICATES WHETHER THE RESPONDENT OF THIS WEEK OR THE REASON FOR NOT WORKING. 53 WEEK LABOUR FORCE SON CORRESPONDS TO WEEK 4644. WEEK 53 STARTS ON THE LAST SUNDAY IN 1 S ARE COMPARABLE FOR 1988, 1989 AND 1990.	STATUS	FOR 1990
vx195 <i>LFS19</i>	LFS19027 2 310 - 311 027 JOB STATUS JOB1 1990		
	EEK LABOUR FORCE STATUS OF JOB 1 WEEK 1 ENDS ON TH IRDAY IN 1990. WEEK 53 STARTS ON THE LAST SUNDAY IN 1		ST
xxx	BLANK 4411306	15092	2
00	RESPONDENT DID NOT HOLD JOB THIS WEEK 2130079	7322	
01	WORKING 11478086	39126	
13	E GOING TO SCHOOL 16807	61	
16	H LABOUR DISPUTE	32	8467
	J UNPAID OR PARTIALLY PAID VACATION 22342	81	
21	F TEMPORARY LAYOFF DUE TO SEASONAL CONDITIONS 84897	403	

- 84897 22 G TEMPORARY LAYOFF DUE TO NON-SEASON CONDITION 53929
- 25

25	M AN ON-CALL ARRANGEMENT	35	7990
41	L FOUND A NEW JOB 11165	51	
42	N OTHER 20228	93	
51	A OWN ILLNESS 67451	230	
52	B ACCIDENT 15629	41	
53	C PREGNANCY 55203	145	
54	D PERSONAL OR FAMILY RESPONSIBILITIES 16213	52	
55	I FULLY PAID VACATION	3	356
56	K FULLY PAID EDUCATION LEAVE	0	0

vx196 LFS19028 2 312 - 313 LFS19028 JOB STATUS JOB1 1990

# 53 WEEK LABOUR FORCE STATUS OF JOB 1 WEEK 1 ENDS ON THE FIRST SATURDAY IN 1990. WEEK 53 STARTS ON THE LAST SUNDAY IN 1990.

xxx	BLANK 4411306	15092	
00	RESPONDENT DID NOT HOLD JOB THIS WEEK 2179341	7473	
01	WORKING 11420891	38967	
13	E GOING TO SCHOOL 13681	51	
16	H LABOUR DISPUTE	34	6773
17	J UNPAID OR PARTIALLY PAID VACATION 22296	83	
21	F TEMPORARY LAYOFF DUE TO SEASONAL CONDITIONS 85320	400	
22	G TEMPORARY LAYOFF DUE TO NON-SEASON CONDITION 57789	258	
25	M AN ON-CALL ARRANGEMENT	34	7722
41	L FOUND A NEW JOB 10440	50	
42	N OTHER 21765	94	
51	A OWN ILLNESS 75315	236	
52	B ACCIDENT 15467	41	
53	C PREGNANCY 55138	145	
54	D PERSONAL OR FAMILY RESPONSIBILITIES 16550	55	
55	I FULLY PAID VACATION	3	356
56			

### 56 K FULLY PAID EDUCATION LEAVE

0 0

ALSO INCORPORATES Q125 THIS VARIABLE INDICATES WHETHER THE RESPONDENT WORKED THIS JOB FOR THIS WEEK OR THE REASON FOR NOT WORKING. 53 WEEK LABOUR FORCE STATUS FOR 1990 WEEK 01 CORRESPONDS TO WEEK 4644. WEEK 53 STARTS ON THE LAST SUNDAY IN 1990.(WK 4696) VALUES ARE COMPARABLE FOR 1988, 1989 AND 1990.

vx197 LFS19029 2 314 - 315

LFS19029 JOB STATUS JOB1 1990

# 53 WEEK LABOUR FORCE STATUS OF JOB 1 WEEK 1 ENDS ON THE FIRST SATURDAY IN 1990. WEEK 53 STARTS ON THE LAST SUNDAY IN 1990.

XXX	BLANK 4411306	15092	
00	RESPONDENT DID NOT HOLD JOB THIS WEEK 2176628	7450	
01	WORKING 11427450	38992	
13	E GOING TO SCHOOL 12487	42	
16	H LABOUR DISPUTE	34	6308
17	J UNPAID OR PARTIALLY PAID VACATION 22242	83	
21	F TEMPORARY LAYOFF DUE TO SEASONAL CONDITIONS 85598	405	
22	G TEMPORARY LAYOFF DUE TO NON-SEASON CONDITION 62596	267	
25	M AN ON-CALL ARRANGEMENT	35	7657
41	L FOUND A NEW JOB 10903	50	
42	N OTHER 22224	95	
51	A OWN ILLNESS 67175	223	
52	B ACCIDENT 14565	42	
53	C PREGNANCY 55361	146	
54	D PERSONAL OR FAMILY RESPONSIBILITIES 17020	56	
55	I FULLY PAID VACATION	4	629
56	K FULLY PAID EDUCATION LEAVE	0	0

ALSO INCORPORATES Q125 THIS VARIABLE INDICATES WHETHER THE RESPONDENT WORKED THIS JOB FOR THIS WEEK OR THE REASON FOR NOT WORKING. 53 WEEK LABOUR FORCE STATUS FOR 1990 WEEK 01 CORRESPONDS TO WEEK 4644. WEEK 53 STARTS ON THE LAST SUNDAY IN 1990.(WK 4696) VALUES ARE COMPARABLE FOR 1988, 1989 AND 1990.

vx198 LFS19030 2 316 - 317 LFS19030 JOB STATUS JOB1 1990

53 WEEK LABOUR FORCE STATUS OF JOB 1 WEEK 1 ENDS ON THE FIRST SATURDAY IN 1990. WEEK 53 STARTS ON THE LAST SUNDAY IN 1990.

**XXX BLANK** 4411306

00

00	RESPONDENT DID NOT HOLD JOB THIS WEEK 2225325	7647	
01	WORKING 11375407	38780	
13	E GOING TO SCHOOL 12739	41	
16	H LABOUR DISPUTE	33	5744
17	J UNPAID OR PARTIALLY PAID VACATION 24926	91	
21	F TEMPORARY LAYOFF DUE TO SEASONAL CONDITIONS 84041	397	
22	G TEMPORARY LAYOFF DUE TO NON-SEASON CONDITION 64670	280	
25	M AN ON-CALL ARRANGEMENT	34	7777
41	L FOUND A NEW JOB 10903	50	
42	N OTHER 22911	97	
51	A OWN ILLNESS 66934	222	
52	B ACCIDENT 14309	44	
53	C PREGNANCY 55124	145	
54	D PERSONAL OR FAMILY RESPONSIBILITIES 17211	58	
55	I FULLY PAID VACATION	5	822
56	K FULLY PAID EDUCATION LEAVE	0	0
JOB FO WEEK	NCORPORATES Q125 THIS VARIABLE INDICATES WHETHER THE RESPONDENT OR THIS WEEK OR THE REASON FOR NOT WORKING. 53 WEEK LABOUR FORCE S 01 CORRESPONDS TO WEEK 4644. WEEK 53 STARTS ON THE LAST SUNDAY IN 1 S ARE COMPARABLE FOR 1988, 1989 AND 1990.	STATUS I	FOR 1990
vx199 <i>LFS19</i>	LFS19031 2 318 - 319 031 JOB STATUS JOB1 1990		
	EEK LABOUR FORCE STATUS OF JOB 1 WEEK 1 ENDS ON TH JRDAY IN 1990. WEEK 53 STARTS ON THE LAST SUNDAY IN 1		ST
xxx	BLANK 4411306	15092	
00	RESPONDENT DID NOT HOLD JOB THIS WEEK 2225183	7599	
01	WORKING 11398387	38914	
13	E GOING TO SCHOOL	31	9565

- 13 E GOING TO SCHOOL
- 16 H LABOUR DISPUTE
- 17 J UNPAID OR PARTIALLY PAID VACATION 21749 21 F TEMPORARY LAYOFF DUE TO SEASONAL CONDITIONS 79716
- 22 G TEMPORARY LAYOFF DUE TO NON-SEASON CONDITION 59286 25 M AN ON-CALL ARRANGEMENT
- 41 L FOUND A NEW JOB
- ۸٦

6100

7291

9861

31

82

365

260

33

	N OTHER 23128	106	
51	A OWN ILLNESS 67241	219	
52	B ACCIDENT 14077	41	
53	C PREGNANCY 49650	135	
54	D PERSONAL OR FAMILY RESPONSIBILITIES 17061	59	
55	I FULLY PAID VACATION	4	548
56	K FULLY PAID EDUCATION LEAVE	0	0

vx200 LFS19032 2 320 - 321

LFS19032 JOB STATUS JOB1 1990

### 53 WEEK LABOUR FORCE STATUS OF JOB 1 WEEK 1 ENDS ON THE FIRST SATURDAY IN 1990. WEEK 53 STARTS ON THE LAST SUNDAY IN 1990.

xxx	BLANK 4411306	15092	
00	RESPONDENT DID NOT HOLD JOB THIS WEEK 2349737	8036	
01	WORKING 11253868	38442	
13	E GOING TO SCHOOL 10079	33	
16	H LABOUR DISPUTE 21075	62	
17	J UNPAID OR PARTIALLY PAID VACATION 21794	85	
21	F TEMPORARY LAYOFF DUE TO SEASONAL CONDITIONS 77298	338	
22	G TEMPORARY LAYOFF DUE TO NON-SEASON CONDITION 59877	264	
25	M AN ON-CALL ARRANGEMENT	32	6812
41	L FOUND A NEW JOB 10153	46	
42	N OTHER 23940	107	
51	A OWN ILLNESS 72087	229	
52	B ACCIDENT 13019	40	
53	C PREGNANCY 50668	142	
54	D PERSONAL OR FAMILY RESPONSIBILITIES 17756	63	
55	I FULLY PAID VACATION	4	548
56	K FULLY PAID EDUCATION LEAVE	1	131

ALSO INCORPORATES Q125 THIS VARIABLE INDICATES WHETHER THE RESPONDENT WORKED THIS

JOB FOR THIS WEEK OR THE REASON FOR NOT WORKING. 53 WEEK LABOUR FORCE STATUS FOR 1990 WEEK 01 CORRESPONDS TO WEEK 4644. WEEK 53 STARTS ON THE LAST SUNDAY IN 1990.(WK 4696) VALUES ARE COMPARABLE FOR 1988, 1989 AND 1990.

53 WI	LFS19033 2 322 - 323 333 JOB STATUS JOB1 1990 EEK LABOUR FORCE STATUS OF JOB 1 WEEK 1 ENDS C		ST
SATU	RDAY IN 1990. WEEK 53 STARTS ON THE LAST SUNDAY	<u>′ IN 1990.</u>	
XXX	BLANK 4411306	15092	2
00	RESPONDENT DID NOT HOLD JOB THIS WEEK 2359275	8083	
01	WORKING 11256871	38442	
13	E GOING TO SCHOOL	31	9152
16	H LABOUR DISPUTE 20998	64	
17	J UNPAID OR PARTIALLY PAID VACATION 22054	83	
21	F TEMPORARY LAYOFF DUE TO SEASONAL CONDITIONS 72877	320	
22	G TEMPORARY LAYOFF DUE TO NON-SEASON CONDITION 57232	247	
25	M AN ON-CALL ARRANGEMENT	32	7249
41	L FOUND A NEW JOB	45	9854
42	N OTHER 22765	100	
51	A OWN ILLNESS 69980	227	
52	B ACCIDENT 12513	38	
53	C PREGNANCY 48931	142	
54	D PERSONAL OR FAMILY RESPONSIBILITIES 18578	66	
55	I FULLY PAID VACATION	3	383
56	K FULLY PAID EDUCATION LEAVE	1	131
OB FC	NCORPORATES Q125 THIS VARIABLE INDICATES WHETHER THE RESPON R THIS WEEK OR THE REASON FOR NOT WORKING. 53 WEEK LABOUR FO 11 CORRESPONDS TO WEEK 4644. WEEK 53 STARTS ON THE LAST SUND/ S ARE COMPARABLE FOR 1988, 1989 AND 1990.	ORCE STATUS	FOR 1990
<mark>&lt;202</mark> _FS19(	LFS19034 <b>2</b> 324 - 325 034 JOB STATUS JOB1 1990		
	EEK LABOUR FORCE STATUS OF JOB 1 WEEK 1 ENDS C RDAY IN 1990. WEEK 53 STARTS ON THE LAST SUNDAY		ST
xxx	BLANK 4411306	15092	2
00	RESPONDENT DID NOT HOLD JOB THIS WEEK 2449950	8503	
01	WORKING	38019	

13	E GOING TO SCHOOL 10524	34	
16	H LABOUR DISPUTE 22245	72	
17	J UNPAID OR PARTIALLY PAID VACATION 21198	84	
21	F TEMPORARY LAYOFF DUE TO SEASONAL CONDITIONS 69758	299	
22	G TEMPORARY LAYOFF DUE TO NON-SEASON CONDITION 56590	242	
25	M AN ON-CALL ARRANGEMENT	34	7923
41	L FOUND A NEW JOB 10498	48	
42	N OTHER 21330	98	
51	A OWN ILLNESS 75384	242	
52	B ACCIDENT 14240	41	
53	C PREGNANCY 50390	140	
54	D PERSONAL OR FAMILY RESPONSIBILITIES 18117	64	
55	I FULLY PAID VACATION	3	383
56	K FULLY PAID EDUCATION LEAVE	1	131
JOB FO WEEK VALUE	NCORPORATES Q125 THIS VARIABLE INDICATES WHETHER THE RESPONDEN OR THIS WEEK OR THE REASON FOR NOT WORKING. 53 WEEK LABOUR FORCE 01 CORRESPONDS TO WEEK 4644. WEEK 53 STARTS ON THE LAST SUNDAY IN S ARE COMPARABLE FOR 1988, 1989 AND 1990.	STATUS	FOR 1990
vx203 <i>LF</i> S19	LFS19035 2 326 - 327 035 JOB STATUS JOB1 1990		
	EEK LABOUR FORCE STATUS OF JOB 1 WEEK 1 ENDS ON T JRDAY IN 1990. WEEK 53 STARTS ON THE LAST SUNDAY IN		ST
ххх	BLANK 4411306	15092	
00	RESPONDENT DID NOT HOLD JOB THIS WEEK 2465048	8577	
01	WORKING 11209304	38212	
13	E GOING TO SCHOOL	28	9577
16	H LABOUR DISPUTE 21810	69	
17	J UNPAID OR PARTIALLY PAID VACATION 13191	41	
21	F TEMPORARY LAYOFF DUE TO SEASONAL CONDITIONS 50863	226	

51	A OWN ILLNESS 68745	224	
52	B ACCIDENT 12274	34	
53	C PREGNANCY 47704	132	
54	D PERSONAL OR FAMILY RESPONSIBILITIES 10843	44	
55	I FULLY PAID VACATION	2	291
56	K FULLY PAID EDUCATION LEAVE	1	131
OB F /EEK	INCORPORATES Q125 THIS VARIABLE INDICATES WHETHER THE RESP OR THIS WEEK OR THE REASON FOR NOT WORKING. 53 WEEK LABOUF 01 CORRESPONDS TO WEEK 4644. WEEK 53 STARTS ON THE LAST SU ES ARE COMPARABLE FOR 1988, 1989 AND 1990.	R FORCE STATUS F	OR 1990
204	LFS19036 2 328 - 329		
FS19	9036 JOB STATUS JOB1 1990		
	/EEK LABOUR FORCE STATUS OF JOB 1 WEEK 1 ENDS URDAY IN 1990. WEEK 53 STARTS ON THE LAST SUND		T
ххх	x BLANK 4411306	15092	
00	RESPONDENT DID NOT HOLD JOB THIS WEEK 2876965	10023	
01	WORKING 10826450	36869	
13	E GOING TO SCHOOL 16866	48	
16	H LABOUR DISPUTE 23382	77	
17	J UNPAID OR PARTIALLY PAID VACATION	20	9187
21	F TEMPORARY LAYOFF DUE TO SEASONAL CONDITIONS 35689	184	
22	G TEMPORARY LAYOFF DUE TO NON-SEASON CONDITION 39685	151	
	M AN ON-CALL ARRANGEMENT	18	4786
25	L FOUND A NEW JOB	39	8394
-	L FOOND A NEW JOB		
41	N OTHER 13139	56	
41 42	NOTHER	56 234	
41 42 51	N OTHER 13139 A OWN ILLNESS		
41 42 51 52	N OTHER 13139 A OWN ILLNESS 67823 B ACCIDENT	234	
41 42 51 52 53	N OTHER 13139 A OWN ILLNESS 67823 B ACCIDENT 12770 C PREGNANCY	234 37	9820
41 42 51 52 53 54	N OTHER 13139 A OWN ILLNESS 67823 B ACCIDENT 12770 C PREGNANCY 43464	234 37 126	9820 291

vx205 LFS19037 2 330 - 331

LFS19037 JOB STATUS JOB1 1990

# 53 WEEK LABOUR FORCE STATUS OF JOB 1 WEEK 1 ENDS ON THE FIRST SATURDAY IN 1990. WEEK 53 STARTS ON THE LAST SUNDAY IN 1990.

XXX	BLANK 4411306	15092	2
00	RESPONDENT DID NOT HOLD JOB THIS WEEK 2892324	10111	
01	WORKING 10820397	36838	
13	E GOING TO SCHOOL 16641	48	
16	H LABOUR DISPUTE 23828	79	
17	J UNPAID OR PARTIALLY PAID VACATION	17	8460
21	F TEMPORARY LAYOFF DUE TO SEASONAL CONDITIONS 33097	169	
22	G TEMPORARY LAYOFF DUE TO NON-SEASON CONDITION 39643	137	
25	M AN ON-CALL ARRANGEMENT	17	4232
41	L FOUND A NEW JOB	35	7329
42	N OTHER 12462	47	
51	A OWN ILLNESS 65210	226	
52	B ACCIDENT 13212	40	
53	C PREGNANCY 42200	122	
54	D PERSONAL OR FAMILY RESPONSIBILITIES	35	9385
55	I FULLY PAID VACATION	2	291
56	K FULLY PAID EDUCATION LEAVE	1	131

ALSO INCORPORATES Q125 THIS VARIABLE INDICATES WHETHER THE RESPONDENT WORKED THIS JOB FOR THIS WEEK OR THE REASON FOR NOT WORKING. 53 WEEK LABOUR FORCE STATUS FOR 1990 WEEK 01 CORRESPONDS TO WEEK 4644. WEEK 53 STARTS ON THE LAST SUNDAY IN 1990.(WK 4696) VALUES ARE COMPARABLE FOR 1988, 1989 AND 1990.

vx206 LFS19038 2 332 - 333

LFS19038 JOB STATUS JOB1 1990

53 WEEK LABOUR FORCE STATUS OF JOB 1 WEEK 1 ENDS ON THE FIRST SATURDAY IN 1990. WEEK 53 STARTS ON THE LAST SUNDAY IN 1990.

XXX	4411306	15092	
00	RESPONDENT DID NOT HOLD JOB THIS WEEK 2952057	10384	
01	WORKING 10756556	36549	
13	E GOING TO SCHOOL 16071	47	
16	H LABOUR DISPUTE 25594	90	
17 21	J UNPAID OR PARTIALLY PAID VACATION	20	8797

21	F TEMPORARY LAYOFF DUE TO SEASONAL CONDITIONS 33524	167		
22	G TEMPORARY LAYOFF DUE TO NON-SEASON CONDITION 40397	137		
25	M AN ON-CALL ARRANGEMENT	15	4019	
41	L FOUND A NEW JOB	31	6398	
42	N OTHER 12508	48		
51	A OWN ILLNESS 65463	232		
52	B ACCIDENT 13376	39		
53	C PREGNANCY 43243	125		
54	D PERSONAL OR FAMILY RESPONSIBILITIES	36	9471	
55	I FULLY PAID VACATION	3	1238	
56	K FULLY PAID EDUCATION LEAVE	1	131	
ALSO INCORPORATES Q125 THIS VARIABLE INDICATES WHETHER THE RESPONDENT WORKED THIS JOB FOR THIS WEEK OR THE REASON FOR NOT WORKING. 53 WEEK LABOUR FORCE STATUS FOR 1990 WEEK 01 CORRESPONDS TO WEEK 4644. WEEK 53 STARTS ON THE LAST SUNDAY IN 1990.(WK 4696) VALUES ARE COMPARABLE FOR 1988, 1989 AND 1990.				

vx207 LFS19039 2 334 - 335

LFS19039 JOB STATUS JOB1 1990

# 53 WEEK LABOUR FORCE STATUS OF JOB 1 WEEK 1 ENDS ON THE FIRST SATURDAY IN 1990. WEEK 53 STARTS ON THE LAST SUNDAY IN 1990.

ххх	BLANK 4411306	15092	
00	RESPONDENT DID NOT HOLD JOB THIS WEEK 2970196	10453	
01	WORKING 10745153	36491	
13	E GOING TO SCHOOL 15200	47	
16	H LABOUR DISPUTE 25893	90	
17	J UNPAID OR PARTIALLY PAID VACATION	18	7652
21	F TEMPORARY LAYOFF DUE TO SEASONAL CONDITIONS 29632	157	
22	G TEMPORARY LAYOFF DUE TO NON-SEASON CONDITION 37422	133	
25	M AN ON-CALL ARRANGEMENT	16	4572
41	L FOUND A NEW JOB	29	6151
42	N OTHER 10557	46	
51	A OWN ILLNESS 66492	235	
52	B ACCIDENT 13816	40	
53	C PREGNANCY 43840	128	
54	D PERSONAL OR FAMILY RESPONSIBILITIES 10994	38	
55			

# 55 I FULLY PAID VACATION56 K FULLY PAID EDUCATION LEAVE

#### 2 1140 1 131

ALSO INCORPORATES Q125 THIS VARIABLE INDICATES WHETHER THE RESPONDENT WORKED THIS JOB FOR THIS WEEK OR THE REASON FOR NOT WORKING. 53 WEEK LABOUR FORCE STATUS FOR 1990 WEEK 01 CORRESPONDS TO WEEK 4644. WEEK 53 STARTS ON THE LAST SUNDAY IN 1990.(WK 4696) VALUES ARE COMPARABLE FOR 1988, 1989 AND 1990.

vx208 LFS19040 2 336 - 337

LFS19040 JOB STATUS JOB1 1990

### 53 WEEK LABOUR FORCE STATUS OF JOB 1 WEEK 1 ENDS ON THE FIRST SATURDAY IN 1990. WEEK 53 STARTS ON THE LAST SUNDAY IN 1990.

ххх	BLANK 4411306	15092	
00	RESPONDENT DID NOT HOLD JOB THIS WEEK 2973147	10495	
01	WORKING 10744996	36491	
13	E GOING TO SCHOOL 14366	44	
16	H LABOUR DISPUTE 25729	88	
17	J UNPAID OR PARTIALLY PAID VACATION	16	5649
21	F TEMPORARY LAYOFF DUE TO SEASONAL CONDITIONS 28651	145	
22	G TEMPORARY LAYOFF DUE TO NON-SEASON CONDITION 36829	131	
25	M AN ON-CALL ARRANGEMENT	16	4215
41	L FOUND A NEW JOB	22	5070
42	N OTHER	37	9576
51	A OWN ILLNESS 68246	230	
52	B ACCIDENT 14956	40	
53	C PREGNANCY 43643	129	
54	D PERSONAL OR FAMILY RESPONSIBILITIES 12499	37	
55	I FULLY PAID VACATION	2	1140
56	K FULLY PAID EDUCATION LEAVE	1	131

ALSO INCORPORATES Q125 THIS VARIABLE INDICATES WHETHER THE RESPONDENT WORKED THIS JOB FOR THIS WEEK OR THE REASON FOR NOT WORKING. 53 WEEK LABOUR FORCE STATUS FOR 1990 WEEK 01 CORRESPONDS TO WEEK 4644. WEEK 53 STARTS ON THE LAST SUNDAY IN 1990.(WK 4696) VALUES ARE COMPARABLE FOR 1988, 1989 AND 1990.

vx209 LFS19041 **2 338 - 339** LFS19041 JOB STATUS JOB1 1990

53 WEEK LABOUR FORCE STATUS OF JOB 1 WEEK 1 ENDS ON THE FIRST SATURDAY IN 1990. WEEK 53 STARTS ON THE LAST SUNDAY IN 1990.

xxx BLANK 4411306

00 RESPONDENT DID NOT HOLD JOB THIS WEEK

15092

	3106482		
01	WORKING 10615112	36019	
13	E GOING TO SCHOOL 13870	41	
16	H LABOUR DISPUTE 25924	89	
17	J UNPAID OR PARTIALLY PAID VACATION	22	6835
21	F TEMPORARY LAYOFF DUE TO SEASONAL CONDITIONS 27616	138	
22	G TEMPORARY LAYOFF DUE TO NON-SEASON CONDITION 37025	125	
25	M AN ON-CALL ARRANGEMENT	15	3947
41	L FOUND A NEW JOB	21	5020
42	N OTHER	37	9461
51	A OWN ILLNESS 67506	234	
52	B ACCIDENT 13934	42	
53	C PREGNANCY 44224	128	
54	D PERSONAL OR FAMILY RESPONSIBILITIES 11563	37	
55	I FULLY PAID VACATION	1	193
56	K FULLY PAID EDUCATION LEAVE	1	131
JOB FO WEEK	NCORPORATES Q125 THIS VARIABLE INDICATES WHETHER THE RESPONDEN OR THIS WEEK OR THE REASON FOR NOT WORKING. 53 WEEK LABOUR FORC 01 CORRESPONDS TO WEEK 4644. WEEK 53 STARTS ON THE LAST SUNDAY II S ARE COMPARABLE FOR 1988, 1989 AND 1990.	E STATUS	FOR 1990
	042 JOB STATUS JOB1 1990		
50.14			о <del>т</del>
	EEK LABOUR FORCE STATUS OF JOB 1 WEEK 1 ENDS ON ¹ JRDAY IN 1990. WEEK 53 STARTS ON THE LAST SUNDAY IN		51
xxx	BLANK 4411306	15092	2
00	RESPONDENT DID NOT HOLD JOB THIS WEEK 3140203	11095	
01	WORKING 10574568	35893	
13	E GOING TO SCHOOL 12871	39	
16	H LABOUR DISPUTE 27653	91	
17	J UNPAID OR PARTIALLY PAID VACATION	24	7673
21	F TEMPORARY LAYOFF DUE TO SEASONAL CONDITIONS 28348	138	

25 M AN ON-CALL ARRANGEMENT

41 L FOUND A NEW JOB

51 A OWN ILLNESS

39005

42 N OTHER

22 G TEMPORARY LAYOFF DUE TO NON-SEASON CONDITION

126

15

22

35

237

3929

5136

	71339		
52	B ACCIDENT 14211	42	
53	C PREGNANCY 43978	128	
54	D PERSONAL OR FAMILY RESPONSIBILITIES 11571	37	
55	I FULLY PAID VACATION	1	193
56	K FULLY PAID EDUCATION LEAVE	1	131

JOB FOR THIS WEEK OR THE REASON FOR NOT WORKING. 53 WEEK LABOUR FORCE STATUS FOR 1990 WEEK 01 CORRESPONDS TO WEEK 4644. WEEK 53 STARTS ON THE LAST SUNDAY IN 1990.(WK 4696) VALUES ARE COMPARABLE FOR 1988, 1989 AND 1990.

vx211 LFS19043	2	342 - 343
----------------	---	-----------

LFS19043 JOB STATUS JOB1 1990

# 53 WEEK LABOUR FORCE STATUS OF JOB 1 WEEK 1 ENDS ON THE FIRST SATURDAY IN 1990. WEEK 53 STARTS ON THE LAST SUNDAY IN 1990.

xxx	BLANK 4411306	15092	
00	RESPONDENT DID NOT HOLD JOB THIS WEEK 3214643	11428	
01	WORKING 10499588	35555	
13	E GOING TO SCHOOL 12508	39	
16	H LABOUR DISPUTE 26124	85	
17	J UNPAID OR PARTIALLY PAID VACATION	21	6742
21	F TEMPORARY LAYOFF DUE TO SEASONAL CONDITIONS 28358	136	
22	G TEMPORARY LAYOFF DUE TO NON-SEASON CONDITION 39869	134	
25	M AN ON-CALL ARRANGEMENT	14	3407
41	L FOUND A NEW JOB	22	5136
42	N OTHER	36	8133
51	A OWN ILLNESS 73163	240	
52	B ACCIDENT 15449	44	
53	C PREGNANCY 44527	130	
54	D PERSONAL OR FAMILY RESPONSIBILITIES 10669	37	
55	I FULLY PAID VACATION	2	396
56	K FULLY PAID EDUCATION LEAVE	1	131

ALSO INCORPORATES Q125 THIS VARIABLE INDICATES WHETHER THE RESPONDENT WORKED THIS JOB FOR THIS WEEK OR THE REASON FOR NOT WORKING. 53 WEEK LABOUR FORCE STATUS FOR 1990 WEEK 01 CORRESPONDS TO WEEK 4644. WEEK 53 STARTS ON THE LAST SUNDAY IN 1990.(WK 4696) VALUES ARE COMPARABLE FOR 1988, 1989 AND 1990.

vx212 LFS19044 2 344 - 345 LFS19044 JOB STATUS JOB1 1990

# 53 WEEK LABOUR FORCE STATUS OF JOB 1 WEEK 1 ENDS ON THE FIRST SATURDAY IN 1990. WEEK 53 STARTS ON THE LAST SUNDAY IN 1990.

		45000	、 、
XXX	BLANK 4411306	15092	2
00	RESPONDENT DID NOT HOLD JOB THIS WEEK 3218304	11477	
01	WORKING 10513088	35577	
13	E GOING TO SCHOOL 12146	37	
16	H LABOUR DISPUTE 24123	82	
17	J UNPAID OR PARTIALLY PAID VACATION	21	6742
21	F TEMPORARY LAYOFF DUE TO SEASONAL CONDITIONS 25161	118	
22	G TEMPORARY LAYOFF DUE TO NON-SEASON CONDITION 32266	117	
25	M AN ON-CALL ARRANGEMENT	12	3253
41	L FOUND A NEW JOB	20	4945
42	N OTHER	32	6521
51	A OWN ILLNESS 71384	226	
52	B ACCIDENT 16514	47	
53	C PREGNANCY 43594	125	
54	D PERSONAL OR FAMILY RESPONSIBILITIES 10468	31	
55	I FULLY PAID VACATION	1	203
56	K FULLY PAID EDUCATION LEAVE	1	131

ALSO INCORPORATES Q125 THIS VARIABLE INDICATES WHETHER THE RESPONDENT WORKED THIS JOB FOR THIS WEEK OR THE REASON FOR NOT WORKING. 53 WEEK LABOUR FORCE STATUS FOR 1990 WEEK 01 CORRESPONDS TO WEEK 4644. WEEK 53 STARTS ON THE LAST SUNDAY IN 1990.(WK 4696) VALUES ARE COMPARABLE FOR 1988, 1989 AND 1990.

vx213 LFS19045 2 346 - 347

LFS19045 JOB STATUS JOB1 1990

# 53 WEEK LABOUR FORCE STATUS OF JOB 1 WEEK 1 ENDS ON THE FIRST SATURDAY IN 1990. WEEK 53 STARTS ON THE LAST SUNDAY IN 1990.

XXX	BLANK 4411306	15092	
00	RESPONDENT DID NOT HOLD JOB THIS WEEK 3349306	11962	
01	WORKING 10359208	35039	
13	E GOING TO SCHOOL 12166	37	
16	H LABOUR DISPUTE 23159	81	
17	J UNPAID OR PARTIALLY PAID VACATION	22	7086
21	F TEMPORARY LAYOFF DUE TO SEASONAL CONDITIONS 33161	142	

22	G TEMPORARY LAYOFF DUE TO NON-SEASON CONDITION 35557	125			
25	M AN ON-CALL ARRANGEMENT	10	3024		
41	L FOUND A NEW JOB	17	4542		
42	N OTHER	35	6843		
51	A OWN ILLNESS 75202	235			
52	B ACCIDENT 17140	49			
53	C PREGNANCY 47032	131			
54	D PERSONAL OR FAMILY RESPONSIBILITIES 14965	36			
55	I FULLY PAID VACATION	1	203		
56	K FULLY PAID EDUCATION LEAVE	2	248		
ALSO INCORPORATES Q125 THIS VARIABLE INDICATES WHETHER THE RESPONDENT WORKED THIS					

JOB FOR THIS WEEK OR THE REASON FOR NOT WORKING. 53 WEEK LABOUR FORCE STATUS FOR 1990 WEEK 01 CORRESPONDS TO WEEK 4644. WEEK 53 STARTS ON THE LAST SUNDAY IN 1990.(WK 4696) VALUES ARE COMPARABLE FOR 1988, 1989 AND 1990.

vx214 LFS19046 **2** 348 - 349

LFS19046 JOB STATUS JOB1 1990

### 53 WEEK LABOUR FORCE STATUS OF JOB 1 WEEK 1 ENDS ON THE FIRST SATURDAY IN 1990. WEEK 53 STARTS ON THE LAST SUNDAY IN 1990.

xxx	BLANK 4411306	15092	
00	RESPONDENT DID NOT HOLD JOB THIS WEEK 3364014	12035	
01	WORKING 10349240	34982	
13	E GOING TO SCHOOL 10414	34	
16	H LABOUR DISPUTE 21503	75	
17	J UNPAID OR PARTIALLY PAID VACATION	23	7094
21	F TEMPORARY LAYOFF DUE TO SEASONAL CONDITIONS 31630	147	
22	G TEMPORARY LAYOFF DUE TO NON-SEASON CONDITION 34360	118	
25	M AN ON-CALL ARRANGEMENT	11	3458
41	L FOUND A NEW JOB	15	5307
42	N OTHER	34	7238
51	A OWN ILLNESS 74172	235	
52	B ACCIDENT 18503	49	
53	C PREGNANCY 46143	127	
54	D PERSONAL OR FAMILY RESPONSIBILITIES 15316	36	
55	I FULLY PAID VACATION	1	203
56	K FULLY PAID EDUCATION LEAVE	2	248

ALSO INCORPORATES Q125 THIS VARIABLE INDICATES WHETHER THE RE JOB FOR THIS WEEK OR THE REASON FOR NOT WORKING. 53 WEEK LABO WEEK 01 CORRESPONDS TO WEEK 4644. WEEK 53 STARTS ON THE LAST VALUES ARE COMPARABLE FOR 1988, 1989 AND 1990.	OUR FORCE STATUS FOR 1990
vx215 LFS19047 2 350 - 351 LFS19047 JOB STATUS JOB1 1990	
53 WEEK LABOUR FORCE STATUS OF JOB 1 WEEK 1 EN SATURDAY IN 1990. WEEK 53 STARTS ON THE LAST SU	
xxx BLANK 4411306	15092
00 RESPONDENT DID NOT HOLD JOB THIS WEEK 3421679	12292
01 WORKING 10279364	34706
13 E GOING TO SCHOOL 10601	36
16 H LABOUR DISPUTE 21439	75
<ul> <li>17 J UNPAID OR PARTIALLY PAID VACATION</li> <li>21 F TEMPORARY LAYOFF DUE TO SEASONAL CONDITIONS 37582</li> </ul>	23 7381 153
22 G TEMPORARY LAYOFF DUE TO NON-SEASON CONDITION 37744	122
25 M AN ON-CALL ARRANGEMENT	11 3644
41 L FOUND A NEW JOB	14 5164
42 NOTHER	32 6519
51 A OWN ILLNESS 79562	246
52 B ACCIDENT 18724	48
53 C PREGNANCY 46921	130
54 D PERSONAL OR FAMILY RESPONSIBILITIES 12067	33
55 I FULLY PAID VACATION	1 203
56 K FULLY PAID EDUCATION LEAVE	2 248
ALSO INCORPORATES Q125 THIS VARIABLE INDICATES WHETHER THE RE JOB FOR THIS WEEK OR THE REASON FOR NOT WORKING. 53 WEEK LABO WEEK 01 CORRESPONDS TO WEEK 4644. WEEK 53 STARTS ON THE LAST VALUES ARE COMPARABLE FOR 1988, 1989 AND 1990.	OUR FORCE STATUS FOR 1990
vx216 LFS19048 2 352 - 353 LFS19048 JOB STATUS JOB1 1990	
53 WEEK LABOUR FORCE STATUS OF JOB 1 WEEK 1 EN SATURDAY IN 1990. WEEK 53 STARTS ON THE LAST SU	
xxx BLANK 4411306	15092
00 RESPONDENT DID NOT HOLD JOB THIS WEEK 3432326	12348
01 WORKING 10275946	34690

13	E GOING TO SCHOOL 10274	35	
16	H LABOUR DISPUTE 20105	70	
17	J UNPAID OR PARTIALLY PAID VACATION	23	7751
21	F TEMPORARY LAYOFF DUE TO SEASONAL CONDITIONS 33895	131	
22	G TEMPORARY LAYOFF DUE TO NON-SEASON CONDITION 36730	116	
25	M AN ON-CALL ARRANGEMENT	11	3644
41	L FOUND A NEW JOB	14	5164
42	N OTHER	28	5695
51	A OWN ILLNESS 82277	252	
52	B ACCIDENT 17881	46	
53	C PREGNANCY 45212	126	
54	D PERSONAL OR FAMILY RESPONSIBILITIES 11492	31	
55	I FULLY PAID VACATION	1	203
56	K FULLY PAID EDUCATION LEAVE	2	248
JOB FO	INCORPORATES Q125 THIS VARIABLE INDICATES WHETHER THE RESPOND OR THIS WEEK OR THE REASON FOR NOT WORKING. 53 WEEK LABOUR FO 01 CORRESPONDS TO WEEK 4644. WEEK 53 STARTS ON THE LAST SUNDA IS ARE COMPARABLE FOR 1988, 1989 AND 1990. LFS19049 2 354 - 355	RCE STATUS	FOR 1990
LFS19	049 JOB STATUS JOB1 1990		
	EEK LABOUR FORCE STATUS OF JOB 1 WEEK 1 ENDS O JRDAY IN 1990. WEEK 53 STARTS ON THE LAST SUNDAY		ST
xxx	BLANK 4411306	15092	2
00	RESPONDENT DID NOT HOLD JOB THIS WEEK 3544556	12772	
01	WORKING 10168336	34261	
13	E GOING TO SCHOOL 10583	36	
16	H LABOUR DISPUTE	66	

	18649	00	
17	J UNPAID OR PARTIALLY PAID VACATION	24	6976
21	F TEMPORARY LAYOFF DUE TO SEASONAL CONDITIONS 37409	139	
22	G TEMPORARY LAYOFF DUE TO NON-SEASON CONDITION 36494	119	
25	M AN ON-CALL ARRANGEMENT	11	3241
41	L FOUND A NEW JOB	12	4703
42	N OTHER	30	6146
51	A OWN ILLNESS 79826	252	
52	B ACCIDENT 16616	45	

53	C PREGNANCY 42855	123	
54	D PERSONAL OR FAMILY RESPONSIBILITIES 11855	31	
55	I FULLY PAID VACATION	2	467
56	K FULLY PAID EDUCATION LEAVE	1	131

# vx218 LFS19050 2 356 - 357

LFS19050 JOB STATUS JOB1 1990

# 53 WEEK LABOUR FORCE STATUS OF JOB 1 WEEK 1 ENDS ON THE FIRST SATURDAY IN 1990. WEEK 53 STARTS ON THE LAST SUNDAY IN 1990.

х	<b>KX BLANK</b> 4411306	15092	
0	0 RESPONDENT DID NOT HOLD JOB THIS WEEK 3565880	12861	
0	1 WORKING 10152753	34183	
1	3 E GOING TO SCHOOL	30	7880
1	6 H LABOUR DISPUTE 17214	61	
1	7 J UNPAID OR PARTIALLY PAID VACATION	25	6933
2	1 F TEMPORARY LAYOFF DUE TO SEASONAL CONDITIONS 39536	150	
2	2 G TEMPORARY LAYOFF DUE TO NON-SEASON CONDITION 37227	120	
2	5 M AN ON-CALL ARRANGEMENT	12	3407
4	1 L FOUND A NEW JOB	12	4703
4	2 NOTHER	28	5608
5	1 A OWN ILLNESS 76993	241	
5	2 B ACCIDENT 15757	46	
5	3 C PREGNANCY 42745	121	
5	4 D PERSONAL OR FAMILY RESPONSIBILITIES 11611	31	
5	5 I FULLY PAID VACATION	2	467
5	6 K FULLY PAID EDUCATION LEAVE	1	131

ALSO INCORPORATES Q125 THIS VARIABLE INDICATES WHETHER THE RESPONDENT WORKED THIS JOB FOR THIS WEEK OR THE REASON FOR NOT WORKING. 53 WEEK LABOUR FORCE STATUS FOR 1990 WEEK 01 CORRESPONDS TO WEEK 4644. WEEK 53 STARTS ON THE LAST SUNDAY IN 1990.(WK 4696) VALUES ARE COMPARABLE FOR 1988, 1989 AND 1990.

vx219 LFS19051 2 358 - 359 LFS19051 JOB STATUS JOB1 1990

53 WEEK LABOUR FORCE STATUS OF JOB 1 WEEK 1 ENDS ON THE FIRST SATURDAY IN 1990. WEEK 53 STARTS ON THE LAST SUNDAY IN 1990.

ххх	BLANK	15092	2
	4411306		
00	RESPONDENT DID NOT HOLD JOB THIS WEEK 3638092	13124	
01	WORKING 10064615	33882	
13	E GOING TO SCHOOL	28	7460
16	H LABOUR DISPUTE 13931	56	
17	J UNPAID OR PARTIALLY PAID VACATION	23	7550
21	F TEMPORARY LAYOFF DUE TO SEASONAL CONDITIONS 45465	164	
22	G TEMPORARY LAYOFF DUE TO NON-SEASON CONDITION 48398	148	
25	M AN ON-CALL ARRANGEMENT	9	2504
41	L FOUND A NEW JOB	10	4259
42	N OTHER	29	6992
51	A OWN ILLNESS 77809	249	
52	B ACCIDENT 16665	46	
53	C PREGNANCY 43900	123	
54	D PERSONAL OR FAMILY RESPONSIBILITIES 10614	30	
55	I FULLY PAID VACATION	2	456
56	K FULLY PAID EDUCATION LEAVE	1	131
)B FC EEK (	NCORPORATES Q125 THIS VARIABLE INDICATES WHETHER THE RESPOND OR THIS WEEK OR THE REASON FOR NOT WORKING. 53 WEEK LABOUR FO D1 CORRESPONDS TO WEEK 4644. WEEK 53 STARTS ON THE LAST SUNDA S ARE COMPARABLE FOR 1988, 1989 AND 1990. LFS19052 2 360 - 361	RCE STATUS	FOR 1990
FS190	052 JOB STATUS JOB1 1990		
	EEK LABOUR FORCE STATUS OF JOB 1 WEEK 1 ENDS O RDAY IN 1990. WEEK 53 STARTS ON THE LAST SUNDAY		ST
xxx	BLANK 4411306	15092	2
00	RESPONDENT DID NOT HOLD JOB THIS WEEK 3696869	13355	
~ 1	WORKING	33530	

# Г

xxx	BLANK 4411306	15092	
00	RESPONDENT DID NOT HOLD JOB THIS WEEK 3696869	13355	
01	WORKING 9975740	33530	
13	E GOING TO SCHOOL	19	5031
16	H LABOUR DISPUTE 12145	41	
17	J UNPAID OR PARTIALLY PAID VACATION 12091	41	
21	F TEMPORARY LAYOFF DUE TO SEASONAL CONDITIONS 56155	205	
22	G TEMPORARY LAYOFF DUE TO NON-SEASON CONDITION 57917	199	
25	M AN ON-CALL ARRANGEMENT	14	3367
41	L FOUND A NEW JOB	9	3967

42	N OTHER 12217	49		
51	A OWN ILLNESS 79450	252		
52	B ACCIDENT 16665	46		
53	C PREGNANCY 44697	126		
54	D PERSONAL OR FAMILY RESPONSIBILITIES 10784	32		
55	I FULLY PAID VACATION	5	1617	
56	K FULLY PAID EDUCATION LEAVE	1	131	

vx221 LFS19053 2 362 - 363

LFS19053 JOB STATUS JOB1 1990

### 53 WEEK LABOUR FORCE STATUS OF JOB 1 WEEK 1 ENDS ON THE FIRST SATURDAY IN 1990. WEEK 53 STARTS ON THE LAST SUNDAY IN 1990.

ххх	BLANK 4411306	15092	
00	RESPONDENT DID NOT HOLD JOB THIS WEEK 3743102	13522	
01	WORKING 9978420	33540	
13	E GOING TO SCHOOL	17	4664
16	H LABOUR DISPUTE	32	9694
17	J UNPAID OR PARTIALLY PAID VACATION 10365	28	
21	F TEMPORARY LAYOFF DUE TO SEASONAL CONDITIONS 45132	170	
22	G TEMPORARY LAYOFF DUE TO NON-SEASON CONDITION 45763	153	
25	M AN ON-CALL ARRANGEMENT	9	2504
41	L FOUND A NEW JOB	7	3251
42	N OTHER 10046	42	
51	A OWN ILLNESS 70732	216	
52	B ACCIDENT 14874	42	
53	C PREGNANCY 40518	115	
54	D PERSONAL OR FAMILY RESPONSIBILITIES	25	8205
55	I FULLY PAID VACATION	5	1442
56	K FULLY PAID EDUCATION LEAVE	1	131

ALSO INCORPORATES Q125 THIS VARIABLE INDICATES WHETHER THE RESPONDENT WORKED THIS JOB FOR THIS WEEK OR THE REASON FOR NOT WORKING. 53 WEEK LABOUR FORCE STATUS FOR 1990 WEEK 01 CORRESPONDS TO WEEK 4644. WEEK 53 STARTS ON THE LAST SUNDAY IN 1990.(WK 4696) VALUES ARE COMPARABLE FOR 1988, 1989 AND 1990.

xxx	BLANK	15092
00	4411306 RESPONDENT DID NOT HOLD JOB THIS WEEK	13870
	3837698	
-	WORKING 9886209	33202
13	E GOING TO SCHOOL 4664	17
16	H LABOUR DISPUTE 9694	32
17	J UNPAID OR PARTIALLY PAID VACATION 10365	28
21	F TEMPORARY LAYOFF DUE TO SEASONAL CONDITIONS 45132	170
22	G TEMPORARY LAYOFF DUE TO NON-SEASON CONDITION 43749	150
25	M AN ON-CALL ARRANGEMENT 2504	9
41	L FOUND A NEW JOB 3251	7
42	N OTHER 9764	36
51	A OWN ILLNESS 70732	216
52	B ACCIDENT 14874	42
53	C PREGNANCY 40518	115
54	D PERSONAL OR FAMILY RESPONSIBILITIES 8205	25
55	I FULLY PAID VACATION 1354	4
56	K FULLY PAID EDUCATION LEAVE	1 131
ASC WE E FI	ARIABLE INDICATES WHETHER THE RESPONDENT WORKED THIS JO ON FOR NOT WORKING. 53 WEEK LABOUR FORCE STATUS FOR 1990 EK 4644. WEEK 53 STARTS ON THE LAST SUNDAY IN 1990.(WK 4696) RST FULL WEEK IN 1991. IT IS AN INDICATION TO ASSESS WHETHER ALUES ARE COMPARABLE FOR 1988, 1989 AND 1990.	WEEK 01 CORRESPONDS STATUS FOR THIS JOB IN
23 /KE	JWKE901 2 366 - 367 901 TOTAL WEEKS EMPLOYED JOB1 1990 *DV	
/ F	OR WEEKS EMPLOYED AT JOB IN 1990.	
xxx	BLANK DID NOT WORK AT JOB IN 1990 4411306	15092
ууу	01:53 13988843	47924

DVHRJ190 TOTAL HOURS WORKED JOB1 1990 *DV TOTAL HOURS WORKED AT THIS JOB IN 1990	
xxx BLANK DID NOT WORK AT JOB IN 1990 4411306	15092
0000 SELF EMPLOYED JOB 2004393	7859
yyy 0001:8860 11984449	40065
ACTUAL HOURS WORKED AT JOB BASED ON USUAL HOURS WORKED P ACTUAL WEEKS WORKED DURING THE CALENDAR YEAR.	ER 4 WEEK PERIOD AND THE
x225 J1PATH90 <b>1 372 - 372</b> J1PATH90 NUMBER INTERRUPTIONS JOB1 - WORK PATTERN 1990	
PATH FLAG FOR 1990 WORK PATTERN	
xxx BLANK DID NOT WORK AT JOB IN 1990 4411306	15092
0 NO WORK INTERRUPTIONS OR ON CALL WORKERS 10978386	36528
1 ONE WORK INTERRUPTION 859803	2982
2 TWO WORK INTERRUPTIONS 111337	399
3 THREE WORK INTERRUPTIONS	104 22660
4 FOUR WORK INTERRUPTIONS	31 8154
5 FIVE OR MORE WORK INTERRUPTIONS	21 4110
6 SELF-EMPLOYED 2004393	7859
THIS FIELD SPECIFIES THE NUMBER OF INTERRUPTIONS OR ABSENCES BLOCK. IN 1987 SELF-EMPLOYED COULD FOLLOW ANY OF PATHS 0 TO S JNPAID ABSENCE FROM JOB FOR ONE WEEK OR MORE. A WORK INTER BY A RETURN TO THE SAME JOB. IF A RESPONDENT RETURNED TO WC AND WAS ENGAGED IN THE SAME JOB ACTIVITY OR DUTIES AS PERFOF JOB, WITH OR WITHOUT A CHANGE IN THE USUAL WAGE OR SALARY RI THE SITUATION WAS CONSIDERED A WORK INTERRUPTION. IF AN EMPI RESPONDENT'S WAGE OR SALARY DURING AN ABSENCE FROM OR A S PERIOD WAS NOT CONSIDERED A WORK INTERRUPTION. IF WAGES OR ANOTHER SOURCE E.G., WORKERS COMPENSATION THEN PERIOD WAS NTERRUPTION. SINCE A WORK INTERRUPTION IS DEFINED AS AN UNP POSSIBLE THAT MULTIPLE JOB HOLDERS COULD BE WORKING AT ONE WORK INTERRUPTION IN A SECOND JOB.	5. WORK INTERRUPTION - IS AN RUPTION MUST BE FOLLOWED RK FOR THE SAME EMPLOYER RMED BEFORE LEAVING THE ECEIVED BY THE RESPONDENT, LOYER CONTINUES TO PAY A TOPPAGE OF WORK, THIS SALARIES WERE PAID BY S TREATED AS A WORK AID ABSENCE FROM A JOB, IT IS
x226 Q26J190 1 373 - 373 Q26J190 WORK EMPLOYER BEFORE JOB1 1990 DIDWORK FOR THIS EMPLOYER BEFORE 1990?	
xxx BLANK	55123
16411787	
16411787 1 YES 599155	2752

1297550 3 YES, BEFORE JAN 1, 1989	431 91656
xxx	
vx227 STWBFJ1 <b>4</b> 374 - 377 STWBFJ1 BEFORE 1990 WHEN LAST WORK JOB1 1990	
Q27 WHEN BEFORE 1990 DIDLAST WORK AT THIS JOB' SUNDAY DEC. 31, 1900).	? (WEEKS SINCE
xxx BLANK 17800993	60264
yyy 0000:9999 599155	2752
THE VALUE CORRESPONDS TO THE WEEK NUMBER SINCE DECEMBER 31, 1988 WEEK 53 = 4591 1989 WEEK 01 = 4592 1989 WEEK 53 = 4644 1990 WEEk 4696.	
vx228 Q28J190 1 378 - 378 Q28J190 WORK JOB BEFORE JOB1 1990	
Q28 AT THAT TIME, DIDHAVE THE SAME JOB WITH THIS	S EMPLOYER?
xxx BLANK 17800993	60264
1 YES	2640
572586 2 NO	112 26569
XXX	
vx229 Q29J190 <b>2 379 - 380</b> Q29J190 MAIN REASON ABSENCE JOB1 1990	
Q29 WHAT IS THE MAIN REASON FOR THIS ABSENCE FR ITEM 27) TO (REPEAT DATE IN ITEM 19)?	OM (REPEAT DATE IN
xxx BLANK 17827562	60376
13 E GOING TO SCHOOL 119148	453
<ul><li>16 H LABOUR DISPUTE</li><li>17 J UNPAID OR PARTIALLY PAID VACATION 14900</li></ul>	37 1964 58
21 F TEMPORARY LAYOFF DUE TO SEASONAL CONDITIONS 197952	1124
22 G TEMPORARY LAYOFF DUE TO NON-SEASON CONDITION 93014	387
25 M AN ON-CALL ARRANGEMENT 22002	108
41 L FOUND A NEW JOB 10212	42
42 NOTHER	121
22505	

52	B ACCIDENT 10500	36	
53	C PREGNANCY 32096	95	
54	D PERSONAL OR FAMILY RESPONSIBILITIES	33	6054
55	I FULLY PAID VACATION	3	556
56	K FULLY PAID EDUCATION LEAVE	3	383
xxx			
vx230 Q30J1	Q30J190 <b>1 381 - 381</b> 90 ABSENCE SCHOOL VACATION JOB1 1990		
Q30	NTERVIEWER CHECK ITEM 29		

xxx BLANK 17827562	60376
1 IF CODE I OR K IN ITEM 29	6 940
2 OTHERWISE 571647	2634

# ITEM 29, WHAT IS THE MAIN REASON FOR THIS ABSENCE I-FULLY PAID VACATION K-FULLY PAID EDUCATION LEAVE.

vx231 Q31A1J1 **1** 382 - 382

Q31A1J1 UNEMPLOYMENT INCURANCE ABSENCE INCOME JOB1 1990

NDS OF FINANCIAL
60382
1398
1236

vx232 Q31A2J1 **2** 383 - 384 Q31A2J1 WEEKS UNEMPLOYMENT INSURANCE INCOME JOB1 1990

HOW MANY WEEKS OF UNEMPLOYMENT INSURANCE DID...RECEIVE FOR THIS ABSENCE?

	BLANK 18153885		61618		
	WEEKS 246263		1398		
XXX					
vx233	Q31B1J1	1	385 - 385		
Q31B1J	Q31B1J1 WORKERS COMPENSATION ABSENCE INCOME JOB1 1990				

Q31 DID...RECEIVE ANY OF THE FOLLOWING KINDS OF FINANCIAL COMPENSATION FOR THIS ABSENCE?

60382

9762

33

2 NO - WORKER'S COMPENSATION 561885	2601
XXX	
vx234 Q31B2J1 2 386 - 387 Q31B2J1 WEEKS WORKERS COMPENSATION INCOME JOB1 1990	
HOW MANY WEEKS OF WORKER'S COMPENSATION I ABSENCE?	DIDRECEIVE FOR THIS
xxx BLANK 18390387	62983
00:99 WEEKS 9762	33
xxx	
vx235 Q31C1J1 <b>1 388 - 388</b> Q31C1J1 GROUP INSURANCE ABSENCE INCOME JOB1 1990	
Q31 DIDRECEIVE ANY OF THE FOLLOWING KINDS C COMPENSATION FOR THIS ABSENCE?	OF FINANCIAL
xxx BLANK 17828502	60382
1 YES - GROUP INSURANCE	17 5633
2 NO - GROUP INSURANCE 566014	2617
ХХХ	
vx236 Q31C2J1 <b>2 389 - 390</b> Q31C2J1 WEEKS GROUP INSURANCE INCOME JOB1 1990	
HOW MANY WEEKS OF GROUP INSURANCE DIDREG	CEIVE FOR THIS ABSENCE?
xxx BLANK 18394515	62999
00:99 WEEKS 5633	17
ххх	
vx237 Q31D1J1 1 391 - 391 Q31D1J1 AUTOMOBILE INSURANCE ABSENCE INCOME JOB1 1990	
Q31 DIDRECEIVE ANY OF THE FOLLOWING KINDS C COMPENSATION FOR THIS ABSENCE?	OF FINANCIAL
xxx BLANK	60382
17828502 1 YES - AUTOMOBILE INSURANCE	7 1745
2 NO - AUTOMOBILE INSURANCE	2627

xxx BLANK 17828502

1 YES - WORKER'S COMPENSATION

XXX	
x238 Q31D2J1 <mark>2 392 - 393</mark> Q31D2J1 WEEKS AUTOMOBILE INSURANCE INCOME JOB1 1990	
HOW MANY WEEKS OF AUTOMOBILE INSURANCE E ABSENCE?	DIDRECEIVE FOR THIS
XXX BLANK	63009
18398403 00:99 WEEKS	7
1745	,
XXX	
rx239 Q31E1J1 <b>1 394 - 394</b> Q31E1J1 EMPLOYER FULL PAY ABSENCE INCOME JOB1 1990	
Q31 DIDRECEIVE ANY OF THE FOLLOWING KIND ( COMPENSATION FOR THIS ABSENCE?	OF FINANCIAL
xxx BLANK 17828502	60382
1 YES - FULL PAY FROM THIS EMPLOYER	13 3433
2 NO - FULL PAY FROM THIS EMPLOYER 568213	2621
xxx	
x240 Q31E2J1 <b>2 395 - 396</b> Q31E2J1 WEEKS EMPLOYER FULL PAY INCOME JOB1 1990	
HOW MANY WEEKS OF FULL PAY FROM THIS EMPL THIS ABSENCE?	OYER DIDRECEIVE FOR
xxx BLANK 18396715	63003
00:99 WEEKS	13
3433	
xxx rx241 Q31F1J1 <b>1 397 - 397</b>	
Q31F1J1 EMPLOYER PARTIAL PAY ABSENCE INCOME JOB1 1990	
Q31 DIDRECEIVE ANY OF THE FOLLOWING KIND ( COMPENSATION FOR THIS ABSENCE?	OF FINANCIAL
xxx BLANK 17828502	60382
1 YES - PARTIAL PAY FROM THIS EMPLOYER	16 5510
2 NO - PARTIAL PAY FROM THIS EMPLOYER	2618

vx242 Q31F2J1 2 398 - 399 Q31F2J1 WEEKS EMPLOYER PARTIAL PAY INCOME JOB1 1990						
HOW MANY WEEKS OF PARTIAL PAY FROM THIS EMPLOYER DIDRECEIVE FOR THIS ABSENCE?						
xxx BLANK 18394638	63000					
00:99 WEEKS 5510	16					
ххх						
vx243 Q31G1J1 <b>1 400 - 400</b> Q31G1J1 FINANCIAL COMPENSATION ABSENCE INCOME JOB1 1990						
Q31 DIDRECEIVE ANY OF THE FOLLOWING KIND OF FINA COMPENSATION FOR THIS ABSENCE?	NCIAL					
xxx BLANK 17828502	60382					
<ol> <li>YES - ANY OTHER FINANCIAL COMPENSATION</li> <li>NO - ANY OTHER FINANCIAL COMPENSATION 567274</li> </ol>	23 4372 2611					
ххх						
vx244 Q31G2J1 <b>2 401 - 402</b> Q31G2J1 WEEKS FINANCIAL COMPENSATION INCOME JOB1 1990						
HOW MANY WEEKS OF ANY OTHER FINANCIAL COMPENSATION DIDRECEIVE FOR THIS ABSENCE?						
xxx BLANK 18395776	62993					
00:99 WEEKS 4372	23					
ххх						
vx245 Q32J190 <b>1 403 - 403</b> Q32J190 ABSENCE DUE TO ILLNESS ACCIDENT PREGNANCY JOB1 1990						
Q32 INTERVIEWER CHECK ITEM 29						
xxx BLANK 17828502	60382					
1 IF CODE A, B OR C IN ITEM 29 92042	312					
2 OTHERWISE 479604	2322					
ITEM 29, WHAT IS THE MAIN REASON FOR THIS ABSENCE A-OWN ILLNESS B-A	ACCIDENT C-PREGNANCY					
<b>vx246</b> Q33J190 <b>1 404 - 404</b> Q33J190 LOOKED FOR WORK BEFORE JOB1 1990						

Q33 DIDLOOK FOR WORK AT ANY TIME DURING THIS ABSENCE?							
ххх	BLANK 17920544					60694	
1)	(FS				ç	006	

159	756	
2 NO 319	848	1416

ххх

vx247 Q34AJ1 <b>1 405 - 405</b> Q34AJ1 METHOD 1 FIND WORK BEFORE JOB1 1990		
Q34 WHAT DIDDO TO FIND WORK DURING THIS ABSENCE?		
xxx BLANK 18240392	621	10
0 OTHER	9	875
1 CHECK WITH/REGISTERED AT: C.E.C. 110508	645	
2 CHECKED WITH OTHER PUBLIC EMPLOYMENT AGENCY	3	975
3 CHECKED WITH: PRIVATE EMPLOYMENT AGENCY	3	433
4 CHECKED WITH: UNION	22	5306
5 CHECKED WITH: EMPLOYERS DIRECTLY	199	37381
6 CHECKED WITH: FRIENDS OR RELATIVES	11	2796
7 PLACED OR ANSWERED JOB ADS	3	444
8 LOOKED AT JOB ADS	6	462
9 NOT STATED	5	574

#### ххх

vx248 Q34BJ1 **1 406 - 406** Q34BJ1 METHOD 2 FIND WORK BEFORE JOB1 1990

# Q34 WHAT DID...DO TO FIND WORK DURING THIS ABSENCE?62362xxxBLANK<br/>18281546623620OTHER0

1	CHECK WITH/REGISTERED AT: C.E.C.	4	503
2	CHECKED WITH OTHER PUBLIC EMPLOYMENT AGENCY	17	5666
3	CHECKED WITH: PRIVATE EMPLOYMENT AGENCY	0	0
4	CHECKED WITH: UNION	25	5278
5	CHECKED WITH: EMPLOYERS DIRECTLY	431	76827
6	CHECKED WITH: FRIENDS OR RELATIVES	64	12120
7	PLACED OR ANSWERED JOB ADS	17	2137
8	LOOKED AT JOB ADS	91	15497
9	NOT STATED	5	574

#### ххх

vx249 Q34CJ1 **1 407 - 407** Q34CJ1 METHOD 3 FIND WORK BEFORE JOB1 1990

# Q34 WHAT DID...DO TO FIND WORK DURING THIS ABSENCE?

<ul> <li>0 OTHER</li> <li>1 CHECK WITH/REGISTERED AT: C.E.C.</li> <li>2 CHECKED WITH OTHER PUBLIC EMPLOYMENT AGENCY</li> </ul>		65
	0	0
2 CHECKED WITH OTHER PUBLIC EMPLOYMENT AGENCY	0	0
	0	0
3 CHECKED WITH: PRIVATE EMPLOYMENT AGENCY	3	1466
4 CHECKED WITH: UNION	2	510
5 CHECKED WITH: EMPLOYERS DIRECTLY	26	6578
6 CHECKED WITH: FRIENDS OR RELATIVES	106	19846
7 PLACED OR ANSWERED JOB ADS	62	11683
8 LOOKED AT JOB ADS	147	27690
9 NOT STATED	5	574

#### ххх

vx250 Q34DJ1 **1 408 - 408** Q34DJ1 METHOD 4 FIND WORK BEFORE JOB1 1990

# Q34 WHAT DID...DO TO FIND WORK DURING THIS ABSENCE?

xx BLANK	628	56
18370018		
OTHER	0	0
CHECK WITH/REGISTERED AT: C.E.C.	0	0
CHECKED WITH OTHER PUBLIC EMPLOYMENT AGENCY	0	0
CHECKED WITH: PRIVATE EMPLOYMENT AGENCY	0	0
CHECKED WITH: UNION	1	878
CHECKED WITH: EMPLOYERS DIRECTLY	1	431
CHECKED WITH: FRIENDS OR RELATIVES	5	489
PLACED OR ANSWERED JOB ADS	24	3031
LOOKED AT JOB ADS	124	24726
NOT STATED	5	574

#### ххх

vx251 Q35J190 **1 409 - 409** Q35J190 WANT JOB DURING ABSENCE JOB1 1990

Q35 DIDWANT A JOB AT ANY TIME DURING T	THIS ABSENCE?
xxx BLANK 18080300	61600
1 YES	<b>283</b> 47998
2 NO 271850	1133
ххх	

vx252 Q36J190 **1 410 - 410** Q36J190 REASON COULD NOT TAKE JOB1 1990

Q36 WAS THERE ANY REASON ... COULD NOT TAKE A JOB DURING THIS

### **ABSENCE?**

x	XX BLANK	6182	7
	18192394		
0	OTHER	31	6749
1	OWN ILLNESS OR DISABILITY	4	730
2	PERSONAL OR FAMILY RESPONSIBILITIES	9	1047
3	GOING TO SCHOOL	30	7466
4	ALREADY HAD A JOB	25	4863
5	NO REASON 186900	1090	

#### ххх

vx253 Q37J190 <b>1 411 - 411</b> Q37J190 INTERVIEWER CHECK PAID WORK JOB1 1990	
Q37 INTERVIEWER CHECK ITEM 15	
xxx BLANK 18192394	61827
1 IF CODE 1 IN ITEM 15 207723	1188
2 IF CODE 2 OR 6 IN ITEM 15	1 32
3 OTHERWISE	0 0
IF CODE 1 (PAID WORKER) ITEM 15 GO TO Q56. IF CODE 2 IN ITEM 15 TO Q120.	GO TO Q124. IF OTHERWISE GO
vx254 Q23CKJ1 <b>1 412 - 412</b> Q23CKJ1 WORK STATUS START 1990 SKIP JOB1 1990	
Q23 INTERVIEWER CHECK ITEM WHETHER RESPON AT THE START OF 1990.	NDENT WORKED AT THIS JOB

хх	X BLANK NOT APPLICABLE
	4411306
1	WORKING AT START OF 1990

11847193

2 NOT WORKING AT START OF 1990 2141649

THIS QUESTION USED TO DETERMINE WHETHER THERE WAS A PERIOD OF NON-WORK AT THE BEGINNING OF THE YEAR BEFORE THIS JOB OR BETWEEN JOBS. IF WORKED THIS JOB 010190 GO TO Q24. OTHERWISE GO TO Q25.

vx255 STWKJ901 **4 413 - 416** STWKJ901 START WEEK JOB1 1990

START WEEK OF JOB IN 1990. (WEEKS SINCE SUNDAY DEC. 31, 1900)

BLANK 4411306	15092
0001:9999 13988843	47924

THE VALUE CORRESPONDS TO THE WEEK NUMBER SINCE DECEMBER 31, 1900. WEEK NUMBER 4644

15092

39411

CORRESPONDS TO WEEK ONE OF 1990 WHICH ENDS ON THE FIRST SATURDAY OF 1990. WEEK NUMBER 4696 STARTS ON THE LAST SUNDAY OF 1990 WHICH IS WEEK 53.

NONDER 4090 STARTS ON THE EAST SONDAT OF 1990 WHICH IS WEEK	
vx256 SPWKJ901 <b>4 417 - 420</b> SPWKJ901 STOP WEEK JOB1 1990	
STOP WEEK OF JOB IN 1990. (WEEKS SINCE SUNDAY	DEC. 31, 1900)
xxx BLANK 4411306	15092
yyy 0001:9999 13988843	47924
THE VALUE CORRESPONDS TO THE WEEK NUMBER SINCE DECEMBER THE JOB IS THE STOP WEEK RELATIVE TO THIS REFERENCE YEAR. IF T DECEMBER 31ST THEN THE SURVEY WEEK (4696) IS SHOWN IN THE FIE LONGITUDINAL FILES, THE JOB END DATE FROM NEXT YEARS INFORMA BE USED AS THE STOP WEEK FOR THE JOB.	HE JOB CONTINUES PAST LD. FOR CONTINUING JOBS ON
vx257 SPYRJ190 2 421 - 422 SPYRJ190 JOB STOP YEAR JOB1 1990	
STOP YEAR OF JOB	
xxx BLANK - JOB DID NOT END OR NO JOB 14457038	48787
yyy 90:91 3943110	14229
XXX	
Q100J190 MAIN REASON LEFT JOB1 1990 Q100 WHAT WAS THE MAIN REASONLEFT THAT JOB ITEM 22)?(1988 CODING)	ON (REPEAT DATE IN
XXX BLANK	48787
14457038 11 A OWN ILLNESS OR DISABILITY 115616	406
12 B PERSONAL OR FAMILY RESPONSIBILITIES 150133	531
13 C GOING TO SCHOOL 529715	1877
16 O LABOUR DISPUTE	18 5631 424
18 G MOVE TO A NEW RESIDENCE 116362	424
19 H RETIREMENT 260465	938
21 M SEASONAL NATURE OF JOB 414673	2154
22 N PERMANENT LAYOFF 539533	2014
23 L COMPANY MOVING OR GOING OUT OF BUSINESS 238834	702
27 P DISMISSAL BY EMPLOYER 102513	295
31	

<b>31 F LOW PAY</b> 112948	374
32 I NO OPPORTUNITY FOR ADVANCEMENT 61106	175
34 E WORKING CONDITIONS 168481	619
40 J WORRIED ABOUT JOB SECURITY-REDUCTION IN HOURS	209
67217 41 D FOUND A NEW JOB	2472
748287 42 K OR Q OTHER	1021
311598 69 Z UNKNOWN	<b>0</b> 0
ALSO INCORPORATES Q125 ITEM 22 WHEN DIDLAST WORK AT THIS JOB	OR BUSINESS?
vx259 Q40901 <b>1 425 - 425</b> Q40901 NON WORKING PERIOD BEFORE JOB1 1990	
Q40 IS THERE A PERIOD OF A WEEK OR MORE PRIOR TO ITEM 19) DURING WHICHDID NOT WORK AT ANY JOB?	O (REPEAT DATE IN
xxx BLANK 4411306	15092
1 YES	8513
2141649 2 NO	39411
	00111
11847193	00111
11847193 xxx	
xxx vx260 STWKN01 <b>4</b> 426 - 429	
xxx vx260 STWKN01 4 426 - 429 STWKN01 START WEEK FIRST NON WORKING BEFORE JOB1 1990 START WEEK FIRST NON WORKING PERIOD (NO SPELL) (WEEKS SINCE SUNDAY DEC. 31, 1900) xxx BLANK	
xxx vx260 STWKN01 4 426 - 429 STWKN01 START WEEK FIRST NON WORKING BEFORE JOB1 1990 START WEEK FIRST NON WORKING PERIOD (NO SPELL) (WEEKS SINCE SUNDAY DEC. 31, 1900)	OR DATE AT AGE 15
xxx vx260 STWKN01 4 426 - 429 STWKN01 START WEEK FIRST NON WORKING BEFORE JOB1 1990 START WEEK FIRST NON WORKING PERIOD (NO SPELL) (WEEKS SINCE SUNDAY DEC. 31, 1900) xxx BLANK 16258499	OR DATE AT AGE 15 54503
xxx vx260 STWKN01 4 426 - 429 STWKN01 START WEEK FIRST NON WORKING BEFORE JOB1 1990 START WEEK FIRST NON WORKING PERIOD (NO SPELL) (WEEKS SINCE SUNDAY DEC. 31, 1900) xxx BLANK 16258499 yyy 0001:9999	OR DATE AT AGE 15 54503 8513 PROVIDED IN THIS FIELD RTHDAY IS RANDOMLY . THE 15TH BIRTHDAY
xxx vx260 STWKN01 4 426 - 429 STWKN01 START WEEK FIRST NON WORKING BEFORE JOB1 1990 START WEEK FIRST NON WORKING PERIOD (NO SPELL) (WEEKS SINCE SUNDAY DEC. 31, 1900) xxx BLANK 16258499 yyy 0001:9999 2141649 A RANDOMLY GENERATED WEEK IN THE YEAR OF THE 15TH BIRTHDAY IS WHEN THE RESPONDENT HAS NEVER WORKED IN THEIR LIFETIME. THE BI GENERATED BECAUSE BIRTH DATE WAS NOT CAPTURED IN THIS SURVEY CORRESPONDS TO THE DEFINITION FOR INCLUSION OF A PERSON IN THE	OR DATE AT AGE 15 54503 8513 PROVIDED IN THIS FIELD RTHDAY IS RANDOMLY . THE 15TH BIRTHDAY
<pre>xxx  xx260 STWKN01 4 426-429 STWKN01 START WEEK FIRST NON WORKING BEFORE JOB1 1990  START WEEK FIRST NON WORKING PERIOD (NO SPELL) (WEEKS SINCE SUNDAY DEC. 31, 1900)  xxx BLANK     16258499     yy 0001:9999     2141649  A RANDOMLY GENERATED WEEK IN THE YEAR OF THE 15TH BIRTHDAY IS WHEN THE RESPONDENT HAS NEVER WORKED IN THEIR LIFETIME. THE BI GENERATED BECAUSE BIRTH DATE WAS NOT CAPTURED IN THIS SURVEY CORRESPONDS TO THE DEFINITION FOR INCLUSION OF A PERSON IN THE CORRESPONDS TO THE WEEK NUMBER SINCE DECEMBER 31, 1900.  xx261 NEVWBJ1 1 430-430 </pre>	OR DATE AT AGE 15 54503 8513 PROVIDED IN THIS FIELD RTHDAY IS RANDOMLY . THE 15TH BIRTHDAY
xxx x2260 STWKN01 4 426 - 429 STWKN01 START WEEK FIRST NON WORKING BEFORE JOB1 1990 START WEEK FIRST NON WORKING PERIOD (NO SPELL) (WEEKS SINCE SUNDAY DEC. 31, 1900) xxx BLANK 16258499 yy 0001:9999 2141649 A RANDOMLY GENERATED WEEK IN THE YEAR OF THE 15TH BIRTHDAY IS WHEN THE RESPONDENT HAS NEVER WORKED IN THEIR LIFETIME. THE BI GENERATED BECAUSE BIRTH DATE WAS NOT CAPTURED IN THIS SUVEY CORRESPONDS TO THE DEFINITION FOR INCLUSION OF A PERSON IN THE CORRESPONDS TO THE WEEK NUMBER SINCE DECEMBER 31, 1900. XX261 NEVWBJ1 1 430 - 430 NEVWBJ1 START NON WORK PERIOD JOB1 1990 START OF NON WORKING PERIOD (NO SPELL) XXX BLANK	OR DATE AT AGE 15 54503 8513 PROVIDED IN THIS FIELD RTHDAY IS RANDOMLY . THE 15TH BIRTHDAY
xxx x260 STWKN01 4 426 - 429 STWKN01 START WEEK FIRST NON WORKING BEFORE JOB1 1990 START WEEK FIRST NON WORKING PERIOD (NO SPELL) (WEEKS SINCE SUNDAY DEC. 31, 1900) xxx BLANK 16258499 yy 0001:9999 2141649 A RANDOMLY GENERATED WEEK IN THE YEAR OF THE 15TH BIRTHDAY IS WHEN THE RESPONDENT HAS NEVER WORKED IN THEIR LIFETIME. THE BI GENERATED BECAUSE BIRTH DATE WAS NOT CAPTURED IN THIS SURVEY CORRESPONDS TO THE DEFINITION FOR INCLUSION OF A PERSON IN THE CORRESPONDS TO THE WEEK NUMBER SINCE DECEMBER 31, 1900. XX261 NEVWBJ1 1 430 - 430 NEVWBJ1 START NON WORK PERIOD JOB1 1990 START OF NON WORKING PERIOD (NO SPELL)	OR DATE AT AGE 15 54503 8513 PROVIDED IN THIS FIELD RTHDAY IS RANDOMLY . THE 15TH BIRTHDAY LABOUR FORCE. THE VALUE

(262 Q41901 <b>1 431 - 431</b>		
Q41901 LOOKED FOR WORK BEFORE JOB1 1990		
Q41 DIDLOOK FOR WORK AT ANY TIME DURING THIS F	PERIOD?	
XXX BLANK NOT APPLICABLE	5450	03
16258499 1 YES	4000	
986450	4000	
2 NO 1155199	4513	
xx		
263 Q42A901 <b>1</b> 432 - 432		
242A901 METHOD 1 FIND WORK BEFORE JOB1 1990		
242 WHAT DIDDO TO FIND WORK DURING THIS PERIO	D?	
XXX BLANK	5901	16
17413698 0. OTHER	40	9505
0 OTHER 1 CHECK WITH/REGISTERED AT: C.E.C.	49 2407	8595
546654	2101	
2 CHECKED WITH OTHER PUBLIC EMPLOYMENT AGENCY	87	26679
3 CHECKED WITH: PRIVATE EMPLOYMENT AGENCY	38	12513
4 CHECKED WITH: UNION	96	21304
5 CHECKED WITH: EMPLOYERS DIRECTLY 307527	1116	
6 CHECKED WITH: FRIENDS OR RELATIVES	86	27653
7 PLACED OR ANSWERED JOB ADS	37	13197
8 LOOKED AT JOB ADS	43	11900
9 NOT STATED	41	10428
xx		
264 Q42B901 <b>1 433 - 433</b>		
Q42B901 METHOD 2 FIND WORK BEFORE JOB1 1990		
242 WHAT DIDDO TO FIND WORK DURING THIS PERIO	D?	
XXX BLANK	5998	37
17645647 0 OTHER	0	0
1 CHECK WITH/REGISTERED AT: C.E.C.	33	4813
2 CHECKED WITH OTHER PUBLIC EMPLOYMENT AGENCY		27206
3 CHECKED WITH OTHER FOBLIG EMPLOYMENT AGENCY	38	14570
4 CHECKED WITH: UNION	119	28107
5 CHECKED WITH: EMPLOYERS DIRECTLY	1799	_0.07
404384		
6 CHECKED WITH: FRIENDS OR RELATIVES	395	
110472		

-	LOOKED AT JOB	ADS		344	96750
9	NOT STATED			41	10428
xxx					
vx265	Q42C901	1	434 - 434		

Q42C901 METHOD 3 FIND WORK BEFORE JOB1 1990

xxx BLANK 17918631		61130	
) OTHER	0	0	
1 CHECK WITH/REGISTERED AT: C.E.C.	0	0	
2 CHECKED WITH OTHER PUBLIC EMPLOYMENT AGENCY	0	0	
3 CHECKED WITH: PRIVATE EMPLOYMENT AGENCY	12	8586	
4 CHECKED WITH: UNION	5	1885	
5 CHECKED WITH: EMPLOYERS DIRECTLY	148	40165	
6 CHECKED WITH: FRIENDS OR RELATIVES 113656	518		
7 PLACED OR ANSWERED JOB ADS 101425	423		
3 LOOKED AT JOB ADS 205374	739		
9 NOT STATED	41	10428	

#### ххх

vx266 Q42D901 1 435 - 435 Q42D901 METHOD 4 FIND WORK BEFORE JOB1 1990

xxx BLANK 18182128	621	10
0 OTHER	0	0
1 CHECK WITH/REGISTERED AT: C.E.C.	0	0
2 CHECKED WITH OTHER PUBLIC EMPLOYMENT AGENCY	0	0
3 CHECKED WITH: PRIVATE EMPLOYMENT AGENCY	0	0
4 CHECKED WITH: UNION	2	1220
5 CHECKED WITH: EMPLOYERS DIRECTLY	8	6594
6 CHECKED WITH: FRIENDS OR RELATIVES	17	2911
7 PLACED OR ANSWERED JOB ADS	128	29377
8 LOOKED AT JOB ADS 167490	710	
9 NOT STATED	41	10428

Q43901 vx267 2

436 - 437 Q43901 CONSECUTIVE WEEKS LOOK WORK BEFORE JOB1 1990

Q43 IN HOW MANY CONSECUTIVE WEEKS BEFORE THE START OF THIS JOB WAS...LOOKING FOR WORK?

xxx BLANK NOT APPLICABLE 17413698	59016
01:98 WEEKS 986450	4000
99 NOT STATED	0 0
THIS QUESTION IS AN IMPORTANT ATTEMPT TO SEPARATE THE NON WOP OF JOB SEARCH AND A PERIOD OF NO JOB SEARCH. IT SHOULD BE KEPT SOME PERSONS MAY HAVE LOOKED FOR WORK SEVERAL TIMES DURING	IN MIND HOWEVER THAT
vx268 Q44A901 <b>1 438 - 438</b> Q44A901 TROUBLE LOOK NO INFORMATION JOB1 1990	
Q44A DID ANY OF THE FOLLOWING CAUSE DIFFICULT WORK?	Y WHEN LOOKING FOR
xxx BLANK NOT APPLICABLE 17413698	59016
1 YES - NOT ENOUGH INFORMATION ABOUT AVAILABLE JOB 165033	582
2 NO - NOT ENOUGH INFORMATION ABOUT AVAILABLE JOB 821418	3418
ххх	
vx269 Q44B901 <b>1 439 - 439</b> Q44B901 TROUBLE LOOK NOT RIGHT SKILLS JOB1 1990	
Q44B DID ANY OF THE FOLLOWING CAUSE DIFFICULT WORK?	Y WHEN LOOKING FOR
xxx BLANK NOT APPLICABLE 17413698	59016
1 YES - NO SKILLS OR EXPERIENCE FOR AVAILABLE JOBS 340948	1207
2 NO - NO SKILLS OR EXPERIENCE FOR AVAILABLE JOBS 645502	2793
ххх	
vx270 Q44C901 <b>1 440 - 440</b> Q44C901 TROUBLE LOOK LOW EDUCATION JOB1 1990	
Q44C DID ANY OF THE FOLLOWING CAUSE DIFFICULT WORK?	Y WHEN LOOKING FOR
XXX BLANK NOT APPLICABLE	59016
17413698 1 YES - NOT ENOUGH EDUCATION FOR AVAILABLE JOBS 217202	845
<ul> <li>2 NO - NOT ENOUGH EDUCATION FOR AVAILABLE JOBS 769248</li> </ul>	3155
ххх	
vx271 Q44D901 <b>1 441 - 441</b> Q44D901 TROUBLE LOOK HEALTH JOB1 1990	

#### Q44D DID ANY OF THE FOLLOWING CAUSE ... DIFFICULTY WHEN LOOKING FOR WORK? **XXX** BLANK NOT APPLICABLE 59016 17413698 1 YES - HAVING A LONG-TERM PHYSICAL\MENTAL PROBLEM 114 39383 2 NO - HAVING A LONG-TERM PHYSICAL\MENTAL PROBLEM 3886 947067 ххх Q44E901 442 - 442 vx272 1 Q44E901 TROUBLE LOOK JOB SHORTAGE JOB1 1990 Q44E DID ANY OF THE FOLLOWING CAUSE ... DIFFICULTY WHEN LOOKING FOR WORK? XXX BLANK NOT APPLICABLE 59016 17413698 1 YES - A SHORTAGE OF JOBS IN THE AREA 2350 537014 2 NO - A SHORTAGE OF JOBS IN THE AREA 1650 449436 RESPONSE TO THIS QUESTION MAY BE QUITE SUBJECTIVE. Q44F901 vx273 1 443 - 443 Q44F901 TROUBLE LOOK JOB SHORTAGE JOB1 1990 Q44F DID ANY OF THE FOLLOWING CAUSE ... DIFFICULTY WHEN LOOKING FOR WORK? **XXX** BLANK NOT APPLICABLE 59016 17413698 **1** YES - ANYTHING ELSE 278 98120 2 NO - ANYTHING ELSE 3722 888330 XXX vx274 Q45901 1 444 - 444 Q45901 WANTED JOB DURING PERIOD JOB1 1990 Q45 DID...WANT A JOB AT ANY TIME DURING THIS PERIOD? **XXX** BLANK NOT APPLICABLE 58503 17244949 1 YES 640 130737 2 NO 3873 1024462 ххх vx275 Q46901 445 - 445 1

Q46901 REASON COULD NOT TAKE JOB JOB1 1990

#### Q46 WAS THERE ANY REASON...COULD NOT TAKE A JOB DURING THIS PERIOD?

xxx BLANK NOT APPLICABLE 17282961	58376
0 OTHER	197 57076
1 OWN ILLNESS OR DISABILITY	109 33532
2 PERSONAL OR FAMILY RESPONSIBILITIES	114 30535
3 GOING TO SCHOOL	<b>335</b> 92113
4 ALREADY HAD A JOB	<b>56</b> 11515
5 NO REASON 892417	3829

PERSONS WITH CODES 0 AND 3 ARE NOT CONSIDERED AVAILABLE FOR WORK EVEN IF THEY LOOKED FOR WORK.

vx276	Q47901	1	446 - 446
Q47901	UNEMPLOYM	IENT I	INSURANCE INCOME JOB1 1990

# Q47 DID...RECEIVE UNEMPLOYMENT INSURANCE BENEFITS DURING THIS PERIOD?

xxx BLANK 16258499	54503
1 YES 425436	1831
2 NO 1716213	6682
9 NOT STATED	0 0

#### ххх

vx277 DURN0901 **5 447 - 451** DURN0901 DURATION OF (N0) WORK SPELL JOB1 1990

#### **DURATION OF THE (N0) SPELL**

	BLANK 16258499	54503
ууу	00001:99999 2141649	8513

THE (N0) SPELL REFERS TO THE NON WORKING SPELL BEFORE THE FIRST DAY OF WORK AT THE JOB IN THE CALENDAR YEAR. IF THE PERSON WAS WORKING DURING THE FIRST WEEK OF THE YEAR AT THIS JOB THERE WILL NOT BE A (N0) SPELL PERIOD, SIMILARLY IF THE PERSON WAS WORKING AT ANOTHER JOB DURING THE WEEK BEFORE THIS JOB STARTED, THERE WILL NOT BE A (N0) SPELL RELATIVE TO THIS JOB. THIS DURATION IS THE TOTAL NUMBER OF DAYS.

vx278 SPSTJ190 4 452 - 455 SPSTJ190 STOP WEEK N0 SPELL JOB1 1990

STOP	WEEK NO SPELL START WEEK E1 SPELL	
xxx	BLANK 6415699	22951
ууу	0001:9999 11984449	40065

THE VALUE CORRESPONDS TO THE WEEK NUMBER SINCE DECEMBER 1988 WEEK 53 = 4591 1989 WEEK 01 = 4592 1989 WEEK 53 = 4644 1990 W 4696. THE STOP WEEK OF NON WORKING PERIOD (N0) CORRESPONDS EMPLOYMENT ONE E1 SPELL.	EEK 01 = 4644 1990 WEEK 53 =
vx279 Q55CK901 <b>1</b> 456 - 456	
Q55CK901 INTERVIEWER CHECK PAID WORK JOB1 1990	
Q55 INTERVIEWER CHECK ITEM 15	
xxx BLANK DID NOT WORK AT JOB IN 1990 5833071	20810
1 IF CODE 1 IN ITEM 15 10665264	34755
2 IF CODE 2 OR 6 IN ITEM 15 1018813	4384
3 OTHERWISE 883000	3067
IF CODE 1 (PAID WORKER) ITEM 15 GO TO Q56. IF CODE 1 OR CODE 6 IN OTHERWISE GO TO Q120.	I ITEM 15 GO TO Q124.
vx280         Q56901         1         457 - 457           Q56901         REGULAR WEEKS WORKED JOB1 1990           Q56 IN THE MONTHS THATWORKED AT THIS JOB IN	
THE SAME NUMBER OF WEEKS, OR DID IT VARY FROM	
xxx BLANK 6415699	22951
1 REGULAR SCHEDULE 10927971	35920
2 NOT REGULAR SCHEDULE 1056478	4145
ххх	
vx281 Q57901 <b>1 458 - 458</b> Q57901 IRREGULAR WEEKS BECAUSE ON-CALL JOB1 1990	
Q57 WAS THIS BECAUSE OF AN ON CALL ARRANGEM	ENT?
xxx BLANK 17343670	58871
1 YES 732821	3021
2 NO 323657	1124
xxx	
vx282 Q58901 1 459 - 459	

Q58901 WORKED CONTINUOUSLY NO BREAKS JOB1 1990

Q58 EXCLUDING FULLY PAID VACATION OR	
CONTINUOUSLY AT THIS JOB FROM (BEGIN ITEM 19) UNTIL (REPEAT DATE IN ITEM 22/L WEEK OR MORE?	
xxx BLANK 7148520	25972
1 YES 10245565	33507
2 NO 1006063	3537
XXX	
vx283 SPWE1901 <b>4 460 - 463</b> SPWE1901 FIRST STOP WORKING THIS JOB JOB1 1990	
STOP WEEK E1 SPELL START WEEK N1 SPE DECEMBER 31, 1900)	ELL (WEEKS SINCE SUNDAY
xxx BLANK 6415699	22951
yyy 0001:9999 11984449	40065
	THIS JOB AFTER STARTING WORKING AT THIS PERIOD WORKED AT THIS JOB IN THE
CALENDAR YEAR. THIS IS THE FIRST STOP WORK PERIOD         SINCE DECEMBER 31, 1900. 1988 WEEK 01 = 4539 1988 WE         53 = 4644 1990 WEEK 01 = 4644 1990 WEEK 53 = 4696. THE         CORRESPONDS TO THE START WEEK OF NON WORKING         vx284         DURE1901         5         464 - 468	E PERIOD WORKED AT THIS JOB IN THE D FOR THE JOB. VALUE IS A WEEK NUMBER EK 53 = 4591 1989 WEEK 01 = 4592 1989 WEEK STOP WEEK OF EMPLOYMENT SPELL ONE E1 PERIOD N1.
CALENDAR YEAR. THIS IS THE FIRST STOP WORK PERIOD SINCE DECEMBER 31, 1900. 1988 WEEK 01 = 4539 1988 WE 53 = 4644 1990 WEEK 01 = 4644 1990 WEEK 53 = 4696. THE CORRESPONDS TO THE START WEEK OF NON WORKING VX284 DURE1901 5 464 - 468 DURE1901 DURATION OF E1 EMPLOYMENT SPELL JOB1 1	E PERIOD WORKED AT THIS JOB IN THE D FOR THE JOB. VALUE IS A WEEK NUMBER EK 53 = 4591 1989 WEEK 01 = 4592 1989 WEEK STOP WEEK OF EMPLOYMENT SPELL ONE E1 PERIOD N1.
CALENDAR YEAR. THIS IS THE FIRST STOP WORK PERIOD SINCE DECEMBER 31, 1900. 1988 WEEK 01 = 4539 1988 WE 53 = 4644 1990 WEEK 01 = 4644 1990 WEEK 53 = 4696. THE CORRESPONDS TO THE START WEEK OF NON WORKING vx284 DURE1901 5 464 - 468 DURE1901 DURATION OF E1 EMPLOYMENT SPELL JOB1 1 DURATION OF THE E1 EMPLOYMENT SPELL	E PERIOD WORKED AT THIS JOB IN THE D FOR THE JOB. VALUE IS A WEEK NUMBER EK 53 = 4591 1989 WEEK 01 = 4592 1989 WEEK STOP WEEK OF EMPLOYMENT SPELL ONE E1 PERIOD N1.
CALENDAR YEAR. THIS IS THE FIRST STOP WORK PERIOD SINCE DECEMBER 31, 1900. 1988 WEEK 01 = 4539 1988 WE 53 = 4644 1990 WEEK 01 = 4644 1990 WEEK 53 = 4696. THE CORRESPONDS TO THE START WEEK OF NON WORKING VX284 DURE1901 5 464 - 468 DURE1901 DURATION OF E1 EMPLOYMENT SPELL JOB1 1	E PERIOD WORKED AT THIS JOB IN THE D FOR THE JOB. VALUE IS A WEEK NUMBER EK 53 = 4591 1989 WEEK 01 = 4592 1989 WEEK STOP WEEK OF EMPLOYMENT SPELL ONE E1 PERIOD N1.
CALENDAR YEAR. THIS IS THE FIRST STOP WORK PERIOD SINCE DECEMBER 31, 1900. 1988 WEEK 01 = 4539 1988 WE 53 = 4644 1990 WEEK 01 = 4644 1990 WEEK 53 = 4696. THE CORRESPONDS TO THE START WEEK OF NON WORKING Vx284 DURE1901 5 464 - 468 DURE1901 DURATION OF E1 EMPLOYMENT SPELL JOB1 1 DURATION OF THE E1 EMPLOYMENT SPELL JOB1 1 DURATION OF THE E1 EMPLOYMENT SPELL XXX BLANK 6415699	PERIOD WORKED AT THIS JOB IN THE D FOR THE JOB. VALUE IS A WEEK NUMBER EK 53 = 4591 1989 WEEK 01 = 4592 1989 WEEK STOP WEEK OF EMPLOYMENT SPELL ONE E1 PERIOD N1. 990 22951 40065 AST THE END OF THE CALENDAR YEAR OATE WHICH IS USUALLY JANUARY 4TH OF
CALENDAR YEAR. THIS IS THE FIRST STOP WORK PERIOD SINCE DECEMBER 31, 1900. 1988 WEEK 01 = 4539 1988 WE 53 = 4644 1990 WEEK 01 = 4644 1990 WEEK 53 = 4696. THE CORRESPONDS TO THE START WEEK OF NON WORKING Vx284 DURE1901 5 464 - 468 DURE1901 DURATION OF E1 EMPLOYMENT SPELL JOB1 1 DURATION OF THE E1 EMPLOYMENT SPELL JOB1 1 DURATION OF THE E1 EMPLOYMENT SPELL XXX BLANK 6415699 YYY 00001:99999 11984449 FOR THOSE WHOSE EMPLOYMENT SPELL CONTINUES PA DURATION IS CALCULATED FROM THE EARLIEST SURVEY	PERIOD WORKED AT THIS JOB IN THE D FOR THE JOB. VALUE IS A WEEK NUMBER EK 53 = 4591 1989 WEEK 01 = 4592 1989 WEEK STOP WEEK OF EMPLOYMENT SPELL ONE E1 PERIOD N1. 990 22951 40065 AST THE END OF THE CALENDAR YEAR OATE WHICH IS USUALLY JANUARY 4TH OF
CALENDAR YEAR. THIS IS THE FIRST STOP WORK PERIOD SINCE DECEMBER 31, 1900. 1988 WEEK 01 = 4539 1988 WE 53 = 4644 1990 WEEK 01 = 4644 1990 WEEK 53 = 4696. THE CORRESPONDS TO THE START WEEK OF NON WORKING Vx284 DURE1901 5 464 - 468 DURE1901 DURATION OF E1 EMPLOYMENT SPELL JOB1 1 DURATION OF THE E1 EMPLOYMENT SPELL JOB1 1 DURATION OF THE E1 EMPLOYMENT SPELL XXX BLANK 6415699 Yyy 00001:99999 11984449 FOR THOSE WHOSE EMPLOYMENT SPELL CONTINUES PA DURATION IS CALCULATED FROM THE EARLIEST SURVEY THE FOLLOWING YEAR 1991. THE DURATION IS THE TOTA	PERIOD WORKED AT THIS JOB IN THE D FOR THE JOB. VALUE IS A WEEK NUMBER EK 53 = 4591 1989 WEEK 01 = 4592 1989 WEEK STOP WEEK OF EMPLOYMENT SPELL ONE E1 PERIOD N1. 990 22951 40065 AST THE END OF THE CALENDAR YEAR OATE WHICH IS USUALLY JANUARY 4TH OF
CALENDAR YEAR. THIS IS THE FIRST STOP WORK PERIOD SINCE DECEMBER 31, 1900. 1988 WEEK 01 = 4539 1988 WE 53 = 4644 1990 WEEK 01 = 4644 1990 WEEK 53 = 4696. THE CORRESPONDS TO THE START WEEK OF NON WORKING Vx284 DURE1901 5 464 - 468 DURE1901 DURATION OF E1 EMPLOYMENT SPELL JOB1 1 DURATION OF THE E1 EMPLOYMENT SPELL JOB1 1 DURATION OF THE E1 EMPLOYMENT SPELL XXX BLANK 6415699 Yyy 00001:99999 11984449 FOR THOSE WHOSE EMPLOYMENT SPELL CONTINUES PA DURATION IS CALCULATED FROM THE EARLIEST SURVEY THE FOLLOWING YEAR 1991. THE DURATION IS THE TOTA Vx285 SNEE1901 1 469 - 469 SNEE1901 E1 SPELL NOT ENDED JOB1 1990 E1 SPELL NOT ENDED FLAG XXX BLANK	PERIOD WORKED AT THIS JOB IN THE D FOR THE JOB. VALUE IS A WEEK NUMBER EK 53 = 4591 1989 WEEK 01 = 4592 1989 WEEK STOP WEEK OF EMPLOYMENT SPELL ONE E1 PERIOD N1. 990 22951 40065 AST THE END OF THE CALENDAR YEAR OATE WHICH IS USUALLY JANUARY 4TH OF
CALENDAR YEAR. THIS IS THE FIRST STOP WORK PERIOD SINCE DECEMBER 31, 1900. 1988 WEEK 01 = 4539 1988 WE 53 = 4644 1990 WEEK 01 = 4644 1990 WEEK 53 = 4696. THE CORRESPONDS TO THE START WEEK OF NON WORKING Vx284 DURE1901 5 464 - 468 DURE1901 DURATION OF E1 EMPLOYMENT SPELL JOB1 1 DURATION OF THE E1 EMPLOYMENT SPELL JOB1 1 DURATION OF THE E1 EMPLOYMENT SPELL XXX BLANK 6415699 Yyy 00001:99999 11984449 FOR THOSE WHOSE EMPLOYMENT SPELL CONTINUES PA DURATION IS CALCULATED FROM THE EARLIEST SURVEY THE FOLLOWING YEAR 1991. THE DURATION IS THE TOTA Vx285 SNEE1901 1 469 - 469 SNEE1901 E1 SPELL NOT ENDED JOB1 1990 E1 SPELL NOT ENDED FLAG	PERIOD WORKED AT THIS JOB IN THE D FOR THE JOB. VALUE IS A WEEK NUMBER EK 53 = 4591 1989 WEEK 01 = 4592 1989 WEEK STOP WEEK OF EMPLOYMENT SPELL ONE E1 PERIOD N1. 990 - 22951 40065 AST THE END OF THE CALENDAR YEAR ODATE WHICH IS USUALLY JANUARY 4TH OF AL NUMBER OF DAYS.

286 Q60901 2 470 - 471 260901 MAIN REASON STOP WORK E1 JOB1 1990 Q60 WHAT WAS THE MAIN REASON FOR STOPPING WO	
XXX BLANK	59479
17394085	
13 E GOING TO SCHOOL 32431	100
16 H LABOUR DISPUTE 44535	167
17 J UNPAID OR PARTIALLY PAID VACATION 54500	192
21 F TEMPORARY LAYOFF DUE TO SEASONAL CONDITIONS 151495	663
22 G TEMPORARY LAYOFF DUE TO NON-SEASON CONDITION 174270	627
25 M AN ON-CALL ARRANGEMENT 12235	52
41 L FOUND A NEW JOB 18293	72
42 N OTHER 41211	182
51 A OWN ILLNESS 279698	921
52 B ACCIDENT 51518	146
53 C PREGNANCY 102488	278
54 D PERSONAL OR FAMILY RESPONSIBILITIES 40263	127
55 I FULLY PAID VACATION	7 2766
56 K FULLY PAID EDUCATION LEAVE	3 357
xx (287 Q61A1J1 <b>1 472 - 472</b>	
Q61A1J1 UNEMPLOYMENT INSURANCE ABSENCE INCOME JOB1 1990	
061 DIDRECEIVE ANY OF THE FOLLOWING KIND OF B COMPENSATION FOR THIS ABSENCE?	FINANCIAL
xxx BLANK 17394085	59479
1 YES - UNEMPLOYMENT INSURANCE 391430	1474
2 NO - UNEMPLOYMENT INSURANCE 614633	2063

Q61A2J1 WEEKS UNEMPLOYMENT INSURANCE INCOME JOB1 1990 HOW MANY WEEKS OF UNEMPLOYMENT INSURANCE DID...RECEIVE FOR THIS ABSENCE? **XXX BLANK** 61542 18008718 00:99 WEEKS 1474 391430 ххх vx289 Q61B1J1 475 - 475 1 Q61B1J1 WORKERS COMPENSATION ABSENCE INCOME JOB1 1990 Q61 DID...RECEIVE ANY OF THE FOLLOWING KIND OF FINANCIAL COMPENSATION FOR THIS ABSENCE? **XXX** BLANK 59479 17394085 1 YES - WORKER'S COMPENSATION 300 94808 2 NO - WORKER'S COMPENSATION 3237 911256 ххх 476 - 477 vx290 Q61B2J1 2 Q61B2J1 WEEKS WORKERS COMPENSATION INCOME JOB1 1990 HOW MANY WEEKS OF WORKER'S COMPENSATION DID...RECEIVE FOR THIS ABSENCE? **XXX** BLANK 62716 18305340 00:99 WEEKS 300 94808 XXX vx291 Q61C1J1 478 - 478 1 Q61C1J1 GROUP INSURANCE ABSENCE INCOME JOB1 1990 Q61 DID...RECEIVE ANY OF THE FOLLOWING KIND OF FINANCIAL COMPENSATION FOR THIS ABSENCE? **XXX** BLANK 59479 17394085 **1** YES - GROUP INSURANCE 270 89600 2 NO - GROUP INSURANCE 3267 916464 ххх vx292 Q61C2J1 479 - 480 2 Q61C2J1 WEEKS GROUP INSURANCE INCOME JOB1 1990 HOW MANY WEEKS OF GROUP INSURANCE DID...RECEIVE FOR THIS ABSENCE?

xxx BLANK 18310549	62746
00:99 WEEKS 89600	270
xxx	
vx293 Q61D1J1 <b>1 481 - 481</b> Q61D1J1 AUTOMOBILE INSURANCE ABSENCE INCOME JOB1 1990	
Q61 DIDRECEIVE ANY OF THE FOLLOWING KIND OF COMPENSATION FOR THIS ABSENCE?	FINANCIAL
XXX BLANK	59479
<ul> <li>17394085</li> <li>1 YES - AUTOMOBILE INSURANCE</li> <li>2 NO - AUTOMOBILE INSURANCE 996850</li> </ul>	29 9213 3508
XXX	
vx294 Q61D2J1 <b>2 482 - 483</b> Q61D2J1 WEEKS AUTO INSURANCE INCOME JOB1 1990	
HOW MANY WEEKS OF AUTOMOBILE INSURANCE DID ABSENCE?	RECEIVE FOR THIS
xxx BLANK 18390935	62987
00:99 WEEKS 9213	29
XXX	
vx295 Q61E1J1 <b>1 484 - 484</b> Q61E1J1 EMPLOYER FULL PAY ABSENCE INCOME JOB1 1990	
Q61 DIDRECEIVE ANY OF THE FOLLOWING KIND OF COMPENSATION FOR THIS ABSENCE?	FINANCIAL
xxx BLANK 17394085	59479
<ol> <li>YES - FULL PAY FROM THIS EMPLOYER</li> <li>NO - FULL PAY FROM THIS EMPLOYER 922276</li> </ol>	296 83787 3241
xxx	
vx296 Q61E2J1 <b>2 485 - 486</b> Q61E2J1 WEEKS EMPLOYER FULL PAY INCOME JOB1 1990	
HOW MANY WEEKS OF FULL PAY FROM THIS EMPLOY THIS ABSENCE?	ER DIDRECEIVE FOR
XXX BLANK	62720
18316361 00:99 WEEKS	296

83787	
xxx	
x297 Q61F1J1 <mark>1 487 - 487</mark> Q61F1J1 EMPLOYER PARTIAL PAY ABSENCE INCOME JOB1 1990	
Q61 DIDRECEIVE ANY OF THE FOLLOWING KIND C COMPENSATION FOR THIS ABSENCE?	OF FINANCIAL
xxx BLANK 17394085	59479
<ol> <li>YES - PARTIAL PAY FROM THIS EMPLOYER</li> <li>NO - PARTIAL PAY FROM THIS EMPLOYER 936243</li> </ol>	170 69821 3367
xxx	
x298 Q61F2J1 <mark>2 488 - 489</mark> Q61F2J1 WEEKS EMPLOYER PARTIAL PAY INCOME JOB1 1990	
HOW MANY WEEKS OF PARTIAL PAY FROM THIS EN THIS ABSENCE?	IPLOYER DIDRECEIVE FC
xxx BLANK 18330327	62846
00:99 WEEKS 69821	170
xxx	
x299 Q61G1J1 <b>1 490 - 490</b> Q61G1J1 FINANCIAL COMPENSATION ABSENCE INCOME JOB1 1990	
Q61 DIDRECEIVE ANY OF THE FOLLOWING KIND C COMPENSATION FOR THIS ABSENCE?	OF FINANCIAL
xxx BLANK 17394085	59479
<ol> <li>YES - ANY OTHER FINANCIAL COMPENSATION</li> <li>NO - ANY OTHER FINANCIAL COMPENSATION 951523</li> </ol>	185 54541 3352
xxx	
<mark>x300</mark> Q61G2J1 <b>2 491 - 492</b> Q61G2J1 WEEKS FINANCIAL COMPENSATION INCOME JOB1 1990	
HOW MANY WEEKS OF ANY OTHER FINANCIAL COM FOR THIS ABSENCE?	IPENSATION DIDRECEIVE
xxx BLANK 18345608	62831
00:99 WEEKS 54541	185

063 DIDLOOK FOR WORK AT ANY TIME DU	RING THIS ABSENCE?
xxx BLANK 17827789	60824
1 YES 149055	610
2 NO	1582
423304	
XX	
x <mark>302</mark> Q64A901 <b>1 494 - 494</b> Q64A901 METHOD 1 FIND WORK N1 ABSENCE JOB1 1990	
264 WHAT DIDDO TO FIND WORK DURING	THIS ABSENCE?
xxx BLANK 18251093	62406
	9 1936
1 CHECK WITH/REGISTERED AT: C.E.C. 80549	371
2 CHECKED WITH OTHER PUBLIC EMPLOYMENT AGEN	NCY 4 2016
3 CHECKED WITH: PRIVATE EMPLOYMENT AGENCY	7 3093
4 CHECKED WITH: UNION	17 6536
5 CHECKED WITH: EMPLOYERS DIRECTLY 42634	161
6 CHECKED WITH: FRIENDS OR RELATIVES	19 8280
7 PLACED OR ANSWERED JOB ADS	9 1583
8 LOOKED AT JOB ADS	9 1212
9 NOT STATED	4 1216
xx	
(303 Q64B901 <b>1 495 - 495</b>	
Q64B901 METHOD 2 FIND WORK N1 ABSENCE JOB1 1990	
264 WHAT DIDDO TO FIND WORK DURING	THIS ABSENCE?
XXX BLANK	62591
18295119 0 OTHER	0 0
1 CHECK WITH/REGISTERED AT: C.E.C.	4 649
2 CHECKED WITH OTHER PUBLIC EMPLOYMENT AGEN	
3 CHECKED WITH OTHER OBEIC EMPLOYMENT AGENCY	6 2566
4 CHECKED WITH: UNION	27 5667
5 CHECKED WITH: EMPLOYERS DIRECTLY 49487	233
6 CHECKED WITH: FRIENDS OR RELATIVES 10350	50
10550	
7 PLACED OR ANSWERED JOB ADS	33 8639

#### 9 NOT STATED

4 1216

XXX		
vx304 Q64C901 <b>1 496 - 496</b> Q64C901 METHOD 3 FIND WORK N1 ABSENCE JOB1 1990		
Q64 WHAT DIDDO TO FIND WORK DURING THIS ABSENCE?		
xxx BLANK 18341348	627	55
0 OTHER	0	0
1 CHECK WITH/REGISTERED AT: C.E.C.	0	0
2 CHECKED WITH OTHER PUBLIC EMPLOYMENT AGENCY	0	0
3 CHECKED WITH: PRIVATE EMPLOYMENT AGENCY	0	0
4 CHECKED WITH: UNION	2	591
5 CHECKED WITH: EMPLOYERS DIRECTLY	24	6718
6 CHECKED WITH: FRIENDS OR RELATIVES	81	16984
7 PLACED OR ANSWERED JOB ADS	55	13006
8 LOOKED AT JOB ADS	95	20285
9 NOT STATED	4	1216
XXX		
vx305 Q64D901 <b>1 497 - 497</b> Q64D901 METHOD 4 FIND WORK N1 ABSENCE JOB1 1990		
Q64 WHAT DIDDO TO FIND WORK DURING THIS ABSENCE?		
XXX BLANK	628	85
18372914		
18372914 0 OTHER	0	0
18372914 0 OTHER 1 CHECK WITH/REGISTERED AT: C.E.C.	0 0	0 0
<ul> <li>18372914</li> <li>O OTHER</li> <li>CHECK WITH/REGISTERED AT: C.E.C.</li> <li>CHECKED WITH OTHER PUBLIC EMPLOYMENT AGENCY</li> </ul>	0 0 0	0 0 0
<ul> <li>18372914</li> <li>OTHER</li> <li>CHECK WITH/REGISTERED AT: C.E.C.</li> <li>CHECKED WITH OTHER PUBLIC EMPLOYMENT AGENCY</li> <li>CHECKED WITH: PRIVATE EMPLOYMENT AGENCY</li> </ul>	0 0 0 0	0 0 0
<ul> <li>18372914</li> <li>O OTHER</li> <li>CHECK WITH/REGISTERED AT: C.E.C.</li> <li>CHECKED WITH OTHER PUBLIC EMPLOYMENT AGENCY</li> <li>CHECKED WITH: PRIVATE EMPLOYMENT AGENCY</li> <li>CHECKED WITH: UNION</li> </ul>	0 0 0 0	0 0 0 0
<ul> <li>18372914</li> <li>OTHER</li> <li>CHECK WITH/REGISTERED AT: C.E.C.</li> <li>CHECKED WITH OTHER PUBLIC EMPLOYMENT AGENCY</li> <li>CHECKED WITH: PRIVATE EMPLOYMENT AGENCY</li> <li>CHECKED WITH: UNION</li> <li>CHECKED WITH: EMPLOYERS DIRECTLY</li> </ul>	0 0 0 0 0	0 0 0 0 431
<ul> <li>18372914</li> <li>OTHER</li> <li>CHECK WITH/REGISTERED AT: C.E.C.</li> <li>CHECKED WITH OTHER PUBLIC EMPLOYMENT AGENCY</li> <li>CHECKED WITH: PRIVATE EMPLOYMENT AGENCY</li> <li>CHECKED WITH: UNION</li> <li>CHECKED WITH: EMPLOYERS DIRECTLY</li> <li>CHECKED WITH: FRIENDS OR RELATIVES</li> </ul>	0 0 0 0 1 8	0 0 0 0 431 2015
<ul> <li>18372914</li> <li>O OTHER</li> <li>CHECK WITH/REGISTERED AT: C.E.C.</li> <li>CHECKED WITH OTHER PUBLIC EMPLOYMENT AGENCY</li> <li>CHECKED WITH: PRIVATE EMPLOYMENT AGENCY</li> <li>CHECKED WITH: UNION</li> <li>CHECKED WITH: EMPLOYERS DIRECTLY</li> <li>CHECKED WITH: FRIENDS OR RELATIVES</li> <li>PLACED OR ANSWERED JOB ADS</li> </ul>	0 0 0 1 8 18	0 0 0 0 431 2015 4235
<ul> <li>18372914</li> <li>OTHER</li> <li>CHECK WITH/REGISTERED AT: C.E.C.</li> <li>CHECKED WITH OTHER PUBLIC EMPLOYMENT AGENCY</li> <li>CHECKED WITH: PRIVATE EMPLOYMENT AGENCY</li> <li>CHECKED WITH: UNION</li> <li>CHECKED WITH: EMPLOYERS DIRECTLY</li> <li>CHECKED WITH: FRIENDS OR RELATIVES</li> <li>PLACED OR ANSWERED JOB ADS</li> <li>LOOKED AT JOB ADS</li> </ul>	0 0 0 1 8 18 100	0 0 0 0 431 2015 4235 19337
<ul> <li>18372914</li> <li>O OTHER</li> <li>CHECK WITH/REGISTERED AT: C.E.C.</li> <li>CHECKED WITH OTHER PUBLIC EMPLOYMENT AGENCY</li> <li>CHECKED WITH: PRIVATE EMPLOYMENT AGENCY</li> <li>CHECKED WITH: UNION</li> <li>CHECKED WITH: EMPLOYERS DIRECTLY</li> <li>CHECKED WITH: FRIENDS OR RELATIVES</li> <li>PLACED OR ANSWERED JOB ADS</li> </ul>	0 0 0 1 8 18	0 0 0 0 431 2015 4235
<ul> <li>18372914</li> <li>O THER</li> <li>CHECK WITH/REGISTERED AT: C.E.C.</li> <li>CHECKED WITH OTHER PUBLIC EMPLOYMENT AGENCY</li> <li>CHECKED WITH: PRIVATE EMPLOYMENT AGENCY</li> <li>CHECKED WITH: UNION</li> <li>CHECKED WITH: EMPLOYERS DIRECTLY</li> <li>CHECKED WITH: FRIENDS OR RELATIVES</li> <li>PLACED OR ANSWERED JOB ADS</li> <li>LOOKED AT JOB ADS</li> </ul>	0 0 0 1 8 18 100	0 0 0 0 431 2015 4235 19337
<ul> <li>18372914</li> <li>OTHER</li> <li>CHECK WITH/REGISTERED AT: C.E.C.</li> <li>CHECKED WITH OTHER PUBLIC EMPLOYMENT AGENCY</li> <li>CHECKED WITH: PRIVATE EMPLOYMENT AGENCY</li> <li>CHECKED WITH: UNION</li> <li>CHECKED WITH: EMPLOYERS DIRECTLY</li> <li>CHECKED WITH: FRIENDS OR RELATIVES</li> <li>PLACED OR ANSWERED JOB ADS</li> <li>LOOKED AT JOB ADS</li> <li>NOT STATED</li> </ul>	0 0 0 1 8 18 100	0 0 0 0 431 2015 4235 19337
<ul> <li>18372914</li> <li>OTHER</li> <li>CHECK WITH/REGISTERED AT: C.E.C.</li> <li>CHECKED WITH OTHER PUBLIC EMPLOYMENT AGENCY</li> <li>CHECKED WITH: PRIVATE EMPLOYMENT AGENCY</li> <li>CHECKED WITH: UNION</li> <li>CHECKED WITH: EMPLOYERS DIRECTLY</li> <li>CHECKED WITH: FRIENDS OR RELATIVES</li> <li>PLACED OR ANSWERED JOB ADS</li> <li>LOOKED AT JOB ADS</li> <li>NOT STATED</li> </ul>	0 0 0 1 8 18 100	0 0 0 0 431 2015 4235 19337
<ul> <li>18372914</li> <li>O THER</li> <li>CHECK WITH/REGISTERED AT: C.E.C.</li> <li>CHECKED WITH OTHER PUBLIC EMPLOYMENT AGENCY</li> <li>CHECKED WITH: PRIVATE EMPLOYMENT AGENCY</li> <li>CHECKED WITH: UNION</li> <li>CHECKED WITH: EMPLOYERS DIRECTLY</li> <li>CHECKED WITH: FRIENDS OR RELATIVES</li> <li>PLACED OR ANSWERED JOB ADS</li> <li>LOOKED AT JOB ADS</li> <li>NOT STATED</li> </ul> xxx xx306 Q65901 1 498-498	0 0 0 1 8 18 100	0 0 0 0 431 2015 4235 19337
<ul> <li>18372914</li> <li>OTHER</li> <li>CHECK WITH/REGISTERED AT: C.E.C.</li> <li>CHECKED WITH OTHER PUBLIC EMPLOYMENT AGENCY</li> <li>CHECKED WITH: PRIVATE EMPLOYMENT AGENCY</li> <li>CHECKED WITH: UNION</li> <li>CHECKED WITH: EMPLOYERS DIRECTLY</li> <li>CHECKED WITH: FRIENDS OR RELATIVES</li> <li>PLACED OR ANSWERED JOB ADS</li> <li>LOOKED AT JOB ADS</li> <li>NOT STATED</li> <li>xxx</li> <li>yx306 Q65901 1 498 - 498</li> <li>Q65901 WANT WORK DURING ABSENCE N1 JOB1 1990</li> <li>Q65 DIDWANT A JOB AT ANY TIME DURING THIS ABSENCE?</li> <li>xxx BLANK</li> </ul>	0 0 0 1 8 18 100	0 0 0 431 2015 4235 19337 1216
<ul> <li>18372914</li> <li>OTHER</li> <li>CHECK WITH/REGISTERED AT: C.E.C.</li> <li>CHECKED WITH OTHER PUBLIC EMPLOYMENT AGENCY</li> <li>CHECKED WITH: PRIVATE EMPLOYMENT AGENCY</li> <li>CHECKED WITH: UNION</li> <li>CHECKED WITH: EMPLOYERS DIRECTLY</li> <li>CHECKED WITH: FRIENDS OR RELATIVES</li> <li>PLACED OR ANSWERED JOB ADS</li> <li>LOOKED AT JOB ADS</li> <li>NOT STATED</li> <li>xxx</li> <li>xxx</li> <li>xxx</li> <li>Q65901 1 498 - 498</li> <li>Q65901 WANT WORK DURING ABSENCE N1 JOB1 1990</li> <li>Q65 DIDWANT A JOB AT ANY TIME DURING THIS ABSENCE?</li> <li>xxx BLANK 17976844</li> </ul>	0 0 0 1 8 18 100 4	0 0 0 431 2015 4235 19337 1216
<ul> <li>18372914</li> <li>O OTHER</li> <li>CHECK WITH/REGISTERED AT: C.E.C.</li> <li>CHECKED WITH OTHER PUBLIC EMPLOYMENT AGENCY</li> <li>CHECKED WITH: PRIVATE EMPLOYMENT AGENCY</li> <li>CHECKED WITH: UNION</li> <li>CHECKED WITH: EMPLOYERS DIRECTLY</li> <li>CHECKED WITH: FRIENDS OR RELATIVES</li> <li>PLACED OR ANSWERED JOB ADS</li> <li>LOOKED AT JOB ADS</li> <li>NOT STATED</li> <li>xxx</li> <li>yx306 Q65901 1 498 - 498</li> <li>Q65901 WANT WORK DURING ABSENCE N1 JOB1 1990</li> <li>Q65 DIDWANT A JOB AT ANY TIME DURING THIS ABSENCE?</li> <li>xxx BLANK 17976844</li> <li>YES</li> </ul>	0 0 0 1 8 18 100 4	0 0 0 431 2015 4235 19337 1216
<ul> <li>18372914</li> <li>OTHER</li> <li>CHECK WITH/REGISTERED AT: C.E.C.</li> <li>CHECKED WITH OTHER PUBLIC EMPLOYMENT AGENCY</li> <li>CHECKED WITH: PRIVATE EMPLOYMENT AGENCY</li> <li>CHECKED WITH: UNION</li> <li>CHECKED WITH: EMPLOYERS DIRECTLY</li> <li>CHECKED WITH: FRIENDS OR RELATIVES</li> <li>PLACED OR ANSWERED JOB ADS</li> <li>LOOKED AT JOB ADS</li> <li>NOT STATED</li> </ul> xxx xxx xxx xxx xxx xxx LACED OR ANSWERED IN A ANY TIME DURING THIS ABSENCE? xxx BLANK 17976844	0 0 0 1 8 18 100 4	0 0 0 431 2015 4235 19337 1216

XXX	

ххх	
vx307 Q66901 <b>1 499 - 499</b> Q66901 ANY REASON NOT TAKING JOB JOB1 1990	
Q66 WAS THERE ANY REASONCOULD NOT TAKE A J ABSENCE?	OB DURING THIS
XXX BLANK	62026
18161915 0 OTHER	48 16052
1 OWN ILLNESS OR DISABILITY	4 316
2 PERSONAL OR FAMILY RESPONSIBILITIES	4 1897
3 GOING TO SCHOOL	13 3501
4 ALREADY HAD A JOB	103 25536
5 NO REASON 190931	818
ххх	
vx308 SPWKN11 <b>4</b> 500 - 503 SPWKN11 WHEN RETURNED THIS E2 SPELL JOB1 1990	
STOP WEEK N1 NON-EMPLOYMENT SPELL START E2 S SINCE SUNDAY DECEMBER 31, 1900)	SPELL IN 1990 (WEEKS
xxx BLANK 17394085	59479
yyy 0001:9999 1006063	3537
N1 SPELL REFERS TO THE FIRST INTERRUPTION (ABSENCE) FROM THIS YEAR. IF THE N1 SPELL (INTERRUPTION) LASTED INTO THE NEXT CALER RETURN WEEK OR THE SURVEY WEEK IS CONTAINED IN THIS FIELD, W THE STOP WEEK FOR THE FIRST NON WORKING PERIOD (N1) BETWEEN THIS JOB (E1 TO E2). THE VALUE CORRESPONDS TO THE WEEK NUMBE 1988 WEEK 01 = 4539 1988 WEEK 53 = 4591 1989 WEEK 01 = 4592 1989 W 4644 1990 WEEK 53 = 4696. THE STOP WEEK OF N1 CORRESPONDS TO T EMPLOYMENT SPELL E2.	NDAR YEAR THEN THE JOB HICH EVER IS EARLIER. THIS IS I EMPLOYMENT SPELLS FOR R SINCE DECEMBER 31, 1900. EEK 53 = 4644 1990 WEEK 01 =
vx309 DURN1901 <b>5</b> 504 - 508	
DURN1901 SURATION OF N1 WORK SPELL JOB1 1990	
DURATION OF N1 SPELL	
xxx BLANK 17394085	59479
yyy 00001:99999 1006063	3537
THIS DURATION IS THE TOTAL NUMBER OF DAYS.	
vx310 Q68901 <b>1 509 - 509</b> Q68901 WORKED CONTINUOUSLY NO BREAKS JOB1 1990	
Q68 NOT COUNTING FULLY PAID VACATION OR EDUC HAVE A SECOND BREAK OF A WEEK OR MORE FROM	

xxx BLANK 17535727	59919
1 YES 146261	555
2 NO 718160	2542
STARTING IN 1989, THIS QUESTION WAS REVERSED I.E. "DID YOU MORE"	HAVE A BREAK OF A WEEK OR
vx311         SPWE2901         4         510 - 513           SPWE2901         SECOND STOP WORK THIS JOB1	
STOP WEEK E2 SPELL START WEEK N2 SPELL (WI DECEMBER 31, 1900)	EEKS SINCE SUNDAY,
xxx BLANK 17647011	60264
yyy 0001:9999 753137	2752
THIS IS THE SECOND STOP WORK PERIOD FOR THIS JOB. THE VAI NUMBER SINCE DECEMBER 31, 1900. 1988 WEEK 01 = 4539 1988 WI 1989 WEEK 53 = 4644 1990 WEEK 01 = 4644 1990 WEEK 53 = 4696. T PERIOD TWO E2 CORRESPONDS TO THE START WEEK OF NON WO	EEK 53 = 4591 1989 WEEK 01 = 4592 HE STOP WEEK OF EMPLOYMENT
vx312 DURE2901 <b>5</b> 514 - 518 DURE2901 DURATION OF E2 EMPLOYMENT SPELL JOB1 1990	
DURATION OF THE E2 EMPLOYMENT SPELL	
xxx BLANK	60264
17647011 yyy 00001:99999 753137	2752
FOR THOSE WHOSE EMPLOYMENT SPELL CONTINUES PAST THE I DURATION IS CALCULATED FROM THE EARLIEST SURVEY DATE W THE FOLLOWING YEAR 1991. THE DURATION IS THE TOTAL NUMBE	HICH IS USUALLY JANUARY 4TH OF
vx313 SNEE2901 <b>1 519 - 519</b> SNEE2901 E2 SPELL NOT ENDED JOB1 1990	
E2 SPELL NOT ENDED FLAG	
xxx BLANK 17647011	60264
1 COMPLETE SPELL	1016
250149 2 SPELL NOT ENDED 502988	1736
THIS FLAG INDICATES WHETHER SPELL HAS ENDED BY DECEMBE FOR 1986. FOR 1986 DATA, THIS ITEM HAS TO BE USED IN CONJUN THE JOB BECAUSE THE FLAG WAS SET RELATIVE TO THE SURVEY 21, 1987).	ICTION WITH THE STOP WEEK OF
vx314 Q70901 2 520 - 521 Q70901 MAIN REASON STOP WORK E2 JOB1 1990	

xxx	BLANK 18253888	62461	1
13	E GOING TO SCHOOL	16	4657
16	H LABOUR DISPUTE	14	3001
17	J UNPAID OR PARTIALLY PAID VACATION	41	8934
21	F TEMPORARY LAYOFF DUE TO SEASONAL CONDITIONS 24592	113	
22	G TEMPORARY LAYOFF DUE TO NON-SEASON CONDITION 52322	186	
25	M AN ON-CALL ARRANGEMENT	19	4727
41	L FOUND A NEW JOB	4	713
42	N OTHER 11983	41	
51	A OWN ILLNESS 25969	84	
52	BACCIDENT	16	3964
53	C PREGNANCY	4	2967
54	D PERSONAL OR FAMILY RESPONSIBILITIES	12	1686
55	I FULLY PAID VACATION	5	746
56	K FULLY PAID EDUCATION LEAVE	0	0

#### ххх

vx315 Q71A1J1 **1** 522 - 522


Q71A1J1 UNEMPLOYMENT INSURANCE ABSENCE INCOME JOB1 1990

Q71 DIDRECEIVE ANY OF THE FOLLOWING KIND OF COMPENSATION FOR THIS ABSENCE?	FINANCIAL	
xxx BLANK 18253888	6246	61
1 YES - UNEMPLOYMENT INSURANCE	251	63631
2 NO - UNEMPLOYMENT INSURANCE	304	82630

ххх

vx316 Q71A2J1 2 523 - 524

Q71A2J1 WEEKS UNEMPLOYMENT INSURANCE INCOME JOB1 1990



Q71 DID...RECEIVE ANY OF THE FOLLOWING KIND OF FINANCIAL

XXX BLANK	62461
18253888 1 YES - WORKER'S COMPENSATION	33 11079
2 NO - WORKER'S COMPENSATION 135181	522
xxx	
vx318 Q71B2J1 <b>2 526 - 527</b> Q71B2J1 WEEKS WORKERS COMPENSATION INCOME JOB1 1990	
HOW MANY WEEKS OF WORKER'S COMPENSATION DID ABSENCE?	RECEIVE FOR THIS
xxx BLANK 18389069	62983
00:99 WEEKS 11079	33
ххх	
vx319 Q71C1J1 <b>1 528 - 528</b> Q71C1J1 GROUP INSURANCE ABSENCE INCOME JOB1 1990	
Q71 DIDRECEIVE ANY OF THE FOLLOWING KIND OF FIN COMPENSATION FOR THIS ABSENCE?	ANCIAL
xxx BLANK 18253888	62461
1 YES - GROUP INSURANCE	25 7184
2 NO - GROUP INSURANCE 139077	530
xxx	
vx320 Q71C2J1 <b>2</b> 529 - 530	
Q71C2J1 WEEKS GROUP INSURANCE INCOME JOB1 1990 HOW MANY WEEKS OF GROUP INSURANCE DIDRECEIV	E FOR THIS ABSENCE
xxx BLANK	62991
18392964 00:99 WEEKS	25
7184	20
ххх	
	ANCIAL

<ol> <li>YES - AUTOMOBILE INSURANCE</li> <li>NO - AUTOMOBILE INSURANCE 146122</li> </ol>	1 139 554
XXX	
vx322 Q71D2J1 <b>2 532 - 533</b> Q71D2J1 WEEKS AUTO INSURANCE INCOME JOB1 1990	
HOW MANY WEEKS OF AUTOMOBILE INSURANCE DIDI ABSENCE?	RECEIVE FOR THIS
xxx BLANK 18400009	63015
00:99 WEEKS 139	1
xxx	
vx323 Q71E1J1 <b>1 534 - 534</b> Q71E1J1 EMPLOYER FULL PAY ABSENCE INCOME JOB1 1990	
Q71 DIDRECEIVE ANY OF THE FOLLOWING KIND OF FI COMPENSATION FOR THIS ABSENCE?	NANCIAL
xxx BLANK 18253888	62461
1 YES - FULL PAY FROM THIS EMPLOYER	22 5483
2 NO - FULL PAY FROM THIS EMPLOYER 140778	533
ххх	
vx324 Q71E2J1 2 535 - 536 Q71E2J1 WEEKS EMPLOYER FULL PAY INCOME JOB1 1990	
HOW MANY WEEKS OF FULL PAY FROM THIS EMPLOYE THIS ABSENCE?	R DIDRECEIVE FOR
xxx BLANK 18394665	62994
00:99 WEEKS 5483	22
ххх	
vx325 Q71F1J1 <b>1 537 - 537</b> Q71F1J1 EMPLOYER PARTIAL PAY ABSENCE INCOME JOB1 1990	
Q71 DIDRECEIVE ANY OF THE FOLLOWING KIND OF FI COMPENSATION FOR THIS ABSENCE?	NANCIAL
xxx BLANK 18253888	62461
1 YES - PARTIAL PAY FROM THIS EMPLOYER	22 7626
2 NO - PARTIAL PAY FROM THIS EMPLOYER 138634	533



## Q74 WHAT DID...DO TO FIND WORK DURING THIS ABSENCE?

xxx BLANK 18376014	629	18
0 OTHER	2	354
1 CHECK WITH/REGISTERED AT: C.E.C.	59	15431
2 CHECKED WITH OTHER PUBLIC EMPLOYMENT AGENCY	0	0
3 CHECKED WITH: PRIVATE EMPLOYMENT AGENCY	1	313
4 CHECKED WITH: UNION	3	1117
5 CHECKED WITH: EMPLOYERS DIRECTLY	28	5287
6 CHECKED WITH: FRIENDS OR RELATIVES	3	1146
7 PLACED OR ANSWERED JOB ADS	1	119
8 LOOKED AT JOB ADS	1	369
9 NOT STATED	0	0

#### ххх

vx331 Q74B901 1 545 - 545

Q74B901 METHOD 2 FIND WORK N2 ABSENCE JOB1 1990

### Q74 WHAT DID...DO TO FIND WORK DURING THIS ABSENCE?

xxx BLANK 18384039	6295	57
0 OTHER	0	0
1 CHECK WITH/REGISTERED AT: C.E.C.	0	0
2 CHECKED WITH OTHER PUBLIC EMPLOYMENT AGENCY	0	0
3 CHECKED WITH: PRIVATE EMPLOYMENT AGENCY	0	0
4 CHECKED WITH: UNION	2	96
5 CHECKED WITH: EMPLOYERS DIRECTLY	32	9904
6 CHECKED WITH: FRIENDS OR RELATIVES	8	2150
7 PLACED OR ANSWERED JOB ADS	7	1187
8 LOOKED AT JOB ADS	10	2771
9 NOT STATED	0	0

#### ххх

vx332 Q74C901 **1 546 - 546** Q74C901 METHOD 3 FIND WORK N2 ABSENCE JOB1 1990

## Q74 WHAT DID...DO TO FIND WORK DURING THIS ABSENCE?

xxx BLANK 18391054	62982	
0 OTHER	0 0	
1 CHECK WITH/REGISTERED AT: C.E.C.	0 0	
2 CHECKED WITH OTHER PUBLIC EMPLOYMENT AGENCY	0 0	
3 CHECKED WITH: PRIVATE EMPLOYMENT AGENCY	0 0	
4 CHECKED WITH: UNION	0 0	
5 CHECKED WITH: EMPLOYERS DIRECTLY	2 96	
6 CHECKED WITH: FRIENDS OR RELATIVES	13 2800	
7 PLACED OR ANSWERED JOB ADS	8 2791	
8 LOOKED AT JOB ADS	11 3406	

#### 9 NOT STATED

0 0

vx333 Q74D901 1 <mark>547 - 547</mark> Q74D901 METHOD 4 FIND WORK N2 ABSENCE JOB1 1990		
Q74 WHAT DIDDO TO FIND WORK DURING THIS ABSE	NCE?	
xxx BLANK 18394765	629	96
0 OTHER	0	0
1 CHECK WITH/REGISTERED AT: C.E.C.	0	0
2 CHECKED WITH OTHER PUBLIC EMPLOYMENT AGENCY	0	0
3 CHECKED WITH: PRIVATE EMPLOYMENT AGENCY	0	0
4 CHECKED WITH: UNION	0	0
5 CHECKED WITH: EMPLOYERS DIRECTLY	0	0
6 CHECKED WITH: FRIENDS OR RELATIVES	0	0
7 PLACED OR ANSWERED JOB ADS	3	530
8 LOOKED AT JOB ADS	17	4853
9 NOT STATED	0	0
xxx		
Q75901 WANT WORK DURING ABSENCE N2 JOB1 1990 Q75 DIDWANT A JOB AT ANY TIME DURING THIS ABSE XXX BLANK	ENCE?	62
18310922	020	03
1 YES	98	23980
2 NO	255	65246
ххх		
vx335 Q76901 <b>1 549 - 549</b>		
Q76901 ANY REASON NOT TAKE OTHER JOB JOB1 1990		S
Q76901 ANY REASON NOT TAKE OTHER JOB JOB1 1990 Q76 WAS THERE ANY REASONCOULD NOT TAKE A JO	628	20
Q76901 ANY REASON NOT TAKE OTHER JOB JOB1 1990 Q76 WAS THERE ANY REASONCOULD NOT TAKE A JO ABSENCE? xxx BLANK		20 3085
Q76901 ANY REASON NOT TAKE OTHER JOB JOB1 1990 Q76 WAS THERE ANY REASONCOULD NOT TAKE A JO ABSENCE? xxx BLANK 18352034	628	
Q76901 ANY REASON NOT TAKE OTHER JOB JOB1 1990 Q76 WAS THERE ANY REASONCOULD NOT TAKE A JO ABSENCE? xxx BLANK 18352034 0 OTHER	628 9	3085
Q76901 ANY REASON NOT TAKE OTHER JOB JOB1 1990 Q76 WAS THERE ANY REASONCOULD NOT TAKE A JO ABSENCE? xxx BLANK 18352034 0 OTHER 1 OWN ILLNESS OR DISABILITY	628 9 1	3085 49
Q76901 ANY REASON NOT TAKE OTHER JOB JOB1 1990 Q76 WAS THERE ANY REASONCOULD NOT TAKE A JC ABSENCE? xxx BLANK 18352034 0 OTHER 1 OWN ILLNESS OR DISABILITY 2 PERSONAL OR FAMILY RESPONSIBILITIES	628 9 1 1	3085 49 782
Q76901 ANY REASON NOT TAKE OTHER JOB JOB1 1990 Q76 WAS THERE ANY REASONCOULD NOT TAKE A JO ABSENCE? xxx BLANK 18352034 0 OTHER 1 OWN ILLNESS OR DISABILITY 2 PERSONAL OR FAMILY RESPONSIBILITIES 3 GOING TO SCHOOL	628 9 1 1 0	3085 49 782 0

SPWKN21 WHEN RETURNED THIS E3 SPELL JOB1 1990

STOP WEEK N2 NON-EMPLOYMENT SPELL START E3 SINCE SUNDAY DECEMBER 31, 1900)	3 SPELL IN 1990 (WEEKS
XXX BLANK	62461
18253888 yyy 0001:9999 146261	555
N2 SPELL REFERS TO THE SECOND INTERRUPTION (ABSENCE) FROM YEAR. IF THE N2 SPELL (INTERRUPTION) LASTED INTO THE NEXT CAL RETURN WEEK OR THE SURVEY WEEK IS CONTAINED IN THIS FIELD, THE STOP WEEK FOR THE SECOND NON WORKING PERIOD (N2) BETV THIS JOB (E2 TO E3). THE VALUE CORRESPONDS TO THE WEEK NUMI 1988 WEEK 01 = 4539 1988 WEEK 53 = 4591 1989 WEEK 01 = 4592 1989 4644 1990 WEEK 53 = 4696. THE STOP WEEK OF N2 CORRESPONDS TO EMPLOYMENT SPELL E3.	ENDAR YEAR THEN THE JOB WHICH EVER IS EARLIER. THIS IS WEEN EMPLOYMENT SPELLS FOR BER SINCE DECEMBER 31, 1900. WEEK 53 = 4644 1990 WEEK 01 =
vx337 DURN2901 <b>5 554 - 558</b> DURN2901 DURATION OF N2 WORK SPELL JOB1 1990	
DURATION OF THE N2 SPELL	
XXX BLANK	62461
18253888 yyy 00001:99999 146261	555
THIS DURATION IS THE TOTAL NUMBER OF DAYS.	
vx338 Q78901 <b>1 559 - 559</b> Q78901 WORKED CONTINUOUSLY NO BREAKS JOB1 1990	
Q78 NOT COUNTING FULLY PAID VACATION OR EDU A THIRD BREAK OF A WEEK OR MORE FROM THIS JO	
xxx BLANK 18269352	62508
1 YES	<b>156</b> 34924
2 NO	352 95872
ххх	
vx339 SPWKE31 <b>4</b> 560 - 563 SPWKE31 THIRD STOP WORK THIS JOB1 1990	
STOP WEEK E3 SPELL START WEEK N3 SPELL (WEE 1900)	KS SINCE SUNDAY DEC. 31,
xxx BLANK 18297262	62624
yyy 0001:9999 102887	392
THIS IS THE THIRD STOP WORK PERIOD FOR THIS JOB. THE VALUE C NUMBER SINCE DECEMBER 31, 1900. 1988 WEEK 01 = 4539 1988 WEEK 1989 WEEK 53 = 4644 1990 WEEK 01 = 4644 1990 WEEK 53 = 4696. THE PERIOD THREE E3 CORRESPONDS TO THE START WEEK OF NON WO	( 53 = 4591 1989 WEEK 01 = 4592 STOP WEEK OF EMPLOYMENT

DURATION OF THE E3 EMPLOYMENT SPELL	
xxx BLANK 18297262	62624
yyy 00001:99999 102887	392
FOR THOSE WHOSE EMPLOYMENT SPELL CONTINUES PAST THE END OF DURATION IS CALCULATED FROM THE EARLIEST SURVEY DATE WHICH IS THE FOLLOWING YEAR 1991. THE DURATION IS THE TOTAL NUMBER OF D	USUALLY JANUARY 4TH OF
/x341 SNEE3901 1 569 - 569	
SNEE3901 E3 SPELL NOT ENDED JOB1 1990	
E3 SPELL NOT ENDED FLAG	
xxx BLANK 18297262	62624
1 COMPLETE SPELL 53265	214
2 SPELL NOT ENDED 49622	178
THE JOB BECAUSE THE FLAG WAS SET RELATIVE TO THE SURVEY DATE ( 21, 1987).	WITH THE STOP WEEK OF WHICH AVERAGED JANUAR
THE JOB BECAUSE THE FLAG WAS SET RELATIVE TO THE SURVEY DATE ( 21, 1987). x342 Q80901 2 570 - 571 Q80901 MAIN REASON STOP WORK E3 JOB1 1990	WHICH AVERAGED JANUAR
THE JOB BECAUSE THE FLAG WAS SET RELATIVE TO THE SURVEY DATE ( 21, 1987). vx342 Q80901 2 570 - 571 Q80901 MAIN REASON STOP WORK E3 JOB1 1990 Q80 WHAT WAS THE MAIN REASON FOR STOPPING WO xxx BLANK	WHICH AVERAGED JANUAR
THE JOB BECAUSE THE FLAG WAS SET RELATIVE TO THE SURVEY DATE ( 21, 1987).	WHICH AVERAGED JANUAR
THE JOB BECAUSE THE FLAG WAS SET RELATIVE TO THE SURVEY DATE ( 21, 1987).	WHICH AVERAGED JANUAR RK? 62860 5
THE JOB BECAUSE THE FLAG WAS SET RELATIVE TO THE SURVEY DATE ( 21, 1987). vx342 Q80901 2 570 - 571 Q80901 MAIN REASON STOP WORK E3 JOB1 1990 Q80 WHAT WAS THE MAIN REASON FOR STOPPING WO xxx BLANK 18365224 13 E GOING TO SCHOOL 1364 16 H LABOUR DISPUTE 17 J UNPAID OR PARTIALLY PAID VACATION	WHICH AVERAGED JANUAR RK? 62860
THE JOB BECAUSE THE FLAG WAS SET RELATIVE TO THE SURVEY DATE ( 21, 1987).	WHICH AVERAGED JANUAR RK? 62860 5 0 0
THE JOB BECAUSE THE FLAG WAS SET RELATIVE TO THE SURVEY DATE ( 21, 1987).	WHICH AVERAGED JANUAR RK? 62860 5 0 0 16
THE JOB BECAUSE THE FLAG WAS SET RELATIVE TO THE SURVEY DATE ( 21, 1987).	WHICH AVERAGED JANUAR RK? 62860 5 0 0 16 43
<ul> <li>THE JOB BECAUSE THE FLAG WAS SET RELATIVE TO THE SURVEY DATE (21, 1987).</li> <li>x342 Q80901 2 570 - 571 Q80901 MAIN REASON STOP WORK E3 JOB1 1990</li> <li>Q80 WHAT WAS THE MAIN REASON FOR STOPPING WO</li> <li>xxx BLANK 18365224</li> <li>13 E GOING TO SCHOOL 1364</li> <li>16 H LABOUR DISPUTE</li> <li>17 J UNPAID OR PARTIALLY PAID VACATION 2587</li> <li>21 F TEMPORARY LAYOFF DUE TO SEASONAL CONDITIONS 6921</li> <li>22 G TEMPORARY LAYOFF DUE TO NON-SEASON CONDITION 15844</li> <li>25 M AN ON-CALL ARRANGEMENT</li> </ul>	WHICH AVERAGED JANUAR RK? 62860 5 0 0 16 43 59
<ul> <li>THE JOB BECAUSE THE FLAG WAS SET RELATIVE TO THE SURVEY DATE (21, 1987).</li> <li>1000 100 100 100 100 100 100 100 100 10</li></ul>	WHICH AVERAGED JANUAR RK? 62860 5 0 0 16 43 59 7
<ul> <li>THE JOB BECAUSE THE FLAG WAS SET RELATIVE TO THE SURVEY DATE (21, 1987).</li> <li>(x342 Q80901 2 570 - 571 Q80901 MAIN REASON STOP WORK E3 JOB1 1990</li> <li>Q80 WHAT WAS THE MAIN REASON FOR STOPPING WO</li> <li>xxx BLANK 18365224</li> <li>13 E GOING TO SCHOOL 1364</li> <li>16 H LABOUR DISPUTE</li> <li>17 J UNPAID OR PARTIALLY PAID VACATION 2587</li> <li>21 F TEMPORARY LAYOFF DUE TO SEASONAL CONDITIONS 6921</li> <li>22 G TEMPORARY LAYOFF DUE TO NON-SEASON CONDITION 15844</li> <li>25 M AN ON-CALL ARRANGEMENT 1323</li> <li>41 L FOUND A NEW JOB</li> <li>42 N OTHER</li> </ul>	WHICH AVERAGED JANUAR RK? 62860 5 0 0 16 43 59 7 0 0
THE JOB BECAUSE THE FLAG WAS SET RELATIVE TO THE SURVEY DATE ( 21, 1987).	WHICH AVERAGED JANUAR RK? 62860 5 0 0 16 43 59 7 0 0 9
THE JOB BECAUSE THE FLAG WAS SET RELATIVE TO THE SURVEY DATE ( 21, 1987).	WHICH AVERAGED JANUAR RK? 62860 5 0 0 16 43 59 7 0 0 9 13

<ul><li>55 I FULLY PAID VACATION</li><li>56 K FULLY PAID EDUCATION LEAVE</li></ul>	0 0 0 0
ххх	
vx343 Q81A1J1 <b>1 572 - 572</b> Q81A1J1 UNEMPLOYMENT INSURANCE ABSENCE INCOME JOB1 1990	
Q81 DIDRECEIVE ANY OF THE FOLLOWING KIND OF FINA COMPENSATION FOR THIS ABSENCE?	NCIAL
xxx BLANK 18365224	62860
1 YES - UNEMPLOYMENT INSURANCE 2 NO - UNEMPLOYMENT INSURANCE	<ul><li>77 14691</li><li>79 20233</li></ul>
ххх	
vx344 Q81A2J1 <b>2 573 - 574</b> Q81A2J1 WEEKS UNEMPLOYMENT INSURANCE INCOME JOB1 1990	
HOW MANY WEEKS OF UNEMPLOYMENT INSURANCE DID. ABSENCE?	RECEIVE FOR THIS
xxx BLANK 18385457	62939
00:99 WEEKS 14691	77
ххх	
vx345 Q81B1J1 1 575 - 575 Q81B1J1 WORKERS COMPENSATION ABSENCE INCOME JOB1 1990	
Q81 DIDRECEIVE ANY OF THE FOLLOWING KIND OF FINA COMPENSATION FOR THIS ABSENCE?	ANCIAL
xxx BLANK 18365224	62860
1 YES - WORKER'S COMPENSATION 2 NO - WORKER'S COMPENSATION	<b>3</b> 1034 <b>153</b> 33890
ххх	
vx346 Q81B2J1 2 576 - 577 Q81B2J1 WEEKS WORKERS COMPENSATION INCOME JOB1 1990	
HOW MANY WEEKS OF WORKER'S COMPENSATION DIDF ABSENCE?	RECEIVE FOR THIS
xxx BLANK 18399114	63013
00:99 WEEKS 1034	3
XXX	

Q81 DIDRECEIVE ANY OF THE FOLLOWING KINI COMPENSATION FOR THIS ABSENCE?	D OF FINANCIAL
XXX BLANK	62860
18365224 1 YES - GROUP INSURANCE	5 1699
2 NO - GROUP INSURANCE 33225	151
xxx	
vx348 Q81C2J1 <b>2 579 - 580</b> Q81C2J1 WEEKS GROUP INSURANCE INCOME JOB1 1990	
HOW MANY WEEKS OF GROUP INSURANCE DID	RECEIVE FOR THIS ABSENCE?
xxx BLANK 18398449	63011
00:99 WEEKS	5
1699	
XXX	
vx349 Q81D1J1 <b>1 581 - 581</b> Q81D1J1 AUTOMOBILE INSURANCE ABSENCE INCOME JOB1 1990	)
Q81 DIDRECEIVE ANY OF THE FOLLOWING KINI COMPENSATION FOR THIS ABSENCE?	O OF FINANCIAL
XXX BLANK	62860
18365224 1 YES - AUTOMOBILE INSURANCE	0 0
2 NO - AUTOMOBILE INSURANCE 34924	156
xxx	
vx350 Q81D2J1 <b>2 582 - 583</b>	
Q81D2J1 WEEKS AUTO INSURANCE INCOME JOB1 1990	
HOW MANY WEEKS OF AUTOMOBILE INSURANCE ABSENCE?	E DIDRECEIVE FOR THIS
xxx BLANK 18400148	63016
00:99 WEEKS	0 0
xxx	

Q81 DIDRECEIVE ANY OF THE FOLLOWING KIND OF FINAN COMPENSATION FOR THIS ABSENCE?	CIAL
xxx BLANK 18365224	62860
1 YES - FULL PAY FROM THIS EMPLOYER 2 NO - FULL PAY FROM THIS EMPLOYER	6 3095 150 31829
ххх	
vx352 Q81E2J1 <b>2</b> 585 - 586 Q81E2J1 WEEKS EMPLOYER FULL PAY INCOME JOB1 1990	
HOW MANY WEEKS OF FULL PAY FROM THIS EMPLOYER DID THIS ABSENCE?	DRECEIVE FOR
xxx BLANK 18397053	63010
00:99 WEEKS 3095	6
ххх	
vx353 Q81F1J1 <b>1 587 - 587</b> Q81F1J1 EMPLOYER PARTIAL PAY ABSENCE INCOME JOB1 1990	
Q81 DIDRECEIVE ANY OF THE FOLLOWING KIND OF FINAN COMPENSATION FOR THIS ABSENCE?	CIAL
xxx BLANK 18365224	62860
<ol> <li>YES - PARTIAL PAY FROM THIS EMPLOYER</li> <li>NO - PARTIAL PAY FROM THIS EMPLOYER</li> </ol>	3118815333736
ххх	
vx354 Q81F2J1 <b>2</b> 588 - 589 Q81F2J1 WEEKS EMPLOYER PARTIAL PAY INCOME JOB1 1990	
HOW MANY WEEKS OF PARTIAL PAY FROM THIS EMPLOYER THIS ABSENCE?	R DIDRECEIVE FOR
xxx BLANK 18398961	63013
00:99 WEEKS 1188	3
ххх	
vx355 Q81G1J1 <b>1 590 - 590</b> Q81G1J1 FINANCIAL COMPENSATION ABSENCE INCOME JOB1 1990	
Q81 DIDRECEIVE ANY OF THE FOLLOWING KIND OF FINAN COMPENSATION FOR THIS ABSENCE?	CIAL
xxx BLANK 18365224	62860

<ol> <li>YES - ANY OTHER FINANCIAL COMPENSATION</li> <li>NO - ANY OTHER FINANCIAL COMPENSATION</li> </ol>	1 155	516 34408
XXX		
vx356 Q81G2J1 <b>2 591 - 592</b> Q81G2J1 WEEKS FINANCIAL COMPENSATION INCOME JOB1 1990		
HOW MANY WEEKS OF ANY OTHER FINANCIAL COMPEN FOR THIS ABSENCE?	ISATION DID	RECEIVE
xxx BLANK 18399632	630	15
00:99 WEEKS 516		1
ххх		
vx357 Q83901 <b>1 593 - 593</b> Q83901 LOOK WORK DURING ABSENCE N3 JOB1 1990		
Q83 DIDLOOK FOR WORK AT ANY TIME DURING THIS A	ABSENCE?	
xxx BLANK	628	75
18368967		
1 YES 2 NO	19 122	2641 28540
2 110	122	20040
XXX		
vx358 Q84A901 <b>1 594 - 594</b>		
Q84A901 METHOD 1 FIND WORK N3 ABSENCE JOB1 1990		
Q84 WHAT DIDDO TO FIND WORK DURING THIS ABSEN	NCE?	
xxx BLANK 18397507	629	97
0 OTHER	2	386
1 CHECK WITH/REGISTERED AT: C.E.C.	10	1420
2 CHECKED WITH OTHER PUBLIC EMPLOYMENT AGENCY	0	0
3 CHECKED WITH: PRIVATE EMPLOYMENT AGENCY	0	0
4 CHECKED WITH: UNION	0	0
5 CHECKED WITH: EMPLOYERS DIRECTLY	7	835
6 CHECKED WITH: FRIENDS OR RELATIVES 7 PLACED OR ANSWERED JOB ADS	0	0
<ul><li>7 PLACED OR ANSWERED JOB ADS</li><li>8 LOOKED AT JOB ADS</li></ul>	0	0 0
9 NOT STATED	0	0
	0	0
XXX		
vx359 Q84B901 <b>1 595 - 595</b> Q84B901 METHOD 2 FIND WORK N3 ABSENCE JOB1 1990		
Q84 WHAT DIDDO TO FIND WORK DURING THIS ABSEN	ICE?	
XXX BLANK	630	06

	18398673		
0	OTHER	0	0
1	CHECK WITH/REGISTERED AT: C.E.C.	1	242
2	CHECKED WITH OTHER PUBLIC EMPLOYMENT AGENCY	0	0
3	CHECKED WITH: PRIVATE EMPLOYMENT AGENCY	0	0
4	CHECKED WITH: UNION	0	0
5	CHECKED WITH: EMPLOYERS DIRECTLY	5	878
6	CHECKED WITH: FRIENDS OR RELATIVES	1	91
7	PLACED OR ANSWERED JOB ADS	1	119
8	LOOKED AT JOB ADS	2	144
9	NOT STATED	0	0

#### ххх

vx360 Q84C901 **1 596 - 596** Q84C901 METHOD 3 FIND WORK N3 ABSENCE JOB1 1990

#### Q84 WHAT DID...DO TO FIND WORK DURING THIS ABSENCE? xxx BLANK 63009 18398909 0 OTHER 0 0 1 CHECK WITH/REGISTERED AT: C.E.C. 0 0 2 CHECKED WITH OTHER PUBLIC EMPLOYMENT AGENCY 0 0 **3** CHECKED WITH: PRIVATE EMPLOYMENT AGENCY 0 0 4 CHECKED WITH: UNION 0 0 5 CHECKED WITH: EMPLOYERS DIRECTLY 0 0 6 CHECKED WITH: FRIENDS OR RELATIVES 3 642 7 PLACED OR ANSWERED JOB ADS 236 2 8 LOOKED AT JOB ADS 2 361 9 NOT STATED 0 0

#### ххх

ххх

vx361 Q84D901 **1 597 - 597** 

Q84D901 METHOD 4 FIND WORK N3 ABSENCE JOB1 1990

Q84	WHAT DIDDO TO FIND WORK DURING THIS ABSENCE?		
xx	x BLANK 18399448	6301	3
0	OTHER	0	0
1	CHECK WITH/REGISTERED AT: C.E.C.	0	0
2	CHECKED WITH OTHER PUBLIC EMPLOYMENT AGENCY	0	0
3	CHECKED WITH: PRIVATE EMPLOYMENT AGENCY	0	0
4	CHECKED WITH: UNION	0	0
5	CHECKED WITH: EMPLOYERS DIRECTLY	0	0
6	CHECKED WITH: FRIENDS OR RELATIVES	0	0
7	PLACED OR ANSWERED JOB ADS	0	0
8	LOOKED AT JOB ADS	3	701
9	NOT STATED	0	0

vx362 Q85901 <b>1 598 - 598</b> Q85901 WANT WORK DURING ABSENCE N3 JOB1 1990	
Q85 DIDWANT A JOB AT ANY TIME DURING THIS ABSEND	E?
xxx BLANK 18371608	62894
1 YES 2 NO 21283	36 7257 86
ххх	
vx363 Q86901 <b>1 599 - 599</b> Q86901 ANY REASON NOT TAKE OTHER JOB JOB1 1990	
Q86 WAS THERE ANY REASONCOULD NOT TAKE A JOB I ABSENCE?	DURING THIS
xxx BLANK 18390250	62961
0 OTHER	3 554
1 OWN ILLNESS OR DISABILITY	0 0
2 PERSONAL OR FAMILY RESPONSIBILITIES	0 0
3 GOING TO SCHOOL	1 144
4 ALREADY HAD A JOB	13 1545
5 NO REASON	38 7655
XXX	
vx364 SPWKN31 <b>4 600 - 603</b> SPWKN31 WHEN RETURNED THIS E4 SPELL JOB1 1990	
STOP WEEK N3 NON-EMPLOYMENT SPELL START E4 SPEL SINCE SUNDAY DECEMBER 31, 1900)	L IN 1990 (WEEKS
xxx BLANK 18365224	62860
yyy 0001:9999 34924	156
N3 SPELL REFERS TO THE THIRD INTERRUPTION (ABSENCE) FROM THIS JOB YEAR. IF THE N3 SPELL (INTERRUPTION) LASTED INTO THE NEXT CALENDAR RETURN WEEK OR THE SURVEY WEEK IS CONTAINED IN THIS FIELD, WHICH I THE STOP WEEK FOR THE THIRD NON WORKING PERIOD (N3) BETWEEN EMP THIS JOB (E3 TO E4). THE VALUE CORRESPONDS TO THE WEEK NUMBER SIN 1988 WEEK 01 = 4539 1988 WEEK 53 = 4591 1989 WEEK 01 = 4592 1989 WEEK 5 4644 1990 WEEK 53 = 4696. THE STOP WEEK OF N3 CORRESPONDS TO THE S EMPLOYMENT SPELL E4.	YEAR THEN THE JOB EVER IS EARLIER. THIS IS PLOYMENT SPELLS FOR CE DECEMBER 31, 1900. 3 = 4644 1990 WEEK 01 =
vx365 DURN3901 <b>5 604 - 608</b> DURN3901 DURATION OF N3 WORK SPELL JOB1 1990	
DURATION OF THE N3 SPELL	
xxx BLANK 18365224	62860

yyy 00001:99999 34924	156
THIS DURATION IS THE TOTAL NUMBER OF DAYS.	
vx366 Q88901 <b>1 609 - 609</b> Q88901 WORKED JOB CONTINUOUSLY JOB1 1990	
Q88 NOT COUNTING FULLY PAID VACATION OR EDUCATION L A FORTH BREAK OF A WEEK OR MORE FROM THIS JOB?	EAVE, DIDHAVE
xxx BLANK 18367723	62870
1 YES 2 NO	52122649420161
ХХХ	
vx367 SPWKE41 <b>4 610 - 613</b> SPWKE41 FOURTH STOP WORK THIS JOB1 1990	
STOP WEEK E4 SPELL START WEEK N4 SPELL (WEEKS SINCE 1900)	SUNDAY DEC. 31,
xxx BLANK 18381478	62927
yyy 0001:9999 18670	89
THIS IS THE FOURTH STOP WORK PERIOD FOR THIS JOB. THE VALUE CORRESPO NUMBER SINCE DECEMBER 31, 1900. 1988 WEEK 01 = 4539 1988 WEEK 53 = 4591 19 1989 WEEK 53 = 4644 1990 WEEK 01 = 4644 1990 WEEK 53 = 4696. THE STOP WEEK PERIOD FOUR E4 CORRESPONDS TO THE START WEEK OF NON WORKING PERIO INFORMATION IS NOT AVAILABLE FOR THE FOURTH ABSENCE UNTIL 1988. THE JO LABOUR FORCE STATUS IN 1986 AND 1987 WERE DERIVED FROM THE FORTH ABS	989 WEEK 01 = 4592 OF EMPLOYMENT D N4. JOB SEARCH DB STATUS AND
vx368 DURE4901 <b>5 614 - 618</b> DURE4901 DURATION OF E4 EMPLOYMENT SPELL JOB1 1990	
DURATION OF THE E4 EMPLOYMENT SPELL	
xxx BLANK 18367723	62870
yyy 00000:99999 32425	146
FOR THOSE WHOSE EMPLOYMENT SPELL CONTINUES PAST THE END OF THE CA DURATION IS CALCULATED FROM THE EARLIEST SURVEY DATE WHICH IS USUALI THE FOLLOWING YEAR 1991. THE DURATION IS THE TOTAL NUMBER OF DAYS.	
vx369 SNEE4901 <b>1 619 - 619</b> SNEE4901 E4 SPELL NOT ENDED JOB1 1990	
E4 SPELL NOT ENDED FLAG	
xxx BLANK 18381478	62927
1 COMPLETE SPELL 2	60 13414

Page 136 of 191

HIS FLAG INDICATES WHETHER SPELL HAS ENDED BY DECEMBER 31 OF REFERENC OR 1986. FOR 1986 DATA, THIS ITEM HAS TO BE USED IN CONJUNCTION WITH THE S HE JOB BECAUSE THE FLAG WAS SET RELATIVE TO THE SURVEY DATE (WHICH AVE I, 1987).		
		EKOF
370 Q90901 2 620 - 621 090901 MAIN REASON STOP WORK E4 JOB1 1990		
90 WHAT WAS THE MAIN REASON FOR STOPPING WORK?		
xxx BLANK 18387884	6296	64
13 E GOING TO SCHOOL	1	477
16 H LABOUR DISPUTE	0	0
17 J UNPAID OR PARTIALLY PAID VACATION	0	0
21 F TEMPORARY LAYOFF DUE TO SEASONAL CONDITIONS	26	2903
22 G TEMPORARY LAYOFF DUE TO NON-SEASON CONDITION	19	6974
25 M AN ON-CALL ARRANGEMENT	2	598
41 L FOUND A NEW JOB	0	0
42 N OTHER	2	238
51 A OWN ILLNESS	2	1073
52 B ACCIDENT	0	0
53 C PREGNANCY	0	0
54 D PERSONAL OR FAMILY RESPONSIBILITIES	0	0
55 I FULLY PAID VACATION	0	0
56 K FULLY PAID EDUCATION LEAVE	0	0
X		
371 Q91A1J1 <b>1 622 - 622</b> 991A1J1 UNEMPLOYMENT INSURANCE ABSENCE INCOME JOB1 1990		
91 DIDRECEIVE ANY OF THE FOLLOWING KIND OF FINANCIAL OMPENSATION FOR THIS ABSENCE?	-	
xxx BLANK 18387884	6296	64
1 YES - UNEMPLOYMENT INSURANCE	36	7202
2 NO - UNEMPLOYMENT INSURANCE	16	5063
x		
372 Q91A2J1 2 623 - 624 991A2J1 WEEKS UNEMPLOYMENT INSURANCE INCOME JOB1 1990		
	EIVE F	OR THIS
291A2J1 WEEKS UNEMPLOYMENT INSURANCE INCOME JOB1 1990 OW MANY WEEKS OF UNEMPLOYMENT INSURANCE DIDRECE BSENCE? xxx BLANK	EIVE F	
091A2J1 WEEKS UNEMPLOYMENT INSURANCE INCOME JOB1 1990 OW MANY WEEKS OF UNEMPLOYMENT INSURANCE DIDRECE BSENCE?	6298	

XXX	
vx373 Q91B1J1 <b>1</b> 625 - 625	
Q91B1J1 WORKERS COMPENSATION ABSENCE INCOME JOB1 1990	-
Q91 DIDRECEIVE ANY OF THE FOLLOWING KIND COMPENSATION FOR THIS ABSENCE?	OF FINANCIAL
xxx BLANK 18387884	62964
1 YES - WORKER'S COMPENSATION	0 0
2 NO - WORKER'S COMPENSATION	52 12264
xxx	
vx374 Q91B2J1 2 626 - 627 Q91B2J1 WEEKS WORKERS COMPENSATION INCOME JOB1 1990	
HOW MANY WEEKS OF WORKER'S COMPENSATIO ABSENCE?	N DIDRECEIVE FOR THIS
XXX BLANK	63016
18400148 00:99 WEEKS	0 0
	0 0
xxx	
vx375 Q91C1J1 <b>1 628 - 628</b> Q91C1J1 GROUP INSURANCE ABSENCE INCOME JOB1 1990	
Q91 DIDRECEIVE ANY OF THE FOLLOWING KIND COMPENSATION FOR THIS ABSENCE?	OF FINANCIAL
xxx BLANK	62964
18387884 1 YES - GROUP INSURANCE	2 899
2 NO - GROUP INSURANCE	50 11366
xxx	
vx376 Q91C2J1 <b>2</b> 629 - 630	
Q91C2J1 WEEKS GROUP INSURANCE INCOME JOB1 1990	
HOW MANY WEEKS OF GROUP INSURANCE DIDF	RECEIVE FOR THIS ABSENCE?
xxx BLANK 18399250	63014
00:99 WEEKS 899	2
000	
xxx	
xxx vx377 Q91D1J1 <b>1</b> 631 - 631	

Q91 DIDRECEIVE ANY OF THE FOLLOWING KIND OF FINANCIA	L
COMPENSATION FOR THIS ABSENCE?	62964
18387884 1 YES - AUTOMOBILE INSURANCE 2 NO - AUTOMOBILE INSURANCE	0 0 52 12264
XXX	
vx378 Q91D2J1 <b>2 632 - 633</b> Q91D2J1 WEEKS AUTO INSURANCE INCOME JOB1 1990	
HOW MANY WEEKS OF AUTOMOBILE INSURANCE DIDRECEIV ABSENCE?	E FOR THIS
xxx BLANK 18400148	63016
00:99 WEEKS	0 0
xxx xx379 Q91E1J1 1 634 - 634	
Q91E1J1 EMPLOYER FULL PAY ABSENCE INCOME JOB1 1990	
Q91 DIDRECEIVE ANY OF THE FOLLOWING KIND OF FINANCIA COMPENSATION FOR THIS ABSENCE?	L
xxx BLANK 18387884	62964
<ol> <li>YES - FULL PAY FROM THIS EMPLOYER</li> <li>NO - FULL PAY FROM THIS EMPLOYER</li> </ol>	0 0 52 12264
xxx	
vx380 Q91E2J1 <b>2 635 - 636</b> Q91E2J1 WEEKS EMPLOYER FULL PAY INCOME JOB1 1990	
HOW MANY WEEKS OF FULL PAY FROM THIS EMPLOYER DIDI THIS ABSENCE?	RECEIVE FOR
xxx BLANK 18400148	63016
00:99 WEEKS	0 0
xxx vx381 Q91F1J1 1 637 - 637	
Q91F1J1 EMPLOYER PARTIAL PAY ABSENCE INCOME JOB1 1990	
Q91 DIDRECEIVE ANY OF THE FOLLOWING KIND OF FINANCIA COMPENSATION FOR THIS ABSENCE?	۱L
xxx BLANK 18387884	62964
1 YES - PARTIAL PAY FROM THIS EMPLOYER	1 499

2 NO - PARTIAL PAY FROM THIS EMPLOYER	51	11765
ххх		
vx382 Q91F2J1 <b>2 638 - 639</b> Q91F2J1 WEEKS EMPLOYER PARTIAL PAY INCOME JOB1 1990		
HOW MANY WEEKS OF PARTIAL PAY FROM THIS EMPLOYER DID THIS ABSENCE?	REC	CEIVE FOR
xxx BLANK 18399649	630 ⁻	15
00:99 WEEKS 499		1
ххх		
vx383 Q91G1J1 <b>1 640 - 640</b> Q91G1J1 FINANCIAL COMPENSATION ABSENCE INCOME JOB1 1990		
Q91 DIDRECEIVE ANY OF THE FOLLOWING KIND OF FINANCIAL COMPENSATION FOR THIS ABSENCE?	-	
xxx BLANK 18387884	6296	54
1 YES - ANY OTHER FINANCIAL COMPENSATION	0	0
2 NO - ANY OTHER FINANCIAL COMPENSATION	52	12264
ххх		
vx384 Q91G2J1 2 641 - 642 Q91G2J1 WEEKS FINANCIAL COMPENSATION INCOME JOB1 1990		
HOW MANY WEEKS OF ANY OTHER FINANCIAL COMPENSATION FOR THIS ABSENCE?	DID	RECEIVE
XXX BLANK	6301	16
18400148 00:99 WEEKS		0 0
ххх		
vx385 Q93901 <b>1 643 - 643</b> Q93901 LOOK WORK DURING ABSENCE N4 JOB1 1990		
Q93 DIDLOOK FOR WORK AT ANY TIME DURING THIS ABSENCE	?	
xxx BLANK 18388957	6296	66
1 YES	7	823
2 NO	43	10369
ххх		
vx386 Q94A901 <b>1 644 - 644</b> Q94A901 METHOD 1 FIND WORK N4 ABSENCE JOB1 1990		

### Q94 WHAT DID...DO TO FIND WORK DURING THIS ABSENCE?

хх	x BLANK 18399326	6300	9
0	OTHER	0	0
1	CHECK WITH/REGISTERED AT: C.E.C.	3	358
2	CHECKED WITH OTHER PUBLIC EMPLOYMENT AGENCY	0	0
3	CHECKED WITH: PRIVATE EMPLOYMENT AGENCY	0	0
4	CHECKED WITH: UNION	0	0
5	CHECKED WITH: EMPLOYERS DIRECTLY	3	414
6	CHECKED WITH: FRIENDS OR RELATIVES	0	0
7	PLACED OR ANSWERED JOB ADS	0	0
8	LOOKED AT JOB ADS	0	0
9	NOT STATED	1	50

#### ххх

vx387 Q94B901 **1 645 - 645** 

Q94B901 METHOD 2 FIND WORK N4 ABSENCE JOB1 1990

### Q94 WHAT DID...DO TO FIND WORK DURING THIS ABSENCE?

xxx BLANK 18399844	6301	13
0 OTHER	0	0
1 CHECK WITH/REGISTERED AT: C.E.C.	0	0
2 CHECKED WITH OTHER PUBLIC EMPLOYMENT AGENCY	0	0
3 CHECKED WITH: PRIVATE EMPLOYMENT AGENCY	0	0
4 CHECKED WITH: UNION	0	0
5 CHECKED WITH: EMPLOYERS DIRECTLY	2	255
6 CHECKED WITH: FRIENDS OR RELATIVES	0	0
7 PLACED OR ANSWERED JOB ADS	0	0
8 LOOKED AT JOB ADS	0	0
9 NOT STATED	1	50

#### ххх

vx388 Q94C901 **1 646 - 646** Q94C901 METHOD 3 FIND WORK N4 ABSENCE JOB1 1990

## Q94 WHAT DID...DO TO FIND WORK DURING THIS ABSENCE?

XX	x BLANK 18399844	6301	3
0	OTHER	0	0
1	CHECK WITH/REGISTERED AT: C.E.C.	0	0
2	CHECKED WITH OTHER PUBLIC EMPLOYMENT AGENCY	0	0
3	CHECKED WITH: PRIVATE EMPLOYMENT AGENCY	0	0
4	CHECKED WITH: UNION	0	0
5	CHECKED WITH: EMPLOYERS DIRECTLY	0	0
6	CHECKED WITH: FRIENDS OR RELATIVES	1	115
7	PLACED OR ANSWERED JOB ADS	0	0
8	LOOKED AT JOB ADS	1	139

#### 9 NOT STATED

1 50

xxx		
vx389 Q94D901 <b>1 647 - 647</b> Q94D901 METHOD 4 FIND WORK N4 ABSENCE JOB1 1990		
Q94 WHAT DIDDO TO FIND WORK DURING THIS ABSENCE?		
xxx BLANK 18400098	630	15
0 OTHER	0	0
1 CHECK WITH/REGISTERED AT: C.E.C.	0	0
2 CHECKED WITH OTHER PUBLIC EMPLOYMENT AGENCY	0	0
3 CHECKED WITH: PRIVATE EMPLOYMENT AGENCY	0	0
4 CHECKED WITH: UNION	0	0
5 CHECKED WITH: EMPLOYERS DIRECTLY	0	0
6 CHECKED WITH: FRIENDS OR RELATIVES	0	0
7 PLACED OR ANSWERED JOB ADS	0	0
8 LOOKED AT JOB ADS	0	0
9 NOT STATED	1	50
ххх		
vx390 Q95901 1 648 - 648 Q95901 WANT WORK DURING ABSENCE N4 JOB1 1990 Q95 DIDWANT A JOB AT ANY TIME DURING THE ABSENCE?		
xxx BLANK 18389780	629	73
1 YES	18	3910
2 NO	25	6459
XXX		
vx391 Q96901 <b>1 649 - 649</b> <i>Q96901 ANY REASONNOT TAKE OTHER JOB JOB1 1990</i>		
Q96 WAS THERE ANY REASONCOULD NOT TAKE A JOB DURING ABSENCE?	G THI	S
xxx BLANK 18395416	629	91
0 OTHER	0	0
1 OWN ILLNESS OR DISABILITY	0	0
2 PERSONAL OR FAMILY RESPONSIBILITIES	0	0
3 GOING TO SCHOOL	0	0
4 ALREADY HAD A JOB	9	1714
5 NO REASON	16	3018
XXX		
vx392 SPWKN41 <b>4</b> 650 - 653		

SPWKN41 WHEN RETURNED THIS E5 SPELL JOB1 1990

xxx BLANK 18387884	62964
yyy 0001:9999 12264	52
N4 SPELL REFERS TO THE FOURTH INTERRUPTION YEAR. IF THE N4 SPELL (INTERRUPTION) LASTED IN RETURN WEEK OR THE SURVEY WEEK IS CONTAIN THE STOP WEEK FOR THE FOURTH NON WORKING THIS JOB (E4 TO E5). THE VALUE CORRESPONDS TO 1988 WEEK 01 = 4539 1988 WEEK 53 = 4591 1989 WE 4644 1990 WEEK 53 = 4696. THE STOP WEEK OF N4 ( EMPLOYMENT SPELL E5.	ITO THE NEXT CALENDAR YEAR THEN THE JOB ED IN THIS FIELD, WHICH EVER IS EARLIER. THIS IS PERIOD (N4) BETWEEN EMPLOYMENT SPELLS FOR O THE WEEK NUMBER SINCE DECEMBER 31, 1900. EK 01 = 4592 1989 WEEK 53 = 4644 1990 WEEK 01 =
vx393 DURN4901 <b>5 654 - 658</b> DURN4901 DURATION OF N4 WORK SPELL JOB1 199	90
DURATION OF THE N4 SPELL	
xxx BLANK 18387884	62964
yyy 00001:99999 12264	52
Q98901 WORKED JOB CONTINUOUSLY JOB1 1990 Q98 NOT COUNTING FULLY PAID VACA ANY OTHER BREAKS OF A WEEK OR M	TION OR EDUCATION LEAVE, DIDHAVE
xxx BLANK 18388008	62966
1 YES 2 NO	<b>21</b> 4110 <b>29</b> 8030
JOB SEARCH INFORMATION IS NOT AVAILABLE FOR THE JOB STATUS AND LABOUR FORCE STATUS VEC	R THE FOURTH ABSENCE UNTIL 1988 THIS DERIVING CTORS IN 1986 AND 1987.
<mark>xx395</mark> SPWKE51 <b>4 660 - 663</b> SPWKE51 FIFTH STOP WORK THIS JOB1 1990	
SPWKE51 FIFTH STOP WORK THIS JOB1 1990	5 SPELL (WEEKS SINCE SUNDAY DEC. 3
SPWKE51 FIFTH STOP WORK THIS JOB1 1990 STOP WEEK E5 SPELL START WEEK NS 1900) xxx BLANK	5 SPELL (WEEKS SINCE SUNDAY DEC. 3
SPWKE51 FIFTH STOP WORK THIS JOB1 1990 STOP WEEK E5 SPELL START WEEK NS 1900)	5 SPELL (WEEKS SINCE SUNDAY DEC. 3 62983 33

DURATION OF THE E5 EMPLOYMENT SPELL	
xxx BLANK 18391457	62983
yyy 00001:99999 8692	33
FOR THOSE WHOSE EMPLOYMENT SPELL CONTINUES PAS DURATION IS CALCULATED FROM THE EARLIEST SURVEY D THE FOLLOWING YEAR 1991. THE DURATION IS THE TOTAL	DATE WHICH IS USUALLY JANUARY 4TH OF
vx397 SNEE5901 1 669 - 669 SNEE5901 E5 SPELL NOT ENDED JOB1 1990	
E5 SPELL NOT ENDED FLAG	
xxx BLANK 18391457	62983
1 COMPLETE SPELL	<b>22</b> 4228
2 SPELL NOT ENDED	11 4463
THIS FLAG INDICATES WHETHER SPELL HAS ENDED BY DEF FOR 1986. FOR 1986 DATA, THIS ITEM HAS TO BE USED IN C THE JOB BECAUSE THE FLAG WAS SET RELATIVE TO THE S 21, 1987).	ONJUNCTION WITH THE STOP WEEK OF
ver208 0422144 <b>1</b> 670 670	
vx398 Q123JA1 <b>1 670 - 670</b> Q123JA1 FULL-TIME PART-TIME WORK JANUARY JOB1 1990	)
	BUSINESS FOR THE WHOLE
Q123JA1 FULL-TIME PART-TIME WORK JANUARY JOB1 1990 Q123 IN WHICH MONTHS DIDWORK AT THIS MONTH AND IN WHICH MONTHS DID HE/SHE	BUSINESS FOR THE WHOLE
Q123JA1 FULL-TIME PART-TIME WORK JANUARY JOB1 1990 Q123 IN WHICH MONTHS DIDWORK AT THIS MONTH AND IN WHICH MONTHS DID HE/SHE THE MONTH?	S BUSINESS FOR THE WHOLE WORK AT THIS BUSINESS PART OF
Q123JA1 FULL-TIME PART-TIME WORK JANUARY JOB1 1990 Q123 IN WHICH MONTHS DIDWORK AT THIS MONTH AND IN WHICH MONTHS DID HE/SHE THE MONTH? xxx BLANK 17685226 1 JANUARY WHOLE MONTH	S BUSINESS FOR THE WHOLE WORK AT THIS BUSINESS PART OF 60569
Q123JA1 FULL-TIME PART-TIME WORK JANUARY JOB1 1990 Q123 IN WHICH MONTHS DIDWORK AT THIS MONTH AND IN WHICH MONTHS DID HE/SHE THE MONTH? xxx BLANK 17685226 1 JANUARY WHOLE MONTH 665906 2 JANUARY PART MONTH	S BUSINESS FOR THE WHOLE WORK AT THIS BUSINESS PART OF 60569 2203
Q123JA1 FULL-TIME PART-TIME WORK JANUARY JOB1 1990 Q123 IN WHICH MONTHS DIDWORK AT THIS MONTH AND IN WHICH MONTHS DID HE/SHE THE MONTH? xxx BLANK 17685226 1 JANUARY WHOLE MONTH 665906 2 JANUARY PART MONTH 49015	S BUSINESS FOR THE WHOLE WORK AT THIS BUSINESS PART OF 60569 2203 244
Q123JA1 FULL-TIME PART-TIME WORK JANUARY JOB1 1990 Q123 IN WHICH MONTHS DIDWORK AT THIS MONTH AND IN WHICH MONTHS DID HE/SHE THE MONTH? xxx BLANK 17685226 1 JANUARY WHOLE MONTH 665906 2 JANUARY PART MONTH 49015 xxx	S BUSINESS FOR THE WHOLE WORK AT THIS BUSINESS PART OF 60569 2203 244
Q123JA1 FULL-TIME PART-TIME WORK JANUARY JOB1 1990 Q123 IN WHICH MONTHS DIDWORK AT THIS MONTH AND IN WHICH MONTHS DID HE/SHE THE MONTH? xxx BLANK 17685226 1 JANUARY WHOLE MONTH 665906 2 JANUARY PART MONTH 49015 xxx vx399 Q123FE1 1 671 - 671 Q123 IN WHICH MONTHS DIDWORK AT THIS MONTH AND IN WHICH MONTHS DID HE/SHE	S BUSINESS FOR THE WHOLE WORK AT THIS BUSINESS PART OF 60569 2203 244
Q123JA1 FULL-TIME PART-TIME WORK JANUARY JOB1 1990 Q123 IN WHICH MONTHS DIDWORK AT THIS MONTH AND IN WHICH MONTHS DID HE/SHE THE MONTH? xxx BLANK 17685226 1 JANUARY WHOLE MONTH 665906 2 JANUARY PART MONTH 49015 xxx yx399 Q123FE1 1 671 - 671 Q123 FE1 FULL-TIME PART-TIME WORK FEBRUARY JOB1 1990 Q123 IN WHICH MONTHS DIDWORK AT THIS MONTH AND IN WHICH MONTHS DID HE/SHE THE MONTH? xxx BLANK	BUSINESS FOR THE WHOLE WORK AT THIS BUSINESS PART OF 60569 2203 244 90 5 BUSINESS FOR THE WHOLE WORK AT THIS BUSINESS PART OF

xxx	
vx400 Q123MR1 <b>1</b> 672 - 672	
Q123MR1 FULL-TIME PART-TIME WORK MARCH JOB1 1990	
Q123 IN WHICH MONTHS DIDWORK AT THIS BUSIN MONTH AND IN WHICH MONTHS DID HE/SHE WORK THE MONTH?	
xxx BLANK 17683124	60571
1 MARCH WHOLE MONTH	2214
672209 2 MARCH PART MONTH	231 44815
xxx	
vx401 Q123AP1 <b>1 673 - 673</b> Q123AP1 FULL-TIME PART-TIME WORK APRIL JOB1 1990	
Q123 IN WHICH MONTHS DIDWORK AT THIS BUSIN MONTH AND IN WHICH MONTHS DID HE/SHE WORK THE MONTH?	
xxx BLANK 17676509	60540
1 APRIL WHOLE MONTH 689118	2300
2 APRIL PART MONTH	<b>176</b> 34520
XXX	
vx402 Q123MY1 <b>1 674 - 674</b> Q123MY1 FULL-TIME PART-TIME WORK MAY JOB1 1990	
Q123 IN WHICH MONTHS DIDWORK AT THIS BUSIN MONTH AND IN WHICH MONTHS DID HE/SHE WORK THE MONTH?	
xxx BLANK 17671237	60493
1 MAY WHOLE MONTH 695094	2388
2 MAY PART MONTH	135 33818
xxx	
vx403 Q123JN1 <b>1 675 - 675</b> Q123JN1 FULL-TIME PART-TIME WORK JUNE JOB1 1990	
Q123 IN WHICH MONTHS DIDWORK AT THIS BUSIN MONTH AND IN WHICH MONTHS DID HE/SHE WORK THE MONTH?	

1 JUNE WHOLE MONTH 694815	2396
2 JUNE PART MONTH	<b>127</b> 30832
XXX	
vx404 Q123JL1 <b>1 676 - 676</b> Q123JL1 FULL-TIME PART-TIME WORK JULY JOB1 1990	
Q123 IN WHICH MONTHS DIDWORK AT THIS BUSINESS MONTH AND IN WHICH MONTHS DID HE/SHE WORK AT T THE MONTH?	
xxx BLANK 17700475	60568
1 JULY WHOLE MONTH 625257	2216
2 JULY PART MONTH	232 74416
XXX	
vx405 Q123AU1 <b>1 677 - 677</b> Q123AU1 FULL-TIME PART-TIME WORK AUGUST JOB1 1990	
Q123 IN WHICH MONTHS DIDWORK AT THIS BUSINESS MONTH AND IN WHICH MONTHS DID HE/SHE WORK AT T THE MONTH?	HIS BUSINESS PART OF
xxx BLANK 17702847	60573
1 AUGUST WHOLE MONTH 646156	2243
2 AUGUST PART MONTH	200 51145
XXX	
vx406 Q123SE1 <b>1</b> 678 - 678	
Q123SE1 FULL-TIME PART-TIME WORK SEPTEMBER JOB1 1990	
Q123SE1 FULL-TIME PART-TIME WORK SEPTEMBER JOB1 1990 Q123 IN WHICH MONTHS DIDWORK AT THIS BUSINESS MONTH AND IN WHICH MONTHS DID HE/SHE WORK AT T THE MONTH?	
Q123 IN WHICH MONTHS DIDWORK AT THIS BUSINESS MONTH AND IN WHICH MONTHS DID HE/SHE WORK AT T THE MONTH?	
Q123 IN WHICH MONTHS DIDWORK AT THIS BUSINESS MONTH AND IN WHICH MONTHS DID HE/SHE WORK AT T THE MONTH? xxx BLANK 17688173 1 SEPTEMBER WHOLE MONTH	HIS BUSINESS PART OF
Q123 IN WHICH MONTHS DIDWORK AT THIS BUSINESS MONTH AND IN WHICH MONTHS DID HE/SHE WORK AT T THE MONTH? xxx BLANK 17688173	HIS BUSINESS PART OF
Q123 IN WHICH MONTHS DIDWORK AT THIS BUSINESS MONTH AND IN WHICH MONTHS DID HE/SHE WORK AT T THE MONTH? xxx BLANK 17688173 1 SEPTEMBER WHOLE MONTH 679053	60540 2341

Q123 IN WHICH MONTHS DIDWORK AT THIS BUSI	NESS FOR THE WHOLE	
MONTH AND IN WHICH MONTHS DID HE/SHE WORK THE MONTH?	AT THIS BUSINESS PART OF	
xxx BLANK	60563	
17694105		
1 OCTOBER WHOLE MONTH 666921	2281	
2 OCTOBER PART MONTH	<b>172</b> 39123	
XXX		
vx408 Q123NO1 <b>1 680 - 680</b> Q123NO1 FULL-TIME PART-TIME WORK NOVEMBER JOB1 1990		
Q123 IN WHICH MONTHS DIDWORK AT THIS BUSINESS FOR THE WHOLE MONTH AND IN WHICH MONTHS DID HE/SHE WORK AT THIS BUSINESS PART OF THE MONTH?		
xxx BLANK 17706248	60632	
1 NOVEMBER WHOLE MONTH 649431	2172	
2 NOVEMBER PART MONTH	212 44469	
ххх		
vx409 Q123DE1 <b>1 681 - 681</b> Q123DE1 FULL-TIME PART-TIME WORK DECEMBER JOB1 1990		
Q123 IN WHICH MONTHS DIDWORK AT THIS BUSI MONTH AND IN WHICH MONTHS DID HE/SHE WORK THE MONTH?		
XXX BLANK	60480	
17660046 1 DECEMBER WHOLE MONTH	2255	
666856 2 DECEMBER PART MONTH	281 73246	
ххх		
vx410 Q101J1 <b>1 682 - 682</b> Q101J1 WEEKS PER MONTH USUALLY WORK JOB1 1990		
Q101 HOW MANY WEEKS PER MONTH DIDUSUAL	LY WORK AT THIS JOB?	
xxx BLANK 5515492	19808	
1:4 WEEKS 12884656	43208	
FOUR WEEKS IS CONSIDERED WORKING THE FULL MONTH		
vx411 Q102J1 <b>1 683 - 683</b> Q102J1 PAID DAYS PER WEEK USUALLY WORK JOB1 1990		

xxx BLANK 5515492	19808
1:7 DAYS 12884656	43208
ххх	
vx412 Q103J1 <b>3 684 - 686</b> Q103J1 PAID HOURS PER DAY USUALLY WORK JOB1 1990	
Q103 ON THE DAYS THATWORKED AT THIS DAY DIDUSUALLY WORK?	JOB HOW MANY PAID HOURS PE
xxx BLANK 5515492	19808
010:240 HOURS 12884656	43208
INTERVIEWERS WERE MORE LIKELY TO ROUND HALF HOUR INTERVIEWER MANUAL WHERE 7.5 HOURS WAS ROUNDED T	
vx413 FTPT901 <b>1 687 - 687</b> FTPT901 WORKED PART-TIME FULL-TIME JOB1 1990	
FULL-TIME PART-TIME FLAG	
xxx BLANK NO JOB OR SELF-EMPLOYED JOB 6415699	22951
XXX BLANK NO JOB OR SELF-EMPLOYED JOB	22951 31536
xxx BLANK NO JOB OR SELF-EMPLOYED JOB 6415699 1 FULL-TIME	
<ul> <li>xxx BLANK NO JOB OR SELF-EMPLOYED JOB 6415699</li> <li>1 FULL-TIME 9565849</li> <li>2 PART-TIME</li> </ul>	31536 8529 WORK SCHEDULE INVOLVED 120 OR RE HOURS PER WEEK. A JOB IS VER THAN 120 HOURS WORK PER MONTH. A A CUMULATIVE TOTAL OF 120 HOURS OR JOB. THE LFS DEFINITION IS BASED ON OURS PER LUNAR MONTH GREATER THAN
<ul> <li>xxx BLANK NO JOB OR SELF-EMPLOYED JOB 6415699</li> <li>1 FULL-TIME 9565849</li> <li>2 PART-TIME 2418601</li> <li>A JOB IS CLASSIFIED AS FULL-TIME IF THE USUAL MONTHLY MORE HOURS. THE LFS DEFINITION IS BASED ON 30 OR MOI CLASSIFIED A PART-TIME IF THE JOB WOULD REQUIRE FEW PERSON MAY HAVE MORE THAN ONE PART-TIME JOB WITH MORE BUT THEY DO NOT TECHNICALLY HAVE A FULL-TIME W WORKING FEWER THAN 30 HOURS PER WEEK. FULL-TIME H</li> </ul>	31536 8529 WORK SCHEDULE INVOLVED 120 OR RE HOURS PER WEEK. A JOB IS /ER THAN 120 HOURS WORK PER MONTH. A A CUMULATIVE TOTAL OF 120 HOURS OR JOB. THE LFS DEFINITION IS BASED ON IOURS PER LUNAR MONTH GREATER THAN
<ul> <li>xxx BLANK NO JOB OR SELF-EMPLOYED JOB 6415699</li> <li>1 FULL-TIME 9565849</li> <li>2 PART-TIME 2418601</li> <li>A JOB IS CLASSIFIED AS FULL-TIME IF THE USUAL MONTHLY MORE HOURS. THE LFS DEFINITION IS BASED ON 30 OR MOU CLASSIFIED A PART-TIME IF THE JOB WOULD REQUIRE FEW PERSON MAY HAVE MORE THAN ONE PART-TIME JOB WITH MORE BUT THEY DO NOT TECHNICALLY HAVE A FULL-TIME A WORKING FEWER THAN 30 HOURS PER WEEK. FULL-TIME A 119. PART-TIME HOURS PER LUNAR MONTH LESS THAN 120.</li> <li>yx414 Q104J1 2 688 - 689</li> </ul>	31536 8529 WORK SCHEDULE INVOLVED 120 OR RE HOURS PER WEEK. A JOB IS VER THAN 120 HOURS WORK PER MONTH. A A CUMULATIVE TOTAL OF 120 HOURS OR JOB. THE LFS DEFINITION IS BASED ON OURS PER LUNAR MONTH GREATER THAN 1990
<ul> <li>xxx BLANK NO JOB OR SELF-EMPLOYED JOB 6415699</li> <li>1 FULL-TIME 9565849</li> <li>2 PART-TIME 2418601</li> <li>A JOB IS CLASSIFIED AS FULL-TIME IF THE USUAL MONTHLY MORE HOURS. THE LFS DEFINITION IS BASED ON 30 OR MOI CLASSIFIED A PART-TIME IF THE JOB WOULD REQUIRE FEW PERSON MAY HAVE MORE THAN ONE PART-TIME JOB WITH MORE BUT THEY DO NOT TECHNICALLY HAVE A FULL-TIME H 119. PART-TIME HOURS PER LUNAR MONTH LESS THAN 120.</li> <li>vx414 Q104J1 2 688 - 689 Q104J1 EXTRA HOURS PERFERRED WORK MONTHLY JOB1</li> <li>Q104 HOW MANY ADDITIONAL HOURS PER MI</li> </ul>	31536 8529 WORK SCHEDULE INVOLVED 120 OR RE HOURS PER WEEK. A JOB IS VER THAN 120 HOURS WORK PER MONTH. A A CUMULATIVE TOTAL OF 120 HOURS OR JOB. THE LFS DEFINITION IS BASED ON OURS PER LUNAR MONTH GREATER THAN 1990

WFTPT901 WANTS FULL-TIME PART-TIME WORK JOB1 1990

### WANTS FULL-TIME PART-TIME FLAG

xxx BLANK 15981548	54487
1 WANTS FULL-TIME 289912	1190
2 WANTS PART-TIME 2128689	7339

A JOB IS CLASSIFIED AS FULL-TIME IF THE USUAL MONTHLY WORK SCHEDULE INVOLVED 120 OR MORE HOURS. THE LFS DEFINITION IS BASED ON 30 OR MORE HOURS PER WEEK. A JOB IS CLASSIFIED A PART-TIME IF THE JOB WOULD REQUIRE FEWER THAN 120 HOURS WORK PER MONTH. A PERSON MAY HAVE MORE THAN ONE PART-TIME JOB WITH A CUMULATIVE TOTAL OF 120 HOURS OR MORE BUT THEY DO NOT TECHNICALLY HAVE A FULL-TIME JOB. THE LFS DEFINITION IS BASED ON WORKING FEWER THAN 30 HOURS PER WEEK. FULL-TIME HOURS PER LUNAR MONTH GREATER THAN 119. PART-TIME HOURS PER LUNAR MONTH LESS THAN 120.

vx416 Q105AJ1 **1** 691 - 691

Q105AJ1 1ST REASON NOT WANT EXTRA HOURS JOB1 1990

# Q105 WHAT WERE THE REASONS...DID NOT WORK THESE ADDITIONAL HOURS AT THIS JOB?

XXX BLANK	58178
17038530	
0 OTHER	<b>106</b> 28871
1 OWN ILLNESS OR DISABILITY	32 7892
2 PERSONAL OR FAMILY RESPONSIBILITIES	<b>46</b> 16458
3 GOING TO SCHOOL	<b>99</b> 31129
ADDITIONAL HOURS NOT OFFERED BY EMPLOYER 1066845	3780
5 SCHEDULING OF ADDITIONAL HOURS NOT SUITABLE	<b>72</b> 17575
PAYMENT FOR ADDITIONAL HOURS NOT SUFFICIENT	26 11456
7 TRANSPORTATION PROBLEMS	2 1177
NO REASON GIVEN	19 5024
9 NOT STATED 175190	656

#### ххх

vx417 Q105BJ1 **1** 692 - 692

Q105BJ1 2ND REASON NOT WANT EXTRA HOURS JOB1 1990

# Q105 WHAT WERE THE REASONS...DID NOT WORK THESE ADDITIONAL HOURS AT THIS JOB?

xxx BLANK 18159679	621:	33
0 OTHER	0	0
1 OWN ILLNESS OR DISABILITY	3	1265
2 PERSONAL OR FAMILY RESPONSIBILITIES	2	233
3 GOING TO SCHOOL	6	2420
4 ADDITIONAL HOURS NOT OFFERED BY EMPLOYER	115	29856
5 SCHEDULING OF ADDITIONAL HOURS NOT SUITABLE	71	22313

2

6	PAYMENT FOR ADDITIONAL HOURS NOT SUFFICIENT	15	3558
7	TRANSPORTATION PROBLEMS	8	3797
8	NO REASON GIVEN	7	1838
9	NOT STATED 175190	656	
xxx			

vx418 Q105CJ1 **1 693 - 693** Q105CJ1 3RD REASON NOT WANT EXTRA HOURS JOB1 1990

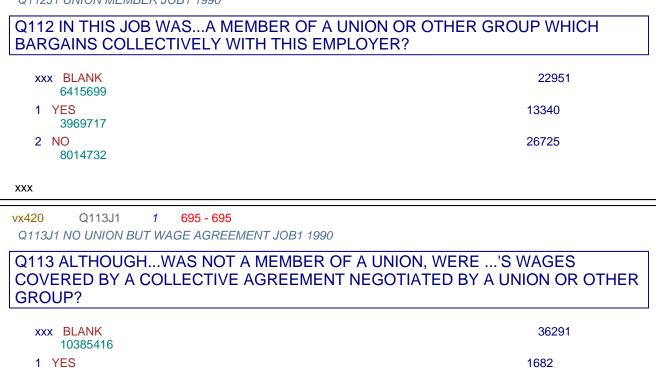
# Q105 WHAT WERE THE REASONS...DID NOT WORK THESE ADDITIONAL HOURS AT THIS JOB?

xx	x BLANK 18216237	6234	11
0	OTHER	0	0
1	OWN ILLNESS OR DISABILITY	0	0
2	PERSONAL OR FAMILY RESPONSIBILITIES	0	0
3	GOING TO SCHOOL	0	0
4	ADDITIONAL HOURS NOT OFFERED BY EMPLOYER	1	581
5	SCHEDULING OF ADDITIONAL HOURS NOT SUITABLE	2	691
6	PAYMENT FOR ADDITIONAL HOURS NOT SUFFICIENT	6	2399
7	TRANSPORTATION PROBLEMS	5	2447
8	NO REASON GIVEN	5	2603
9	NOT STATED 175190	656	

### ххх

vx419 Q112J1 **1** 694 - 694

Q112J1 UNION MEMBER JOB1 1990



03/06/2008

522085 2 NO 7492647	25043
ххх	
vx421 Q114J1 <b>1 696 - 696</b> Q114J1 JOB CONNECTED PENSION PLAN JOB1 1990	
Q114 WASCOVERED BY A PENSION PLAN CONNECT NOT COUNT CPP/QPP, DEFERRED PROFIT SHARING F SAVINGS PLANS FOR RETIREMENT)	N N N
xxx BLANK 6415699	22951
1 YES 5245308	16873
2 NO 6739141	23192
XXX	
vx422 Q106J1 <b>1 697 - 697</b> Q106J1 PAID BY HOUR JOB1 1990	
Q106 AT THIS JOB WAS PAID BY THE HOUR?	
xxx BLANK 6415699	22951
1 YES 7578187	26167
2 NO 4406262	13898
xxx	
vx423 DVWAG901 <b>6 698 - 703</b> DVWAG901 HOURLY WAGE RATE JOB1 1990	
DVWAGE FOR 1990	
xxx BLANK 22951/6415699 000000:999998 (9999V99) 11984449	40065
ALL WAGE RATES HAVE BEEN CALCULATED TO AN HOURLY RATE THE REPRESENT CENTS. STARTING IN 1987, A SECOND WAGE RATE VARIAE INCLUDES COMMISSIONS, TIPS, BONUSES, AND OVERTIME IN THE HOU	BLE IS AVAILABLE WHICH
vx424 Q109J1 <b>1 704 - 704</b> Q109J1 COMMISSION TIPS BONUSES PAID OVERTIME JOB1 1990	
Q109 IN 1990 DIDRECEIVE ANY COMMISSIONS, TIPS OVERTIME FROM THIS JOB?	, BONUSES OR PAID
xxx BLANK 6415699	22951
1 YES 2404835	7986
<b>n</b>	

2 NO 9579614	32079
xxx	
vx425 DVTIPS1 6 705 - 710 DVTIPS1 HOURLY WAGE RATE WITH TIPS ETC JOB1 1990	
HOURLY WAGE RATE INCLUDING TIPS COMMISSIONS OVERTIME IN 1990 FROM HIS EMPLOYER.	BONUSES AND PAID
xxx BLANK 22951/6415699 000000:999998 (9999V99) 11984449	40065
ххх	
vx426 Q107BJ1 <b>1 711 - 711</b> Q107BJ1 BEFORE TAX WAGE SALARY JOB1 1990	
Q107 AT THIS JOB WHAT WAS'S USUAL WAGE OR SA AND OTHER DEDUCTIONS FROM THIS EMPLOYER?	ALARY BEFORE TAXES
xxx BLANK 7953325	27968
1 HOURLY	20690
5873563 2 DAILY	637
159081 3 WEEKLY	2747
927185 4 EVERY TWO WEEKS	1814
505449 5 TWICE A MONTH	<b>301</b> 93439
6 MONTHLY 655389	2658
7 YEARLY 1828228	4804
8 OTHER 404489	1397
XXX	
vx427 Q119J1 <b>1 712 - 712</b> Q119J1 TOTAL EMPLOYED ALL LOCATION JOB1 1990	
Q119 IN TOTAL ABOUT HOW MANY PERSONS WERE EN LOCATIONS IN CANADA?	MPLOYED AT ALL
XXX BLANK	22951
6415699 1 19 OR LESS	10592
2740306 2 20 TO 99	6093
1956771 3 100 TO 499	4655
1482852 4 500 OR OVER	13012
	10012

4485132 5 DON'T KNOW 1319388	5713	
IF SAMPLE SIZE PERMITS DETAILED CUSTOM TABULATIONS MAY E CANADA'S, SPECIAL SURVEYS GROUP WHICH PROVIDE MORE INFO OTHER INFORMATION SUCH AS NUMBER OF EMPLOYER LOCATION TABULATED IF SAMPLE SIZE PERMITS.	ORMATION ON THIS VARIABLE.	
vx429 Q126A_90 <b>2 719 - 720</b> Q126A_90 INTERVIEWER CHECK LAST WORK JOB 1990		
Q126A INTERVIEWER CHECK ITEM 22		
<b>xxx</b> BLANK 15982055	53709	
01:12 MONTH(S) 2418093	9307	
IF TOTAL IN ITEM 22 IS 90 FOR EVERY JOB THIS SHOWS MOST RECENT MONTH AT WHICH RESPONDENT WORKED AT A JOB OR BUSINESS FROM ITEM 22, THEN GO TO Q127. OTHERWISE GO TO Q135. ITEM 22, WHEN DID RESPONDENT LAST WORK AT THIS JOB OR BUSINESS?		
vx430 Q126B_90 <b>1 721 - 721</b> Q126B_90 INTERVIEWER CHECK LAST WORK JOB 1990		
Q126B INTERVIEWER CHECK ITEM 22		
xxx BLANK 6829398	24399	
1 OTHERWISE 11570750	38617	
IF TOTAL IN ITEM 22 IS 90 FOR EVERY JOB THIS SHOWS MOST REC RESPONDENT WORKED AT A JOB OR BUSINESS FROM ITEM 22, TH Q135. ITEM 22, WHEN DID RESPONDENT LAST WORK AT THIS JOB	IEN GO TO Q127. OTHERWISE GO TO	
vx431 Q127_90 1 722 - 722 Q127_90 WANT JOB SINCE LAST WORK 1990		
Q127 DIDLOOK FOR WORK AT ANY TIME FROM (REPEAT MONTH IN ITEM 126) UNTIL THE END OF DECEMBER 1990?		
xxx BLANK 15982055	53709	
1 YES 1074778	4128	
2 NO 1343315	5179	
ххх		
vx432 Q128JA90 1 723 - 723 Q128JA90 JANUARY LAST LOOKED WORK 1990		
Q128 IN WHICH MONTH(S) DIDLOOK FOR WORK?	)	
xxx BLANK 18345717	62827	
1		

1 JANUARY	189 54432
ххх	
vx433 Q128FE90 1 724 - 724 Q128FE90 FEBURARY LAST LOOKED WORK 1990	
Q128 IN WHICH MONTH(S) DIDLOOK FOR WORK?	
xxx BLANK 18327121	62780
1 FEBRUARY	236 73027
ххх	
vx434 Q128MR90 <b>1 725 - 725</b> Q128MR90 MARCH LAST LOOKED WORK 1990	
Q128 IN WHICH MONTH(S) DIDLOOK FOR WORK?	
xxx BLANK 18316527	62717
1 MARCH	299 83621
ххх	
vx435         Q128AP90         1         726 - 726           Q128AP90         MARCH LAST LOOKED WORK 1990           Q128 IN WHICH MONTH(S) DIDLOOK FOR WORK?	
xxx BLANK	62634
18283459 1 APRIL 116689	382
ххх	
vx436 Q128MY90 <b>1 727 - 727</b> Q128MY90 MAY LAST LOOKED WORK 1990	
Q128 IN WHICH MONTH(S) DIDLOOK FOR WORK?	
xxx BLANK 18256536	62545
1 MAY	471
143612 xxx	
vx437 Q128JN90 1 728 - 728	
Q128JN90 JUNE LAST LOOKED WORK 1990	
Q128 IN WHICH MONTH(S) DIDLOOK FOR WORK?	
xxx BLANK 18221380	62412
1 JUNE	604

178768 XXX vx438 Q128JL90 729 - 729 1 Q128JL90 JULY LAST LOOKED WORK 1990 Q128 IN WHICH MONTH(S) DID...LOOK FOR WORK? **XXX** BLANK 62165 18162426 1 JULY 851 237722 XXX vx439 Q128AU90 1 730 - 730 Q128AU90 AUGUST LAST LOOKED WORK 1990 Q128 IN WHICH MONTH(S) DID...LOOK FOR WORK? **XXX BLANK** 61889 18080734 1 AUGUST 1127 319414 ххх vx440 Q128SE90 1 731 - 731 Q128SE90 SEPTEMBER LAST LOOKED WORK 1990 Q128 IN WHICH MONTH(S) DID...LOOK FOR WORK? **XXX** BLANK 61360 17932145 **1** SEPTEMBER 1656 468003 XXX vx441 Q1280C90 1 732 - 732 Q1280C90 OCTOBER LAST LOOKED WORK 1990 Q128 IN WHICH MONTH(S) DID...LOOK FOR WORK? **XXX BLANK** 60727 17774430 **1** OCTOBER 2289 625718 XXX vx442 Q128NO90 1 733 - 733 Q128NO90 NOVEMBER LAST LOOKED WORK 1990 Q128 IN WHICH MONTH(S) DID...LOOK FOR WORK? **XXX BLANK** 60010 17615933

1 NOVEMBER 784215	3006	
xxx		
vx443 Q128DE90 <b>1 734 - 734</b> Q128DE90 DECEMBER LAST LOOKED WORK 1990		
Q128 IN WHICH MONTH(S) DIDLOOK FOR WORK?		
xxx BLANK 17401684	592	)4
1 DECEMBER 998464	3812	
xxx		
vx444 Q128_90 <b>2 735 - 736</b> Q128_90 TOTAL LAST LOOKED WORK 1990		
IN WHICH MONTHS DIDLOOK FOR WORK?		
xxx BLANK	588	38
17325370 01:12 MONTH	4	28
1074778	4	120
xxx		
	OD?	
vx445 Q129A_90 <b>1 737 - 737</b> Q129A_90 METHOD 1 FIND WORK END 1990	OD? 588	38
vx445 Q129A_90 1 737 - 737 Q129A_90 METHOD 1 FIND WORK END 1990 Q129 WHAT DIDDO TO FIND WORK DURING THIS PERI xxx BLANK		38 18145
vx445 Q129A_90 1 737 - 737 Q129A_90 METHOD 1 FIND WORK END 1990 Q129 WHAT DIDDO TO FIND WORK DURING THIS PERI xxx BLANK 17325370	588	
vx445 Q129A_90 1 737 - 737 Q129A_90 METHOD 1 FIND WORK END 1990 Q129 WHAT DIDDO TO FIND WORK DURING THIS PERI xxx BLANK 17325370 0 OTHER 1 CHECK WITH/REGISTERED AT: C.E.C.	588	
vx445 Q129A_90 1 737 - 737 Q129A_90 METHOD 1 FIND WORK END 1990 Q129 WHAT DIDDO TO FIND WORK DURING THIS PERI xxx BLANK 17325370 0 OTHER 1 CHECK WITH/REGISTERED AT: C.E.C. 663807	588 61 2740	18145
<ul> <li>vx445 Q129A_90 1 737 - 737 Q129A_90 METHOD 1 FIND WORK END 1990</li> <li>Q129 WHAT DIDDO TO FIND WORK DURING THIS PERION</li> <li>xxx BLANK 17325370</li> <li>0 OTHER</li> <li>1 CHECK WITH/REGISTERED AT: C.E.C. 663807</li> <li>2 CHECKED WITH OTHER PUBLIC EMPLOYMENT AGENCY</li> </ul>	588 61 2740 74	18145 28401
<ul> <li>vx445 Q129A_90 1 737 - 737</li> <li>Q129A_90 METHOD 1 FIND WORK END 1990</li> <li>Q129 WHAT DIDDO TO FIND WORK DURING THIS PERION</li> <li>xxx BLANK 17325370</li> <li>0 OTHER</li> <li>1 CHECK WITH/REGISTERED AT: C.E.C. 663807</li> <li>2 CHECKED WITH OTHER PUBLIC EMPLOYMENT AGENCY</li> <li>3 CHECKED WITH: PRIVATE EMPLOYMENT AGENCY</li> </ul>	588 61 2740 74 32	18145 28401 12337
<ul> <li>vx445 Q129A_90 1 737 - 737 Q129A_90 METHOD 1 FIND WORK END 1990</li> <li>Q129 WHAT DIDDO TO FIND WORK DURING THIS PERION</li> <li>xxx BLANK 17325370</li> <li>0 OTHER</li> <li>1 CHECK WITH/REGISTERED AT: C.E.C. 663807</li> <li>2 CHECKED WITH OTHER PUBLIC EMPLOYMENT AGENCY</li> <li>3 CHECKED WITH: PRIVATE EMPLOYMENT AGENCY</li> <li>4 CHECKED WITH: UNION</li> <li>5 CHECKED WITH: EMPLOYERS DIRECTLY</li> </ul>	588 61 2740 74 32 131	18145 28401 12337
<ul> <li>vx445 Q129A_90 1 737 - 737 Q129A_90 METHOD 1 FIND WORK END 1990</li> <li>Q129 WHAT DIDDO TO FIND WORK DURING THIS PERION</li> <li>xxx BLANK 17325370</li> <li>0 OTHER</li> <li>1 CHECK WITH/REGISTERED AT: C.E.C. 663807</li> <li>2 CHECKED WITH OTHER PUBLIC EMPLOYMENT AGENCY</li> <li>3 CHECKED WITH: PRIVATE EMPLOYMENT AGENCY</li> <li>4 CHECKED WITH: UNION</li> <li>5 CHECKED WITH: EMPLOYERS DIRECTLY 233341</li> </ul>	588 61 2740 74 32 131 858	18145 28401 12337 41551
<ul> <li>vx445 Q129A_90 1 737 - 737 Q129A_90 METHOD 1 FIND WORK END 1990</li> <li>Q129 WHAT DIDDO TO FIND WORK DURING THIS PERION</li> <li>xxx BLANK 17325370</li> <li>0 OTHER</li> <li>1 CHECK WITH/REGISTERED AT: C.E.C. 663807</li> <li>2 CHECKED WITH OTHER PUBLIC EMPLOYMENT AGENCY</li> <li>3 CHECKED WITH: PRIVATE EMPLOYMENT AGENCY</li> <li>4 CHECKED WITH: UNION</li> <li>5 CHECKED WITH: EMPLOYERS DIRECTLY 233341</li> <li>6 CHECKED WITH: FRIENDS AND RELATIVES</li> </ul>	588 61 2740 74 32 131 858 70	18145 28401 12337 41551 25401
<ul> <li>vx445 Q129A_90 1 737 - 737</li> <li>Q129A_90 METHOD 1 FIND WORK END 1990</li> <li>Q129 WHAT DIDDO TO FIND WORK DURING THIS PERION</li> <li>xxx BLANK 17325370</li> <li>0 OTHER</li> <li>1 CHECK WITH/REGISTERED AT: C.E.C. 663807</li> <li>2 CHECKED WITH OTHER PUBLIC EMPLOYMENT AGENCY</li> <li>3 CHECKED WITH: PRIVATE EMPLOYMENT AGENCY</li> <li>4 CHECKED WITH: UNION</li> <li>5 CHECKED WITH: EMPLOYERS DIRECTLY 233341</li> <li>6 CHECKED WITH: FRIENDS AND RELATIVES</li> <li>7 PLACED OR ANSWERED JOB ADS</li> </ul>	588 61 2740 74 32 131 858 70 36	18145 28401 12337 41551 25401 12140
<ul> <li>vx445 Q129A_90 1 737 - 737 Q129A_90 METHOD 1 FIND WORK END 1990</li> <li>Q129 WHAT DIDDO TO FIND WORK DURING THIS PERION</li> <li>xxx BLANK 17325370</li> <li>0 OTHER</li> <li>1 CHECK WITH/REGISTERED AT: C.E.C. 663807</li> <li>2 CHECKED WITH OTHER PUBLIC EMPLOYMENT AGENCY</li> <li>3 CHECKED WITH: PRIVATE EMPLOYMENT AGENCY</li> <li>4 CHECKED WITH: UNION</li> <li>5 CHECKED WITH: EMPLOYERS DIRECTLY 233341</li> <li>6 CHECKED WITH: FRIENDS AND RELATIVES</li> <li>7 PLACED OR ANSWERED JOB ADS</li> <li>8 LOOKED AT JOB ADS</li> </ul>	588 61 2740 74 32 131 858 70 36 63	18145 28401 12337 41551 25401 12140 18394
<ul> <li>vx445 Q129A_90 1 737 - 737 Q129A_90 METHOD 1 FIND WORK END 1990</li> <li>Q129 WHAT DIDDO TO FIND WORK DURING THIS PERION</li> <li>xxx BLANK 17325370</li> <li>0 OTHER</li> <li>1 CHECK WITH/REGISTERED AT: C.E.C. 663807</li> <li>2 CHECKED WITH OTHER PUBLIC EMPLOYMENT AGENCY</li> <li>3 CHECKED WITH: PRIVATE EMPLOYMENT AGENCY</li> <li>4 CHECKED WITH: UNION</li> <li>5 CHECKED WITH: EMPLOYERS DIRECTLY 233341</li> <li>6 CHECKED WITH: FRIENDS AND RELATIVES</li> <li>7 PLACED OR ANSWERED JOB ADS</li> <li>8 LOOKED AT JOB ADS</li> <li>9 NOT STATED</li> </ul>	588 61 2740 74 32 131 858 70 36 63	18145 28401 12337 41551 25401 12140 18394
<ul> <li>vx445 Q129A_90 1 737 - 737 Q129A_90 METHOD 1 FIND WORK END 1990</li> <li>Q129 WHAT DIDDO TO FIND WORK DURING THIS PERION</li> <li>xxx BLANK 17325370</li> <li>O OTHER</li> <li>CHECK WITH/REGISTERED AT: C.E.C. 663807</li> <li>CHECKED WITH OTHER PUBLIC EMPLOYMENT AGENCY</li> <li>CHECKED WITH: PRIVATE EMPLOYMENT AGENCY</li> <li>CHECKED WITH: PRIVATE EMPLOYMENT AGENCY</li> <li>CHECKED WITH: UNION</li> <li>CHECKED WITH: EMPLOYERS DIRECTLY 233341</li> <li>CHECKED WITH: FRIENDS AND RELATIVES</li> <li>PLACED OR ANSWERED JOB ADS</li> <li>LOOKED AT JOB ADS</li> <li>NOT STATED</li> </ul> METHODS TO FIND WORK AT END OF YOUR NON WORKING PERIOD. vx446 Q129B_90 1 738 - 738	588 61 2740 74 32 131 858 70 36 63 63	18145 28401 12337 41551 25401 12140 18394

	17525473		
0	OTHER	0	0
1	CHECK WITH/REGISTERED AT: C.E.C.	44	9472
2	CHECKED WITH OTHER PUBLIC EMPLOYMENT AGENCY	76	23953
3	CHECKED WITH: PRIVATE EMPLOYMENT AGENCY	49	15733
4	CHECKED WITH: UNION	148	41158
5	CHECKED WITH: EMPLOYERS DIRECTLY 474720	1959	
6	CHECKED WITH: FRIENDS AND RELATIVES 115027	403	
7	PLACED OR ANSWERED JOB ADS	201	56870
8	LOOKED AT JOB ADS 116480	390	
9	NOT STATED	63	21261
METH	IODS TO FIND WORK AT END OF YOUR NON WORKING PERIOD.		
vx447	Q129C_90 1 739 - 739		

Q129C_90 METHOD 3 FIND WORK END 1990

## Q129 WHAT DID...DO TO FIND WORK DURING THIS PERIOD?

XX BLANK	608	44
17826933		
OTHER	0	0
CHECK WITH/REGISTERED AT: C.E.C.	0	0
CHECKED WITH OTHER PUBLIC EMPLOYMENT AGENCY	0	0
CHECKED WITH: PRIVATE EMPLOYMENT AGENCY	4	3454
CHECKED WITH: UNION	10	4164
CHECKED WITH: EMPLOYERS DIRECTLY	187	50350
CHECKED WITH: FRIENDS AND RELATIVES 149240	608	
PLACED OR ANSWERED JOB ADS 127306	482	
LOOKED AT JOB ADS 217440	818	
NOT STATED	63	21261

### METHODS TO FIND WORK AT END OF YOUR NON WORKING PERIOD.

vx448 Q129D_90 **1** 740 - 740

Q129D_90 METHOD 4 FIND WORK END 1990

## Q129 WHAT DID...DO TO FIND WORK DURING THIS PERIOD?

хх	x BLANK 18100221	6188	2
0	OTHER	0	0
1	CHECK WITH/REGISTERED AT: C.E.C.	0	0
2	CHECKED WITH OTHER PUBLIC EMPLOYMENT AGENCY	0	0
3	CHECKED WITH: PRIVATE EMPLOYMENT AGENCY	0	0
4	CHECKED WITH: UNION	1	878
5	CHECKED WITH: EMPLOYERS DIRECTLY	6	3996
6	CHECKED WITH: FRIENDS AND RELATIVES	29	6488

7

<ul> <li>7 PLACED OR ANSWERED JOB ADS</li> <li>8 LOOKED AT JOB ADS</li> <li>226523</li> </ul>	192 843	40780	
9 NOT STATED	63	21261	
METHODS TO FIND WORK AT END OF YOUR NON WORKING PERIOD.			

VX449 Q130A_90 **1** 741 - 741

Q130A_90 DIFFICULTY FIND WORK NO INFORMATION

Q130A DID ANY OF THE FOLLOWING CAUSE... DIFFICULTY WHEN LOOKING FOR WORK?

xxx BLANK NOT APPLICABLE 17325370	58888
1 YES - NOT ENOUGH INFORMATION ABOUT AVAILABLE JOB 202174	766
2 NO - NOT ENOUGH INFORMATION ABOUT AVAILABLE JOB 872604	3362

DIFFICULTY FINDING WORK END OF 1990 NON WORKING PERIOD.

vx450 Q130B_90 1 742 - 742 Q130B_90 DIFFICULTY FIND WORK NOT RIGHT SKILLS

Q130B DID ANY OF THE FOLLOWING CAUSE... DIFFICULTY WHEN LOOKING FOR WORK?

xxx BLANK NOT APPLICABLE 17325370	58888
1 YES - NOT THE RIGHT SKILLS FOR AVAILABLE JOBS 376617	1466
2 NO - NOT THE RIGHT SKILLS FOR AVAILABLE JOBS 698161	2662

DIFFICULTY FINDING WORK END OF 1990 NON WORKING PERIOD.

vx451 Q130C_90 1 743 - 743 Q130C_90 DIFFICULTY FIND WORK LOW EDUCATION

Q130C DID ANY OF THE FOLLOWING CAUSE... DIFFICULTY WHEN LOOKING FOR WORK?

xxx BLANK NOT APPLICABLE 17325370	58888
1 YES - NOT ENOUGH EDUCATION FOR AVAILABLE JOBS 279368	1136
2 NO - NOT ENOUGH EDUCATION FOR AVAILABLE JOBS 795410	2992

DIFFICULTY FINDING WORK END OF 1990 NON WORKING PERIOD.

VX452 Q130D_90 1 744 - 744

Q130D_90 DIFFICULTY FIND WORK PHYSICALMENTAL DISABILITY

Q130D DID ANY OF THE FOLLOWING CAUSE... DIFFICULTY WHEN LOOKING FOR WORK?

xxx BLANK NOT APPLICABLE 17325370	58888
<ol> <li>YES - HAVING A LONG-TERM PHYSICAL\MENTAL PROBLEM</li> <li>NO - HAVING A LONG-TERM PHYSICAL\MENTAL PROBLEM 1040362</li> </ol>	128 34416 4000
DIFFICULTY FINDING WORK END OF 1990 NON WORKING PERIOD.	
VX453 Q130E_90 1 745 - 745	
Q130E_90 DIFFICULTY FIND WORK JOB SHORTAGE Q130E DID ANY OF THE FOLLOWING CAUSE DIFFICUL WORK?	TY WHEN LOOKING FOR
xxx BLANK NOT APPLICABLE 17325370	58888
1 YES - A SHORTAGE OF JOBS IN THE AREA 891284	3638
2 NO - A SHORTAGE OF JOBS IN THE AREA 183494	490
DIFFICULTY FINDING WORK END OF 1990 NON WORKING PERIOD.	
vx454 Q130F_90 1 746 - 746 Q130F_90 DIFFICULTY FIND WORK ANYTHING ELSE	
Q130F DID ANY OF THE FOLLOWING CAUSE DIFFICUL WORK?	TY WHEN LOOKING FOR
xxx BLANK NOT APPLICABLE 17325370	58888
1 YES - ANYTHING ELSE 101897	323
2 NO - ANYTHING ELSE 972881	3805
DIFFICULTY FINDING WORK END OF 1990 NON WORKING PERIOD.	
vx455 Q131_90 <b>1 747 - 747</b> Q131_90 WANT JOB IN 1990	
	RIOD?
Q131 DIDWANT A JOB AT ANY TIME DURING THIS PER	
xxx BLANK	57837
xxx BLANK 17056834 1 YES	57837 676
xxx BLANK 17056834	
xxx BLANK 17056834 1 YES 156306 2 NO	676
xxx BLANK 17056834 1 YES 156306 2 NO 1187008	676

xxx BLANK 18383442 1 JANUARY	62959 57 16706
xxx	
vx457 Q132FE90 <b>1 749 - 749</b> Q132FE90 WANTED JOB WORK FEBRUARY 1990	
Q132 IN WHICH MONTH(S) DIDWANT A JOB?	
XXX BLANK	62963
18384559 1 FEBRUARY	<b>53</b> 15589
xxx	
vx458 Q132MR90 <b>1 750 - 750</b> Q132MR90 WANTED JOB WORK MARCH 1990	
Q132 IN WHICH MONTH(S) DIDWANT A JOB?	
XXX BLANK	62965
18387580 1 MARCH	<b>51</b> 12568
xxx	
vx459 Q132AP90 1 751 - 751	
Q132AP90 WANTED JOB WORK APRIL 1990 Q132 IN WHICH MONTH(S) DIDWANT A JOB?	
xxx BLANK 18389295	62963
1 APRIL	53 10853
ххх	
<b>vx460</b> Q132MY90 <b>1 752 - 752</b> Q132MY90 WANTED JOB WORK MAY 1990	
Q132 IN WHICH MONTH(S) DIDWANT A JOB?	
xxx BLANK	62963
18391056	
1 MAY	53 9092
xxx	
vx461 Q132JN90 <b>1 753 - 753</b> Q132JN90 WANTED JOB WORK JUNE 1990	
Q132 IN WHICH MONTH(S) DIDWANT A JOB?	
XXX BLANK	62961
18389664 1 JUNE	55 10484

XXX	
vx462 Q132JL90 <b>1 754 - 754</b> Q132JL90 WANTED JOB WORK JULY 1990	
Q132 IN WHICH MONTH(S) DIDWANT A JOB?	
xxx BLANK 18381213	62939
1 JULY	77 18936
ххх	
vx463 Q132AU90 <b>1 755 - 755</b> Q132AU90 WANTED JOB WORK AUGUST 1990	
Q132 IN WHICH MONTH(S) DIDWANT A JOB?	
xxx BLANK 18373853	62905
1 AUGUST	111 26295
ххх	
vx464 Q132SE90 <b>1 756 - 756</b> Q132SE90 WANTED JOB WORK SEPTEMBER 1990	
Q132 IN WHICH MONTH(S) DIDWANT A JOB?	
xxx BLANK 18351552	62831
1 SEPTEMBER	<b>185</b> 48597
ххх	
vx465 Q132OC90 <b>1 757 - 757</b> Q132OC90 WANTED JOB WORK OCTOBER 1990	
Q132 IN WHICH MONTH(S) DIDWANT A JOB?	
xxx BLANK 18330411	62748
1 OCTOBER	268 69737
ххх	
vx466 Q132NO90 <b>1 758 - 758</b> Q132NO90 WANTED JOB WORK NOVEMBER 1990	
Q132 IN WHICH MONTH(S) DIDWANT A JOB?	
xxx BLANK 18306574	62617
1 NOVEMBER	<b>399</b> 93574

vx467 Q132DE90 <b>1 759 - 759</b>	
Q132DE90 WANTED JOB WORK DECEMBER 1990	
Q132 IN WHICH MONTH(S) DIDWANT A JOB?	
xxx BLANK 18255933	62392
1 DECEMBER 144216	624
144210	
XXX	
vx468 Q132_90 <b>2 760 - 761</b> Q132_90 TOTAL MONTHS WANT A JOB SINCH LAST JOB 1990	
IN WHICH MONTHS DIDWANT A JOB?	
XXX BLANK	62340
18243842 01:12 MONTH	676
156306	
xxx	
vx469 Q133_90 <b>1 762 - 762</b>	
Q133_90 REASON COULD NOT WORK END YEAR 1990	
Q133 WAS THERE ANY REASONCOULD NOT TAKE A PERIOD?	JOB DURING THIS
XXX BLANK NOT LOOKING OR NOT WANTING WORK 17169064	58212
0 OTHER 58386	199
1 OWN ILLNESS OR DISABILITY 44846	124
2 PERSONAL OR FAMILY RESPONSIBILITIES 28416	86
3 GOING TO SCHOOL 30440	100
4 ALREADY HAD A JOB	19 6344
5 NO REASON 1062653	4276
xxx	
vx470 Q134_90 <b>1 763 - 763</b>	
Q134_90 UNEMPLOYMENT INCOME END OF YEAR 1988	
Q134 DIDRECEIVE UNEMPLOYMENT INSURANCE BE DURING THIS PERIOD?	NEFITS AT ANY TIME
XXX BLANK	53709
15982055 1 YES	4259
993327 2 NO	5048
	0010

1424766	
ххх	
vx471 Q135_90 1 764 - 764 Q135_90 SATISIFIED NUMBER WEEKS WORKED 1990	
Q135 IN 1990 WASSATISFIED WITH THE NUM	BER OF WEEKS WORKED?
xxx BLANK 4411306	15092
1 YES 11884511	39943
2 NO 2104331	7981
xxx	
vx472 Q136_90 <b>1 765 - 765</b> Q136_90 MORE FEWER WEEKS WANTED WORK 1990	
Q136 IN 1990 DIDWANT TO WORK MORE WE	EKS OR FEWER WEEKS?
xxx BLANK 16295817	55035
1 MORE WEEKS	7423
1929765 2 FEWER WEEKS 174566	558
xxx	
vx473 Q140_90 <b>1 766 - 766</b> Q140_90 EVER HAD JOB MORE THAN 5 MONTHS	
Q140 HASEVER WORKED AT A JOB OR BUS LONGER?	INESS FOR SIX MONTHS OR
XXX BLANK	47924
13988843 1 YES	10677
3193561 2 NO 1217745	4415
ххх	
vx474 DTLSTWKD <b>4</b> 767 - 770 DTLSTWKD DATE LAST WORKED BEFORE 1990	
DATE LAST WORKED BEFORE 1990 OR DATE	AT AGE 15
XXX BLANK	47924
13988843 0000 NOT AVAILABLE	10677
3193561 yyy 0001:9999 1217745	4415

vx475 Q141_90 <b>1 771 - 771</b> Q141_90 WANT JOB ANYTIME 1990	
Q141 DIDWANT A JOB AT ANY TIME DURING 1990?	
XXX BLANK	47924
13988843 1 YES	2190
609280 2 NO 3802025	12902
xxx	
vx476 Q142JA90 <b>1 772 - 772</b> Q142JA90 WANT JOB JANUARY 1990	
Q142 IN WHICH MONTH(S) DIDWANT A JOB?	
xxx BLANK 18034521	61707
1 JANUARY 365627	1309
xxx	
vx477 Q142FE90 <b>1 773 - 773</b> Q142FE90 WANT JOB FEBRUARY 1990	
Q142 IN WHICH MONTH(S) DIDWANT A JOB?	
xxx BLANK 18026344	61692
1 FEBRUARY 373804	1324
xxx	
vx478 Q142MR90 <b>1 774 - 774</b> Q142MR90 WANT JOB MARCH 1990	
Q142 IN WHICH MONTH(S) DIDWANT A JOB?	
xxx BLANK 18027039	61679
1 MARCH 373109	1337
xxx	
vx479 Q142AP90 1 775 - 775 Q142AP90 WANT JOB APRIL 1990	
Q142 IN WHICH MONTH(S) DIDWANT A JOB?	
XXX BLANK	61670

18027345 1 APRIL 372803	1346
ххх	
vx480 Q142MY90 <b>1</b> 776 - 776 Q142MY90 WANT JOB MAY 1990	
Q142 IN WHICH MONTH(S) DIDWANT A JOB?	
XXX BLANK	61603
17999337 1 MAY 400812	1413
xxx	
vx481 Q142JN90 1 777 - 777 Q142JN90 WANT JOB JUNE 1990	
Q142 IN WHICH MONTH(S) DIDWANT A JOB?	
xxx BLANK 17950378	61439
1 JUNE 449770	1577
xxx	
vx482 Q142JL90 <b>1</b> 778 - 778 <i>Q142JL90 WANT JOB JULY 1990</i>	
Q142 IN WHICH MONTH(S) DIDWANT A JOB?	
xxx BLANK 17912397	61212
1 JULY 487751	1804
xxx	
vx483 Q142AU90 <b>1 779 - 779</b> <i>Q142AU90 WANT JOB AUGUST 1990</i>	
Q142 IN WHICH MONTH(S) DIDWANT A JOB?	
xxx BLANK 17919692	61227
1 AUGUST 480456	1789
xxx	
vx484 Q142SE90 1 780 - 780	
Q142SE90 WANT JOB SEPTEMBER 1990 Q142 IN WHICH MONTH(S) DIDWANT A JOB?	

xxx BLANK 17977376	61526
1 SEPTEMBER 422772	1490
xxx	
x485 Q142OC90 <b>1 781 - 781</b> Q142OC90 WANT JOB OCTOBER 1990	
Q142 IN WHICH MONTH(S) DIDWANT A JOB?	
XXX BLANK	61554
17987101 1 OCTOBER	1462
413047 xx	
<pre>&lt;486 Q142NO90 1 782 - 782</pre>	
Q142 IN WHICH MONTH(S) DIDWANT A JOB?	
xxx BLANK 17980773	61548
1 NOVEMBER 419375	1468
xx	
x487 Q142DE90 <b>1</b> 783 - 783	
Q142 IN WHICH MONTH(S) DIDWANT A JOB?	
XXX BLANK	61551
17984324 1 DECEMBER 415824	1465
413624 xx	
<a>488 Q142_90 2 784 - 785</a>	
Q142_90 TOTAL MONTHS WANTED JOB 1990	
N WHICH MONTHS DIDWANT A JOB?	
xxx BLANK 17790868	60826
01:12 MONTH 609280	2190
xx	
x489 Q143_90 <i>1</i> 786 - 786	

xxx BLANK	60826
17790868	
1 YES 495939	1724
2 NO 113342	466
ххх	
vx490 Q144JA90 <b>1 787 - 787</b> Q144JA90 JANUARY LAST LOOK FOR WORK 1990	
Q144 IN WHICH MONTH(S) DIDLOOK FOR WORK?	
xxx BLANK 18129663	62107
1 JANUARY 270485	909
ххх	
vx491 Q144FE90 <b>1 788 - 788</b>	
Q144FE90 FEBRUARY LAST LOOK FOR WORK 1990 Q144 IN WHICH MONTH(S) DIDLOOK FOR WORK?	
xxx BLANK 18126195	62095
1 FEBRUARY 273953	921
ххх	
vx492 Q144MR90 1 789 - 789 Q144MR90 MARCH LAST LOOK FOR WORK 1990	
Q144 IN WHICH MONTH(S) DIDLOOK FOR WORK?	
xxx BLANK 18121583	62067
1 MARCH 278565	949
xxx	
vx493 Q144AP90 <b>1 790 - 790</b>	
Q144AP90 APRIL LAST LOOK FOR WORK 1990	
Q144 IN WHICH MONTH(S) DIDLOOK FOR WORK?	
xxx BLANK 18107013	62031
1 APRIL	985

Q144 IN WHICH MONTH(S) DIDLOOK FOR WORK?	
Q144 IN WHICH MONTH(3) DIDLOOK FOR WORK?	
xxx BLANK 18078521	61942
1 MAY 321627	1074
XXX	
vx495 Q144JN90 <b>1 792 - 792</b> Q144JN90 JUNE LAST LOOK FOR WORK 1990	
Q144 IN WHICH MONTH(S) DIDLOOK FOR WORK?	
XXX BLANK	61798
18035144 1 JUNE	1218
365005	
XXX	
vx496 Q144JL90 <b>1 793 - 793</b>	
Q144JL90 JULY LAST LOOK FOR WORK 1990	
Q144 IN WHICH MONTH(S) DIDLOOK FOR WORK?	
xxx BLANK 18023156	61686
1 JULY 376992	1330
570392	
XXX	
vx497 Q144AU90 <b>1 794 - 794</b> Q144AU90 AUGUST LAST LOOK FOR WORK 1990	
Q144 IN WHICH MONTH(S) DIDLOOK FOR WORK?	
xxx BLANK	61728
xxx BLANK 18032199	
xxx BLANK	61728 1288
xxx BLANK 18032199 1 AUGUST	
xxx BLANK 18032199 1 AUGUST 367950	
xxx BLANK 18032199 1 AUGUST 367950 xxx vx498 Q144SE90 1 795 - 795	
xxx BLANK 18032199 1 AUGUST 367950 xxx vx498 Q144SE90 1 795 - 795 Q144SE90 SEPTEMBER LAST LOOK FOR WORK 1990	

1144 IN WHICH MONTH(S) DIDLOOK FOR WORK?     61939       xxx BLANK     61939       19076253     1077       323895     1077       x     500     Q144N090     1 797 - 797       144 IN WHICH MONTH(S) DIDLOOK FOR WORK 1990     1144 IN WHICH MONTH(S) DIDLOOK FOR WORK?       1144 IN WHICH MONTH(S) DIDLOOK FOR WORK?     61944       18076222     1 NOVEMBER     1072       xxx BLANK     61944     18076222       1 NOVEMBER     1072     323926       x     501     Q144DE90     1 798 - 798       1144 IN WHICH MONTH(S) DIDLOOK FOR WORK 1990     1144 IN WHICH MONTH(S) DIDLOOK FOR WORK?       x     502     Q144_90     2 799 - 800       1144 IN WHICH MONTH(S) DIDLOOK FOR WORK 1990     1046       x     502     Q144_90     2 799 - 800       1144_90 TOTAL MONTHS LAST LOOKED FOR WORK 1990     1046       xxx     BLANK     61292       17904210     01:12 MONTH     1724       495939     1     801 - 801	x499 Q144OC90 <b>1 796 - 796</b> Q144OC90 OCTOBER LAST LOOK FOR WORK 1990	
xxx         BLANK 18076253         61939           1         OCTOBER 323895         1077           x         500         Q144N090         1         797 - 797           144N090         NOVEMBER LAST LOOK FOR WORK 1990         1144 IN WHICH MONTH(S) DIDLOOK FOR WORK?           xxx         BLANK 18076222         61944           1         NOVEMBER 323926         1072           x         501         Q144DE90         1         798 - 798           1444 IN WHICH MONTH(S) DIDLOOK FOR WORK 1990         1072           x         501         Q144DE90         1         798 - 798           1444 IN WHICH MONTH(S) DIDLOOK FOR WORK 1990         1144 IN WHICH MONTH(S) DIDLOOK FOR WORK?         61970           1046         317228         1046         317228         1046           x         502         Q144_90         2         799 - 800         1144         90         1046           17904210         0 <t< th=""><th></th><th></th></t<>		
1       OCTOBER 323895       1077         x       500       Q144NO90       1       797 - 797         1144NO90 NOVEMBER LAST LOOK FOR WORK 1990       1144 IN WHICH MONTH(S) DIDLOOK FOR WORK?       61944         1076 222       01       NOVEMBER       61944         1076 222       1       NOVEMBER       61944         1076 222       1       NOVEMBER       61944         1072       323926       1072         x       501       Q144DE90       1       798 - 798         1144 IN WHICH MONTH(S) DIDLOOK FOR WORK?       61970         1144 IN WHICH MONTH(S) DIDLOOK FOR WORK?       61970         1144 IN WHICH MONTH(S) DIDLOOK FOR WORK?       61970         11 DECEMBER       1046         xxx< BLANK       61970         1046       317228       1046         x       502       Q144_90       2       799 - 800         1144_90 TOTAL MONTHS LAST LOOKED FOR WORK 1990       1046       1144_90         OTAL NUMBER OF MONTHS       61292       1124         xxx       BLANK       61292       1724         495939       1       801-801       1724	xxx BLANK	61939
x 500 Q144N090 1 797-797 144N090 NOVEMBER LAST LOOK FOR WORK 1990 1444 IN WHICH MONTH(S) DIDLOOK FOR WORK? 501 Q144DE90 1 798-798 144DE90 DECEMBER LAST LOOK FOR WORK 1990 1444DE90 DECEMBER LAST LOOK FOR WORK 1990 1444 IN WHICH MONTH(S) DIDLOOK FOR WORK? 501 Q144_90 2 799-800 1 DECEMBER 1046 502 Q144_90 2 799-800 144_90 TOTAL MONTHS LAST LOOKED FOR WORK 1990 COTAL NUMBER OF MONTHS 502 Q144_90 2 799-800 144_90 TOTAL MONTHS LAST LOOKED FOR WORK 1990 COTAL NUMBER OF MONTHS 503 Q145A_90 1 801-801		1077
500         Q144NO90         1         797 - 797           1144NO90 NOVEMBER LAST LOOK FOR WORK 1990         1144 IN WHICH MONTH(S) DIDLOOK FOR WORK?           xxx         BLANK         61944           18076222         1         1072           323926         1072         323926           x         501         Q144DE90         1         798 - 798           1444 IN WHICH MONTH(S) DIDLOOK FOR WORK 1990         1144DE90         61970           1444 IN WHICH MONTH(S) DIDLOOK FOR WORK?         61970           xxx         BLANK         61970           18082920         1         DECEMBER         1046           317228         1046         317228         1046           x         502         Q144_90         2         799 - 800           144_90         799 - 800         1046         1046           317228         x         502         Q144_90         2         799 - 800           144_90         799 - 800         1046         1292         1046           x         502         Q144_90         2         799 - 800         1144_90         1144_90         1144_90         1144_90         1144_90         1144_90         1144_90         1144_90	323895	
144N090 NOVEMBER LAST LOOK FOR WORK 1990         144 IN WHICH MONTH(S) DIDLOOK FOR WORK?         xxx       BLANK         18076222         1 NOVEMBER         21 NOVEMBER         21 NOVEMBER         21 NOVEMBER         21 NOVEMBER         21 NOVEMBER         22 Q144DE90         21 DECEMBER         22 Q144_90         2 Y         20 Q144_90         2 Y99-800         1444_90         2 Y99-800         1444_90         2 Y99-800         1444_90         2 Y99-800         1444_90         2 Y99-800         144_90         2 Y99-800         144_90         2 Y99-800         144_90         2 Y144_90         2 Y99-800         144_90         2 Y144_90         2 Y99-800         144_90         1000         12 Q144_90         12 T12         144_90         12 T12         12 Q144_90         12 T12         13 T128         14 495939         1724	XX	
xxx     BLANK     61944       1     NOVEMBER     1072       323926     1072       x     501     Q144DE90     1       501     Q144DE90     1     798 - 798       1444     IN WHICH MONTH(S)     DIDLOOK FOR WORK 1990       1144     IN WHICH MONTH(S)     DIDLOOK FOR WORK?       xxx     8LANK     61970       1     DECEMBER     1046       317228     1046       x     502     Q144_90       2     799 - 800       144_90     7     799 - 800       144_90     7     799 - 800       144_90     7     799 - 800       144_90     7     799 - 800       144_90     7     799 - 800       144_90     7     799 - 800       144_90     7     799 - 800       144_90     7     799 - 800       144_90     7     799 - 800       144_90     7     799 - 800       144_90     1     1046       xx     BLANK     61292       17904210     1724       95939     1     1724       x     503     Q145A_90     1	x <mark>500</mark> Q144NO90 <b>1 797 - 797</b> Q144NO90 NOVEMBER LAST LOOK FOR WORK 1990	
18076222       1072         1       323926         x       501         201       Q144DE90       1         798-798       798         1144DE90       DECEMBER LAST LOOK FOR WORK 1990         1144 IN WHICH MONTH(S) DIDLOOK FOR WORK?       61970         1202       1         11       DECEMBER         317228       61970         x       502         Q144_90       2         799-800       144-90         144-90       799-800         144-90       799-800         144-90       799-800         144-90       799-800         144-90       799-800         144-90       799-800         144-90       799-800         144-90       179-800         144-90       179-800         144-90       179-800         144-90       179-800         112       MONTH         495939       1724         9503       Q145A_90       1         203       Q145A_90       1	Q144 IN WHICH MONTH(S) DIDLOOK FOR WORK?	
1 NOVEMBER 323926 x 501 Q144DE90 1 798-798 144DE90 DECEMBER LAST LOOK FOR WORK 1990 1441 IN WHICH MONTH(S) DIDLOOK FOR WORK? 1444 IN WHICH MONTH(S) DIDLOOK FOR WORK? 1046 1046 1046 1046 1046 1046 1046 1046 1046 1046 1046 1046 1046 1046 1046 1046 1046 1046 1046 1046 1046 1046 1046 1046 1046 1046 1046 1046 1046 1046 1046 1046 1046 1046 1046 1046 1046 1046 1046 1046 1046 1046 1046 1046 1046 1046 1046 1046 1046 1046 1046 1046 1046 1046 1046 1046 1046 1046 1046 1046 1046 1046 1046 1046 1046 1046 1046 1046 1046 1046 1046 1046 1046 1046 1046 1046 1046 1046 1046 1046 1046 1046 1046 1046 1046 1046 1046 1046 1046 1046 1046 1046 1046 1046 1046 1046 1046 1046 1046 1046 1046 1046 1046 1046 1046 1046 1046 1046 1046 1046 1046 1046 1046 1046 1046 1046 1046 1046 1046 1046 1046 1046 1046 1046 1046 1046 1046 1046 1046 1046 1046 1046 1046 1046 1046 1046 1046 1046 1046 1046 1046 1046 1046 1046 1046 1046 1046 1046 1046 1046 1046 1046 1046 1046 1046 1046 1046 1046 1046 1046 1046 1046 1046 1046 1046 1046 1046 1046 1046 1046 1046 1046 1046 1046 1046 1046 1046 1046 1046 1046 1046 1046 1046 1046 1046 1046 1046 1046 1046 1046 1046 1046 1046 1046 1046 1046 1046 1046 1046 1046 1046 1046 1046 1046 1046 1046 1046 1046 1046 1046 1046 1046 1046 1046 1046 1046 1046 1046 1046 1046 1046 1046 1046 1046 1046 1046 1046 1046 1046 1046 1046 1046 1046 1046 1046 1046 1046 1046 1046 1046 1046 1046 1046 1046 1046 1046 1046 1046 1046 1046 1046 1046 1046 1046 1046 1046 1046 1046 1046 1046 1046 1046 1046 1046 1046 1046 1046 1046 1046 1046 1046 1046 1046 1046 1046 1046 1046 1046 1046 1046 1046 1046 1046 1046 1046 1046 1046 1046 1046 1046 1046 1046 1046 1046 1046 1046 1046 1046 1046 1046 1046 1046 1046 1046 1046 1046 1046 1046 1046 1046 1046 10		61944
x 501 Q144DE90 1 798-798 144DE90 DECEMBER LAST LOOK FOR WORK 1990 1444 IN WHICH MONTH(S) DIDLOOK FOR WORK? (18082920 1 DECEMBER 317228 x 502 Q144_90 2 799-800 144_90 TOTAL MONTHS LAST LOOKED FOR WORK 1990 OTAL NUMBER OF MONTHS xxx BLANK 17904210 01:12 MONTH 495939 x 503 Q145A_90 1 801-801	1 NOVEMBER	1072
501       Q144DE90       1       798 - 798         1144DE90       DECEMBER LAST LOOK FOR WORK 1990         1144 IN WHICH MONTH(S)       DIDLOOK FOR WORK?         xxx       BLANK       61970         18082920       1       1046         317228       1046         x       502       Q144_90       2       799 - 800         1144_90       TOTAL MONTH'S LAST LOOKED FOR WORK 1990       1046         OTAL NUMBER OF MONTHS       61292         xxx       BLANK       61292         01:12       MONTH       1724         495939       1       801 - 801		
1144DE90 DECEMBER LAST LOOK FOR WORK 1990         1144 IN WHICH MONTH(S) DIDLOOK FOR WORK?         xxx BLANK         18082920       61970         1 DECEMBER       1046         317228       1046         x         502 Q144_90 2 799-800         144 IN WHICH MONTH'S LAST LOOKED FOR WORK 1990         OTAL MONTH'S LAST LOOKED FOR WORK 1990         OTAL NUMBER OF MONTH'S         XXX BLANK         17904210       1724         01:12 MONTH       1724         495939       1         \$ Q145A_90 1         801-801		
xxx     BLANK 18082920     61970       1     DECEMBER 317228     1046       x     502     Q144_90     2     799 - 800       v144_90     TOTAL MONTHS LAST LOOKED FOR WORK 1990     0144_90       OTAL NUMBER OF MONTHS     61292       xxx     BLANK 17904210     61292       01:12     MONTH 495939     1724       xx     503     Q145A_90     1	Q144DE90 DECEMBER LAST LOOK FOR WORK 1990	
18082920       1046         1 DECEMBER 317228       1046         x       502 Q144_90 2 799 - 800         502 Q144_90 TOTAL MONTHS LAST LOOKED FOR WORK 1990       0144_90 TOTAL MONTHS LAST LOOKED FOR WORK 1990         OTAL NUMBER OF MONTHS       61292         17904210       01:12 MONTH 495939         01:12 MONTH 495939       1724         xx       503 Q145A_90 1 801 - 801	Q144 IN WHICH MONTH(S) DIDLOOK FOR WORK?	
1 DECEMBER       1046         317228       1046         x       502 Q144_90 2 799 - 800         502 Q144_90 TOTAL MONTHS LAST LOOKED FOR WORK 1990       0144         OTAL NUMBER OF MONTHS       61292         17904210       01:12 MONTH         01:12 MONTH       1724         495939       1         x       503 Q145A_90 1		61970
x 502 Q144_90 2 799 - 800 144_90 TOTAL MONTHS LAST LOOKED FOR WORK 1990 OTAL NUMBER OF MONTHS XXX BLANK 61292 17904210 01:12 MONTH 1724 495939 x 503 Q145A_90 1 801 - 801	1 DECEMBER	1046
502       Q144_90       2       799 - 800         1144_90       TOTAL MONTHS LAST LOOKED FOR WORK 1990         OTAL NUMBER OF MONTHS         OTAL NUMBER OF MONTHS         xxx       BLANK       61292         17904210       01:12       MONTH         01:12       MONTH       1724         495939       xx         503       Q145A_90       1         801 - 801       1		
1144_90 TOTAL MONTHS LAST LOOKED FOR WORK 1990         OTAL NUMBER OF MONTHS         61292         XXX BLANK         17904210       61292         01:12 MONTH       1724         495939       1724         503 Q145A_90       1801-801	xx	
xxx BLANK 61292 17904210 01:12 MONTH 1724 495939 x 503 Q145A_90 1 801 - 801	Q144_90 2 799 - 800 Q144_90 TOTAL MONTHS LAST LOOKED FOR WORK 1990	
17904210 01:12 MONTH 495939 x 503 Q145A_90 1 801 - 801	TOTAL NUMBER OF MONTHS	
01:12 MONTH 495939 x 503 Q145A_90 1 801 - 801		61292
x 503 Q145A_90 <b>1 801 - 801</b>	01:12 MONTH	1724
503 Q145A_90 <b>1 801 - 801</b>		
—	XX	
	(503 Q145A_90 1 801 - 801 Q145A_90 METHOD 1 FIND WORK SINCE LAST JOB 1990	
145 IN 1990, WHAT DIDDO TO FIND WORK?		
xxx BLANK 61293	Q145 IN 1990, WHAT DIDDO TO FIND WORK?	

1	CHECK WITH/REGISTERED AT: C.E.C. 246501	931	
2	CHECKED WITH OTHER PUBLIC EMPLOYMENT AGENCY	34	10235
3	CHECKED WITH: PRIVATE EMPLOYMENT AGENCY	24	9775
4	CHECKED WITH: UNION	11	4194
5	CHECKED WITH: EMPLOYERS DIRECTLY 155050	529	
6	CHECKED WITH: FRIENDS AND RELATIVES	55	21938
7	PLACED OR ANSWERED JOB ADS	29	7772
8	LOOKED AT JOB ADS	48	17960
9	NOT STATED	18	9249

### ххх

vx504 Q145B_90 **1 802 - 802** Q145B_90 METHOD 2 FIND WORK SINCE LAST JOB 1990

## Q145 IN 1990, WHAT DID...DO TO FIND WORK?

XX BLANK	617	15
18021423		
OTHER	0	0
CHECK WITH/REGISTERED AT: C.E.C.	20	4265
CHECKED WITH OTHER PUBLIC EMPLOYMENT AGENCY	25	11660
CHECKED WITH: PRIVATE EMPLOYMENT AGENCY	17	5498
CHECKED WITH: UNION	27	10076
CHECKED WITH: EMPLOYERS DIRECTLY 182591	684	
CHECKED WITH: FRIENDS AND RELATIVES	205	57717
PLACED OR ANSWERED JOB ADS	105	33201
LOOKED AT JOB ADS	200	64467
NOT STATED	18	9249

### ххх

vx505 Q145C_90 **1 803 - 803** Q145C_90 METHOD 3 FIND WORK SINCE LAST JOB 1990

# Q145 IN 1990, WHAT DID...DO TO FIND WORK?

xxx BLANK 18161823	6222	21
O OTHER	0	0
1 CHECK WITH/REGISTERED AT: C.E.C.	1	161
2 CHECKED WITH OTHER PUBLIC EMPLOYMENT AGENCY	1	109
3 CHECKED WITH: PRIVATE EMPLOYMENT AGENCY	1	191
4 CHECKED WITH: UNION	1	519
5 CHECKED WITH: EMPLOYERS DIRECTLY	58	20079
CHECKED WITH: FRIENDS AND RELATIVES	225	60325
PLACED OR ANSWERED JOB ADS	161	44156
3 LOOKED AT JOB ADS 103537	329	
9 NOT STATED	18	9249

vvv
~~~

1		
Q145 IN 1990, WHAT DIDDO TO FIND WORK?		
xxx BLANK 18283837	626	27
0 OTHER	0	0
1 CHECK WITH/REGISTERED AT: C.E.C.	1	161
2 CHECKED WITH OTHER PUBLIC EMPLOYMENT AGENCY	0	0
3 CHECKED WITH: PRIVATE EMPLOYMENT AGENCY	0	0
4 CHECKED WITH: UNION	0	0
5 CHECKED WITH: EMPLOYERS DIRECTLY	4	1321
6 CHECKED WITH: FRIENDS AND RELATIVES	8	2696
7 PLACED OR ANSWERED JOB ADS	58	12954
8 LOOKED AT JOB ADS	300	89930
9 NOT STATED	18	9249

ххх

vx507 Q146_90 **1** 805 - 805

Q146_90 REASON NOT TAKE JOB 1990

Q146 WAS THERE ANY REASONCOULD NOT TAKE A	JOB DURING 199	90?
XXX BLANK NOT LOOKING OR NOT WANTING WORK 17904210	6129)2
0 OTHER	96	34230
1 OWN ILLNESS OR DISABILITY	85	24128
2 PERSONAL OR FAMILY RESPONSIBILITIES	61	19645
3 GOING TO SCHOOL	115	27314
4 ALREADY HAD A JOB	0	0
5 NO REASON 390622	1367	

ххх

vx508 Q147A_90 **1 806 - 806** Q147A_90 DIFFICULTY LOOK NO INFORMATION 1990

Q147A DID ANY OF THE FOLLOWING CAUSE... DIFFICULTY WHEN LOOKING FOR WORK?

361
1363

vx509 Q147B_90 **1 807 - 807**

Q147B_90 DIFFICULTY LOOK NOT RIGHT SKILL 1990

Q147B_90 DIFFICULTY LOOK NOT RIGHT SKILL 1990	
Q147B DID ANY OF THE FOLLOWING CAUSE DIFFICULT WORK?	TY WHEN LOOKING FOR
xxx BLANK NOT APPLICABLE 17904210	61292
1 YES - NO SKILLS OR EXPERIENCE FOR AVAILABLE JOBS 243748	848
2 NO - NO SKILLS OR EXPERIENCE FOR AVAILABLE JOBS 252191	876
XXX	
vx510 Q147C_90 1 808 - 808 Q147C_90 DIFFICULTY LOOK LOW EDUCATION 1990	
Q147C DID ANY OF THE FOLLOWING CAUSE DIFFICULT WORK?	TY WHEN LOOKING FOR
xxx BLANK NOT APPLICABLE 17904210	61292
1 YES - NOT ENOUGH EDUCATION FOR AVAILABLE JOBS 161859	603
2 NO - NOT ENOUGH EDUCATION FOR AVAILABLE JOBS 334079	1121
XXX	
vx511 Q147D_90 1 809 - 809 Q147D_90 DIFFICULTY LOOK HEALTH REASONS 1990	
Q147D DID ANY OF THE FOLLOWING CAUSE DIFFICULT WORK?	TY WHEN LOOKING FOR
xxx BLANK NOT APPLICABLE 17904210	61292
 YES - HAVING A LONG-TERM PHYSICAL\MENTAL PROBLEM NO - HAVING A LONG-TERM PHYSICAL\MENTAL PROBLEM 445615 	173 50323 1551
XXX	
vx512 Q147E_90 1 810 - 810 Q147E_90 DIFFICULTY LOOK JOB SHORTAGE 1990	
Q147E DID ANY OF THE FOLLOWING CAUSE DIFFICULT WORK?	TY WHEN LOOKING FOR
xxx BLANK NOT APPLICABLE 17904210	61292
1 YES - A SHORTAGE OF JOBS IN THE AREA 378456	1423
2 NO - A SHORTAGE OF JOBS IN THE AREA 117482	301

RESPONSE TO THIS QUESTION MAY BE QUITE SUBJECTIVE

Q147F DID ANY OF THE FOLLOWING CAUSE DIFFICULT	Y WHEN LOOKING FOR
WORK?	
xxx BLANK NOT APPLICABLE 17904210	61292
1 YES - ANYTHING ELSE 89945	213
2 NO - ANYTHING ELSE 405994	1511
xxx	
vx514 Q148A_90 1 812 - 812 Q148A_90 JOB INFORMATION PREVENT WORK 1990	
Q148 IN 1990 DID ANY OF THE FOLLOWING PREVENT F WORK?	Rom Looking For
xxx BLANK NOT APPLICABLE 18286807	62550
1 YES - NOT ENOUGH INFORMATION ABOUT AVAILABLE JOB 14049	70
2 NO - NOT ENOUGH INFORMATION ABOUT AVAILABLE JOB 99292	396
xxx	
vx515 Q148B_90 1 813 - 813 Q148B_90 NOT RIGHT SKILLS PREVENTED WORK 1990	
Q148 IN 1990 DID ANY OF THE FOLLOWING PREVENT F WORK?	ROM LOOKING FOR
xxx BLANK NOT APPLICABLE 18286807	62550
1 YES - NO SKILLS OR EXPERIENCE FOR AVAILABLE JOBS 29312	149
2 NO - NO SKILLS OR EXPERIENCE FOR AVAILABLE JOBS 84030	317
XXX	
vx516 Q148C_90 1 814 - 814 Q148C_90 LOW EDUCATION PREVENTED WORK 1990	
Q148 IN 1990 DID ANY OF THE FOLLOWING PREVENT F WORK?	ROM LOOKING FOR
	62550
xxx BLANK NOT APPLICABLE 18286807	
	118

x517 Q148D_90 <i>1</i> 815 - 815 Q148D_90 HEALTH PROBLEMS PREVENTED WORK 1990	
Q148 IN 1990 DID ANY OF THE FOLLOWING PREVENT F WORK?	
xxx BLANK NOT APPLICABLE 18286807	62550
 YES - HAVING A LONG-TERM PHYSICAL\MENTAL PROBLEM NO - HAVING A LONG-TERM PHYSICAL\MENTAL PROBLEM 	165 43705 301 69637
<xx< td=""><td></td></xx<>	
<mark>x518</mark> Q148E_90 1 816 - 816 Q148E_90 JOB SHORTAGE PREVENTED WORK 1990	
Q148 IN 1990 DID ANY OF THE FOLLOWING PREVENT F WORK?	FROM LOOKING FOR
xxx BLANK NOT APPLICABLE 18286807	62550
 YES - A SHORTAGE OF JOBS IN THE AREA NO - A SHORTAGE OF JOBS IN THE AREA 	218 36161 248 77180
RESPONSE TO THIS QUESTION MAY BE QUITE SUBJECTIVE	
x <mark>519</mark> Q148F_90 <i>1</i> 817 - 817 Q <i>148F_90 CAREER OPTIONS PREVENTED WORK 1990</i>	
Q148 IN 1990 DID ANY OF THE FOLLOWING PREVENT F WORK?	FROM LOOKING FOR
xxx BLANK NOT APPLICABLE 18286807	62550
1 YES - TYPE OF WORK OR OCCUPATION TO CHOOSE	94 22067
2 NO - TYPE OF WORK OR OCCUPATION TO CHOOSE	372 91275
xxx	
<mark>x520</mark> Q148G_90 1 818 - 818 Q148G_90 ANYTHING ELSE PREVENTED WORK 1990	
Q148 IN 1990 DID ANY OF THE FOLLOWING PREVENT F WORK?	ROM LOOKING FOF
xxx BLANK NOT APPLICABLE 18286807	62550
1 YES - ANYTHING ELSE	82 20493
2 NO - ANYTHING ELSE	38 4 92848
XX	

THIS IS A LEADING 0 IN THE WEIGHT FIELD

ххх

vx522 WEIGHT 9 820 - 828

WEIGHT WEIGHT VARIABLE

WEIGHT FROM 1990 RECORD

4 DECIMAL PLACES SINCE THE 1990 LMAS USED A SUB SAMPLE OF THE LFS SAMPLE, THE DERIVATION OF WEIGHTS FOR THE SURVEY RECORDS FOR THE YEAR CLEARLY TIED TO THE WEIGHTING PROCEDURE USED FOR THE LFS. THE LFS AND LMAS WEIGHTING PROCEDURE ARE BRIEFLY EXPLAINED IN THE APPENDIX OF THE LMAS USED GUIDE DOCUMENTATION.

vx523 FAMMEM **1** 829 - 829

FAMMEM NUMBER OF FAMILY MEMBERS IN-SCOPE 1990

NUMBER OF FAMILY MEMBERS IN-SCOPE (16-69 AND CIVILIAN)

yyy 1:6 18400148 63016

FAMILY SIZE IN-SCOPE REFERS TO THE NUMBER OF FAMILY MEMBER BETWEEN THE AGES OF 16 AND 69 INCLUSIVE. THIS VARIABLE RELATES TO THE FAMILY

vx524 FAMOUTS 1 830 - 830

FAMOUTS HEAD SPOUSE OF FAMILY OUT OF SCOPE 1990

 WHETHER HEAD/SPOUSE ARE OUT OF SCOPE

 xxx
 BLANK
 60840

 17182875
 1

 1
 HEAD IS OUT OF SCOPE
 1305

 761564
 2
 SPOUSE IS OUT OF SCOPE
 725

 311573
 3
 BOTH HEAD AND SPOUSE ARE OUT OF SCOPE
 146

144137

THIS VARIABLE RELATES TO WHETHER FAMILY HEAD OR SPOUSE IS OUT OF SCOPE (NOT AGE 16 TO 69). THIS VARIABLE RELATES TO THE FAMILY

vx525 FAMLF 1 831 - 831

FAMLF FAMILY MEMBERS IN LF AGE, NOT STUDENT 1990

NUMBER OF FAMILY MEMBERS IN LABOUR FORCE AGE AND NOT FULL-YEAR STUDENTS

yyy 0:6 18400148 63016

THIS ITEM EXCLUDES FULL-YEAR STUDENTS.

vx526 FAMWRKD 1 832 - 832

FAMWRKD FAMILY MEMBERS WORKER IN 1990

NUMBER OF FAMILY MEMBERS WHO EVER WORKED IN 1990

yyy <mark>0:6</mark> 18400148	63016
THIS ITEM EXCLUDES FULL-YEAR STUDENTS. THIS VARIABLE RELATES TO THE FAMILY	,
vx527 FAMPWJ 1 833 - 833 FAMPWJ PAID WORKER FAMILY MEMBERS 1990	
NUMBER OF FAMILY MEMBERS WITH PAID WORKER JOBS	
yyy 0:6 18400148	63016
THIS ITEM EXCLUDES FULL-YEAR STUDENTS. THIS VARIABLE RELATES TO THE FAMILY	,
vx528 FAMSE 1 834 - 834 FAMSE SELF EMPLOYED FAMILY MEMBERS 1990	
NUMBER OF FAMILY MEMBERS WITH SELF-EMPLOYMENT	
yyy 0:6 18400148	63016
THIS ITEM EXCLUDES FULL-YEAR STUDENTS. THIS VARIABLE RELATES TO THE FAMILY	,
vx529 FAMFYFT 1 835 - 835 FAMFYFT FULL-TIME FAMILY MEMBERS 1990	
NUMBER OF FAMILY MEMBERS WITH FULL-YEAR FULL-TIME JOBS	6
yyy 0:6 18400148	63016
THIS ITEM EXCLUDES FULL-YEAR STUDENTS. THIS VARIABLE RELATES TO THE FAMILY	,
vx530 FAMLW 1 836 - 836 FAMLW LOW WAGE FAMILY MEMBERS INCOME 1990	
NUMBER OF FAMILY MEMBERS WORKING IN LOW WAGE JOBS (LE EQUAL TO \$5.50).	ESS THAN OR
yyy 0:6 18400148	63016
THIS ITEM EXCLUDES FULL-YEAR STUDENTS. THIS VARIABLE RELATES TO THE FAMILY	,
vx531 FEARN 2 837 - 838 FEARN TOTAL FAMILY EARNINGS INCOME 1990	
TOTAL FAMILY EARNINGS	
00 NO EARNINGS 3456359	11454
yyy 01:65 14943789	51562
01 REPRESENTS \$1 - \$1,999; 02 REPRESENTS \$2,000 - \$2,999; ETC THIS VARIABLE REI FAMILY	ATES TO THE

TYPE OF MULTIPLE-JOB FAMILY (INCLUDING FULL-YEA	R STUDENTS)
0 NEITHER HEAD NOR SPOUSE HAD JOBS 2392797	8479
1 NEITHER HEAD NOR SPOUSE HAS FULL-YEAR FULL-TIME 4561276	15805
2 ONE OF HEAD OR SPOUSE HAD A FULL-YEAR FULL-TIME 8089993	27658
3 BOTH HEAD AND SPOUSE HAD FULL-YEAR FULL-TIME JOB 3356083	11074
HIS VARIABLE RELATES TO THE FAMILY	
x533 FAMUE <mark>1 840 - 840</mark> FAMUE UNEMPLOYED FAMILY MEMBER 1990	
VHETHER ANY MEMBERS OF FAMILY EXPERIENCED UI	NEMPLOYMENT
xxx BLANK 13990036	46319
1 YES 4410112	16697
HIS VARIABLE RELATES TO THE FAMILY	
x534 FAMUIR 1 841 - 841 FAMUIR UNEMPLOYMENT INSURANCE INCOME FAMILY MEMBER 1990	
WHETHER ANY MEMBERS OF FAMILY RECEIVED UNEM BENEFITS	PLOYMENT INSURANCE
XXX BLANK	44204
13788328 1 YES 4611820	18812
HIS VARIABLE RELATES TO THE FAMILY	
x <mark>535 FAMSAR 1 842 - 842 FAMSAR SOCIAL ASSISTANCE INCOME FAMILY MEMBER 1990</mark>	
VHETHER ANY MEMBERS OF FAMILY RECEIVED SOCIA	L ASSISTANCE
xxx BLANK 16967007	58103
1 YES 1433142	4913
HIS VARIABLE RELATES TO THE FAMILY	

xxx BLANK 17335304	59393
1 JANUARY 1064844	3623
THIS VARIABLE RELATES TO THE FAMILY.	
vx537 FSARMFE 1 844 - 844	
FSARMFE SOCIAL ASSISTANCE INCOME FAMILY FEBRUARY 1990 MONTH IN WHICH SOCIAL ASSISTANCE WAS RECEIVED	
xxx BLANK	59355
17326349 1 FEBRUARY	3661
1073799	
THIS VARIABLE RELATES TO THE FAMILY.	
vx538 FSARMMR <mark>1 845 - 845</mark> FSARMMR SOCIAL ASSISTANCE INCOME FAMILY MARCH 1990	
MONTH IN WHICH SOCIAL ASSISTANCE WAS RECEIVED	
xxx BLANK	59342
17323334 1 MARCH	3674
1076814	
xxx xx539 FSARMAP 1 846 - 846	
FSARMAP SOCIAL ASSISTANCE INCOME FAMILY APRIL 1990	
MONTH IN WHICH SOCIAL ASSISTANCE WAS RECEIVED	
xxx BLANK 17321794	59344
1 APRIL 1078354	3672
THIS VARIABLE RELATES TO THE FAMILY.	
vx540 FSARMMY 1 847 - 847	
FSARMMY SOCIAL ASSISTANCE INCOME FAMILY MAY 1990	
MONTH IN WHICH SOCIAL ASSISTANCE WAS RECEIVED	
xxx BLANK 17318350	59349
1 MAY 1081798	3667
THIS VARIABLE RELATES TO THE FAMILY.	

xxx BLANK 17309309	59350
1 JUNE 1090839	3666
THIS VARIABLE RELATES TO THE FAMILY.	
vx542 FSARMJL <mark>1 849 - 849</mark> FSARMJL SOCIAL ASSISTANCE INCOME FAMILY JULY 1990	
MONTH IN WHICH SOCIAL ASSISTANCE WAS RECEIVED	
XXX BLANK	59351
17316443 1 JULY 1083705	3665
THIS VARIABLE RELATES TO THE FAMILY.	
vx543 FSARMAU 1 850 - 850 FSARMAU SOCIAL ASSISTANCE INCOME FAMILY AUGUST 1990	
MONTH IN WHICH SOCIAL ASSISTANCE WAS RECEIVED	
XXX BLANK	59283
17295946 1 AUGUST 1104202	3733
THIS VARIABLE RELATES TO THE FAMILY.	
vx544 FSARMSE 1 851 - 851 FSARMSE SOCIAL ASSISTANCE INCOME FAMILY SEPTEMBER 1990	
MONTH IN WHICH SOCIAL ASSISTANCE WAS RECEIVED	
XXX BLANK	59289
17300042 1 SEPTEMBER 1100107	3727
THIS VARIABLE RELATES TO THE FAMILY.	
vx545 FSARMOC 1 852 - 852 FSARMOC SOCIAL ASSISTANCE INCOME FAMILY OCTOBER 1990	
MONTH IN WHICH SOCIAL ASSISTANCE WAS RECEIVED	
XXX BLANK	59209
17276671 1 OCTOBER 1123477	3807

FSARMNO SOCIAL ASSISTANCE INCOME FAMILY NOVEMBER 1990 MONTH IN WHICH SOCIAL ASSISTANCE WAS RECEIVED XXX BLANK 59183 17267622 **1** NOVEMBER 3833 1132526 THIS VARIABLE RELATES TO THE FAMILY. FSARMDE 854 - 854 vx547 1 FSARMDE SOCIAL ASSISTANCE INCOME FAMILY DECEMBER 1990 MONTH IN WHICH SOCIAL ASSISTANCE WAS RECEIVED **XXX** BLANK 59133 17244461 3883 1 DECEMBER 1155687 THIS VARIABLE RELATES TO THE FAMILY. **FDISAB** vx548 1 855 - 855 FDISAB DISABILITY PREVENTS WORKING FAMILY 1990 WHETHER ANY MEMBER OF FAMILY WAS DISABLED OR UNABLE TO WORK **XXX** BLANK 48134 14278250 1 DISABLED LIMITS WORK 9914 2702286 2 DISABLED MAY WORK 4968 1419613 THIS VARIABLE RELATES TO THE FAMILY. vx549 SIC3J1 3 856 - 858 SIC3J1 CATEGORY AT 3 DIGIT LEVEL FOR JOB 1 Q13J1 DETAILED STANDARD INDUSTRIAL CLASSIFICATION THIS IS SIMULATED DATA ONLY. IT HAS BEEN PROVIDED FOR CUSTOMERS WHO WISH TO ORDER CUSTOM TABULATIONS FROM SPECIAL SURVEYS GROUP. THIS CODE IS BASED ON THE TYPE OF ACTIVITY OF THE EMPLOYER OF THE RESPONDENT IN THIS JOB. BASED ON TEXTUAL INFORMATION. AN SIC CODE WAS ASSIGNED TO EACH JOB. THE CODES RANGE FROM 011 TO 999. A DESCRIPTION OF THE CODE AND THE CONCEPTS BEHIND THE SIC CAN BE FOUND IN - STANDARD INDUSTRIAL CLASSIFICATION, 1980 - STATISTICS CANADA 12-501E DETAILED SIC AND SOC CODES HAVE BEEN PROVIDED IN THE USER"S GUIDE APPENDIX. BECAUSE THERE ARE ABOUT 500 CODES, IT SHOULD BE NOTED THAT THERE WILL BE VERY FEW OBSERVATIONS FOR SOME INDUSTRIAL CATEGORIES AT THIS DISAGGREGATED LEVEL. vx550 SIC3J2 3 859 - 861 SIC3J2 CATEGORY AT 3 DIGIT LEVEL FOR JOB 2 Q13J2 DETAILED STANDARD INDUSTRIAL CLASSIFICATION THIS IS SIMULATED DATA ONLY. IT HAS BEEN PROVIDED FOR CUSTOMERS WHO WISH TO ORDER.

CUSTOM TABULATIONS FROM SPECIAL SURVEYS GROUP. THIS CODE IS BASED ON THE TYPE OF ACTIVITY OF THE EMPLOYER OF THE RESPONDENT IN THIS JOB. BASED ON TEXTUAL INFORMATION, AN SIC CODE WAS ASSIGNED TO EACH JOB. THE CODES RANGE FROM 011 TO 999. A DESCRIPTION OF THE CODE AND THE CONCEPTS BEHIND THE SIC CAN BE FOUND IN - STANDARD INDUSTRIAL CLASSIFICATION, 1980 - STATISTICS CANADA 12-501E DETAILED SIC AND SOC CODE HAVE BEEN PROVIDED IN THE USER'S GUIDE APPENDIX. BECAUSE THERE ARE ABOUT 500 CODES, IT SHOULD BE NOTED THAT THERE WILL BE VERY FEW OBSERVATIONS FOR SOME INDUSTRIAL CATEGORIES AT THIS DISAGGREGATED LEVEL.

vx551 SIC3J3 **3** 862 - 864

SIC3J3 CATEGORY AT 3 DIGIT LEVEL FOR JOB 3

Q13J3 DETAILED STANDARD INDUSTRIAL CLASSIFICATION

THIS IS SIMULATED DATA ONLY. IT HAS BEEN PROVIDED FOR CUSTOMERS WHO WISH TO ORDER CUSTOM TABULATIONS FROM SPECIAL SURVEYS GROUP. THIS CODE IS BASED ON THE TYPE OF ACTIVITY OF THE EMPLOYER OF THE RESPONDENT IN THIS JOB. BASED ON TEXTUAL INFORMATION, AN SIC CODE WAS ASSIGNED TO EACH JOB. THE CODES RANGE FROM 011 TO 999. A DESCRIPTION OF THE CODE AND THE CONCEPTS BEHIND THE SIC CAN BE FOUND IN - STANDARD INDUSTRIAL CLASSIFICATION, 1980 - STATISTICS CANADA 12-501E DETAILED SIC AND SOC CODES HAVE BEEN PROVIDED IN THE USER''S GUIDE APPENDIX. BECAUSE THERE ARE ABOUT 500 CODES, IT SHOULD BE NOTED THAT THERE WILL BE VERY FEW OBSERVATIONS FOR SOME INDUSTRIAL CATEGORIES AT THIS DISAGGREGATED LEVEL.

vx552 SIC3J4 3 865 - 867 SIC3J4 CATEGORY AT 3 DIGIT LEVEL FOR JOB 4

Q13J4 DETAILED STANDARD INDUSTRIAL CLASSIFICATION

THIS IS SIMULATED DATA ONLY. IT HAS BEEN PROVIDED FOR CUSTOMERS WHO WISH TO ORDER CUSTOM TABULATIONS FROM SPECIAL SURVEYS GROUP. THIS CODE IS BASED ON THE TYPE OF ACTIVITY OF THE EMPLOYER OF THE RESPONDENT IN THIS JOB. BASED ON TEXTUAL INFORMATION, AN SIC CODE WAS ASSIGNED TO EACH JOB. THE CODES RANGE FROM 011 TO 999. A DESCRIPTION OF THE CODE AND THE CONCEPTS BEHIND THE SIC CAN BE FOUND IN - STANDARD INDUSTRIAL CLASSIFICATION, 1980 - STATISTICS CANADA 12-501E DETAILED SIC AND SOC CODES HAVE BEEN PROVIDED IN THE USER''S GUIDE APPENDIX. BECAUSE THERE ARE ABOUT 500 CODES, IT SHOULD BE NOTED THAT THERE WILL BE VERY FEW OBSERVATIONS FOR SOME INDUSTRIAL CATEGORIES AT THIS DISAGGREGATED LEVEL.

vx553 SIC3J5 **3** 868 - 870

SIC3J5 CATEGORY AT 3 DIGIT LEVEL FOR JOB 5

Q13J5 DETAILED STANDARD INDUSTRIAL CLASSIFICATION

THIS IS SIMULATED DATA ONLY. IT HAS BEEN PROVIDED FOR CUSTOMERS WHO WISH TO ORDER CUSTOM TABULATIONS FROM SPECIAL SURVEYS GROUP. THIS CODE IS BASED ON THE TYPE OF ACTIVITY OF THE EMPLOYER OF THE RESPONDENT IN THIS JOB. BASED ON TEXTUAL INFORMATION, AN SIC CODE WAS ASSIGNED TO EACH JOB. THE CODES RANGE FROM 011 TO 999. A DESCRIPTION OF THE CODE AND THE CONCEPTS BEHIND THE SIC CAN BE FOUND IN - STANDARD INDUSTRIAL CLASSIFICATION, 1980 - STATISTICS CANADA 12-501E DETAILED SIC AND SOC CODES HAVE BEEN PROVIDED IN THE USER''S GUIDE APPENDIX. BECAUSE THERE ARE ABOUT 500 CODES, IT SHOULD BE NOTED THAT THERE WILL BE VERY FEW OBSERVATIONS FOR SOME INDUSTRIAL CATEGORIES AT THIS DISAGGREGATED LEVEL.

vx554 OCC3J1 **4** 871 - 874

OCC3J1 CATEGORY AT 4 DIGIT LEVEL FOR JOB 1

Q14J1 DETAIL STANDARD OCCUPATIONAL CLASSIFICATION

THIS IS SIMULATED DATA ONLY. IT HAS BEEN PROVIDED FOR CUSTOMER WHO WISH TO ORDER CUSTOM TABULATIONS FROM SPECIAL SURVEYS GROUP. THIS CODE IS BASED ON THE TYPE OF

WORK AND TASKS AND DUTIES OF THE RESPONDENT IN THIS JOB. BASED ON TEXTUAL INFORMATION, AN SOC CODE WAS ASSIGNED TO EACH JOB. THE CODES RANGE FROM 1111 TO 9919. DESCRIPTION OF THE CODE AND THE CONCEPTS BEHIND THE SOC CAN BE FOUND IN - STANDARD OCCUPATIONAL CLASSIFICATION, 1980 - STATISTICS CANADA 12-565E DETAILED SIC AND SOC CODES HAVE BEEN PROVIDED IN THE USER''S GUIDE APPENDIX. BECAUSE THERE ARE ABOUT 500 CODES, IT SHOULD BE NOTED THAT THERE WILL BE VERY FEW OBSERVATIONS FOR SOME OCCUPATIONAL CATEGORIES AT THIS DISAGGREGATED LEVEL.

vx555 OCC3J2 **4** 875 - 878 OCC3J2 CATEGORY AT 4 DIGIT LEVEL FOR JOB 2

Q14J2 DETAIL STANDARD OCCUPATIONAL CLASSIFICATION

THIS IS SIMULATED DATA ONLY. IT HAS BEEN PROVIDED FOR CUSTOMERS WHO WISH TO ORDER CUSTOM TABULATIONS FROM SPECIAL SURVEYS GROUP. THIS CODE IS BASED ON THE TYPE OF WORK AND TASKS AND DUTIES OF THE RESPONDENT IN THIS JOB. BASED ON TEXTUAL INFORMATION, AN SOC CODE WAS ASSIGNED TO EACH JOB. THE CODES RANGE FROM 1111 TO 9919. DESCRIPTION OF THE CODE AND THE CONCEPTS BEHIND THE SOC CAN BE FOUND IN - STANDARD OCCUPATIONAL CLASSIFICATION, 1980 - STATISTICS CANADA 12-565E DETAILED SIC AND SOC CODES HAVE BEEN PROVIDED IN THE USER''S GUIDE APPENDIX. BECAUSE THERE ARE ABOUT 500 CODES, IT SHOULD BE NOTED THAT THERE WILL BE VERY FEW OBSERVATIONS FOR SOME OCCUPATIONAL CATEGORIES AT THIS DISAGGREGATED LEVEL.

vx556 OCC3J3 **4** 879 - 882 OCC3J3 CATEGORY AT 4 DIGIT LEVEL FOR JOB 3

Q14J3 DETAIL STANDARD OCCUPATIONAL CLASSIFICATION

THIS IS SIMULATED DATA ONLY. IT HAS BEEN PROVIDED FOR CUSTOMERS WHO WISH TO ORDER CUSTOM TABULATIONS FROM SPECIAL SURVEYS GROUP. THIS CODE IS BASED ON THE TYPE OF WORK AND TASKS AND DUTIES OF THE RESPONDENT IN THIS JOB. BASED ON TEXTUAL INFORMATION, AN SOC CODE WAS ASSIGNED TO EACH JOB. THE CODES RANGE FROM 1111 TO 9919. DESCRIPTION OF THE CODE AND THE CONCEPTS BEHIND THE SOC CAN BE FOUND IN - STANDARD OCCUPATIONAL CLASSIFICATION, 1980 - STATISTICS CANADA 12-565E DETAILED SIC AND SOC CODES HAVE BEEN PROVIDED IN THE USER''S GUIDE APPENDIX. BECAUSE THERE ARE ABOUT 500 CODES, IT SHOULD BE NOTED THAT THERE WILL BE VERY FEW OBSERVATIONS FOR SOME OCCUPATIONAL CATEGORIES AT THIS DISAGGREGATED LEVEL.

vx557 OCC3J4 **4 883 - 886** OCC3J4 CATEGORY AT 4 DIGIT LEVEL FOR JOB 4

Q14J4 DETAIL STANDARD OCCUPATIONAL CLASSIFICATION

THIS IS SIMULATED DATA ONLY. IT HAS BEEN PROVIDED FOR CUSTOMERS WHO WISH TO ORDER CUSTOM TABULATIONS FROM SPECIAL SURVEYS GROUP. THIS CODE IS BASED ON THE TYPE OF WORK AND TASKS AND DUTIES OF THE RESPONDENT IN THIS JOB. BASED ON TEXTUAL INFORMATION, AN SOC CODE WAS ASSIGNED TO EACH JOB. THE CODES RANGE FROM 1111 TO 9919. DESCRIPTION OF THE CODE AND THE CONCEPTS BEHIND THE SOC CAN BE FOUND IN - STANDARD OCCUPATIONAL CLASSIFICATION, 1980 - STATISTICS CANADA 12-565E DETAILED SIC AND SOC CODES HAVE BEEN PROVIDED IN THE USER''S GUIDE APPENDIX. BECAUSE THERE ARE ABOUT 500 CODES, IT SHOULD BE NOTED THAT THERE WILL BE VERY FEW OBSERVATIONS FOR SOME OCCUPATIONAL CATEGORIES AT THIS DISAGGREGATED LEVEL.

vx558 OCC3J5 **4** 887 - 890

OCC3J5 CATEGORY AT 4 DIGIT LEVEL FOR JOB 5

Q14J5 DETAIL STANDARD OCCUPATIONAL CLASSIFICATION

THIS IS SIMULATED DATA ONLY. IT HAS BEEN PROVIDED FOR CUSTOMERS WHO WISH TO ORDER CUSTOM TABULATIONS FROM SPECIAL SURVEYS GROUP. THIS CODE IS BASED ON THE TYPE OF WORK AND TASKS AND DUTIES OF THE RESPONDENT IN THIS JOB. BASED ON TEXTUAL INFORMATION,

AN SOC CODE WAS ASSIGNED TO EACH JOB. THE CODES RANGE FROM 1111 TO OF THE CODE AND THE CONCEPTS BEHIND THE SOC CAN BE FOUND IN - STAND CLASSIFICATION, 1980 - STATISTICS CANADA 12-565E DETAILED SIC AND SOC CO PROVIDED IN THE USER''S GUIDE APPENDIX. BECAUSE THERE ARE ABOUT 500 C NOTED THAT THERE WILL BE VERY FEW OBSERVATIONS FOR SOME OCCUPATIO THIS DISAGGREGATED LEVEL.	ARD OCCUP DDES HAVE I ODES, IT SH	ATIONAL BEEN IOULD BE
VX559 EOBLACK 1 891 - 891		
EOBLACK ETHNIC ORIGIN: WHETHER ANY DESCENDENTS WERE BLACK		
ETHNIC ORIGIN: ITEM F		
xxx NOT AVAILABLE 18380066	628 ⁻	16
1 YES	60	6232
2 NO	140	13850
THIS IS SIMULATED DATA ONLY. IT HAS BEEN PROVIDED FOR CUSTOMERS WHO CUSTOM TABULATIONS FROM SPECIAL SURVEYS GROUP. THIS ITEM NOT AVAIL/ RESPONDENTS WERE ASKED ABOUT THE GROUPS FROM WHICH THE PARENTS OF THE PERSON DESCENDED. THE ITEMS WERE SELECTED WITH THE OBJECTIV VISIBLE MINORITY GROUPS IN THE EMPLOYMENT EQUITY FIELD.	ABLE UNTIL AND GRAND	1987. PARENTS
VX560 EONAI 1 892 - 892 EONAI ETHNIC ORIGIN: WHETHER ANY DESCENDENTS WERE N.A.INDIAN		
ETHNIC ORIGIN: ITEM G		
xxx NOT AVAILABLE 18380066	628 ⁻	16
1 YES	80	7559
2 NO	120	12523
THIS IS SIMULATED DATA ONLY. IT HAS BEEN PROVIDED FOR CUTOMERS WHO V CUSTOM TABULATIONS FROM SPECIAL SURVEYS GROUP. THIS ITEM NOT AVAILA RESPONDENTS WERE ASKED ABOUT THE GROUPS FROM WHICH THE PARENTS OF THE PERSON DESCENDED. THE ITEMS WERE SELECTED WITH THE OBJECTIV VISIBLE MINORITY GROUPS IN THE EMPLOYMENT EQUITY FIELD. BECAUSE INDIA EXCLUDED FROM THE SURVEY AND THE SURVEY EXCLUDED YUKON AND NORT THE NUMBER OF OBSERVATIONS IS VERY LIMITED.	ABLE UNTIL AND GRAND (E OF IDENT AN RESERVE	1987. PARENTS I- FYING S WERE
vx561 EOMET 1 893 - 893 EOMET ETHNIC ORIGIN: WHETHER ANY DESCENDENTS WERE METIS		
ETHNIC ORIGIN: ITEM H		
xxx NOT AVAILABLE 18380066	628	16
1 YES	80	7559
2 NO	120	12523
THIS IS SIMULATED DATA ONLY. IT HAS BEEN PROVIDED FOR CUSTOMERS WHO CUSTOM TABULATIONS FROM SPECIAL SURVEYS GROUP. THIS ITEM NOT AVAILA RESPONDENTS WERE ASKED ABOUT THE GROUPS FROM WHICH THE PARENTS OF THE PERSON DESCENDED. THE ITEMS WERE SELECTED WITH THE OBJECTIV VISIBLE MINORITY GROUPS IN THE EMPLOYMENT EQUITY FIELD. NOTE THAT THE YUKON AND NORTH-WEST TERRITORIES. THE NUMBER OF OBSERVATIONS IS SM	ABLE UNTIL AND GRAND (E OF IDENT E SURVEY E	1987. PARENTS I- FYING
vx562 EOINU 1 894 - 894 EOINU ETHNIC ORIGIN: WHETHER ANY DESCENDENTS WERE INUIT		

628 80 120 WHO WISH TO OF VAILABLE UNTIL ENTS AND GRANE	
120 WHO WISH TO OF VAILABLE UNTIL	
WHO WISH TO OF VAILABLE UNTIL	7559
VAILABLE UNTIL	12523
	1987. PARENTS I- FYING
628	16
0	0
200	20082
	16
628	
628 80	7559
	-
80	7559
80 60	7559 6291
80 60 0	7559 6291 0
80 60 0 0	7559 6291 0 0
80 60 0 0 60	7559 6291 0 0 6232 0 RDER 1987.
80 60 0 60 0 WHO WISH TO OF VAILABLE UNTIL	7559 6291 0 0 6232 0 RDER 1987.
80 60 0 60 0 WHO WISH TO OF VAILABLE UNTIL	7559 6291 0 0 6232 0 RDER 1987.
	-

20	000
- 20	

THIS IS SIMULATED DATA ONLY. IT HAS BEEN PROVIDED FOR CUSTOMERS WHO WISH TO ORDER CUSTOM TABULATIONS FROM SPECIAL SURVEYS GROUP. LMA LABOUR MARKET INFORMATION WAS ONLY COLLECTED FROM PERSONS AGED 16-69 TO REDUCE RESPONSE BURDEN.

vx566 EDUC190 1 899 - 899 EDUC190 COMPLETED YEARS OF PRIMARY/SECONDARY SCHOOL

F03 Q38 EDUCATION 1

xxx NOT AVAILABLE 18380066	62816
0 GRADE 8 OR LOWER (QUE:SEC 2 OR LOWER)	25 2670
1 GRADE 9 - 10 (QUE:SEC 3 OR 4, NFLD:SEC 1)	67 5077
2 GRADE 11 - 13 (QUE:SEC 5, NFLD:SEC 2 TO 4)	0 0
3 GRADE 11 - 13 AND GRADUATION FROM HIGH SCHOOL	108 12336

THIS IS SIMULATED DATA ONLY. IT HAS BEEN PROVIDED FOR CUSTOMERS WHO WISH TO ORDER CUSTOM TABULATIONS FROM SPECIAL SURVEYS GROUP. THE CATEGORIES CHANGED STARTING WITH THE 1989 SURVEY.

vx567 EDUC290 1 900 - 900 EDUC290 LEVEL OF POST-SECONDARY EDUCATION ATTAINED

F03 Q38 EDUCATION 2

xxx NOT AVAILABLE 18380066	6281	16
0 NO POST-SECONDARY EDUCATION	129	11138
1 NO DEGREE,CERT. OR DIPLOMA	22	3057
2 TRADES CERTIFICATE OR DIPLOMA	28	3516
3 NON-UNIVERSITY CERTIFICATE OR DIPLOMA	7	1056
4 UNIVERSITY CERTIFICATE BELOW BACHELOR'S	0	0
5 BACHELOR'S DEGREE	14	1315
6 UNIVERSITY DEGREE OR CERT. ABOVE BACHELOR'S	0	0

THIS IS SIMULTED DATA ONLY. IT HAS BEEN PROVIDED FOR CUSTOMERS WHO WISH TO ORDER CUSTOM TABULATIONS FROM SPECIAL SURVEYS GROUP. THE CATEGORIES CHANGED STARTING WITH THE 1989 SURVEY.

vx568 ECREG 3 901 - 903 ECREG THE LABOUR FORCE ECONOMIC REGION CODE 1981	
SAMPLE FRAME ITEM	
xxx NOT AVAILABLE 18380066	62816
010 AVALON PENINSULA 6232	60
020 FORTUNE BAY 1819	20
030 CORNER BROOK - LABRADOR 6291	60
040 GRAND FALLS - GANDER 5741	60
100 PRINCE EDWARD ISLAND	0 0

210	CAPE BRETON	0	0
220	CUMBERLAND - GUYSBOROUGH	0	0
230	KINGS	0	0
240	YARMOUTH	0	0
250	HALIFAX	0	0
310	RESTIGOUCHE	0	0
320	MONCTON	0	0
330	ST. JOHN	0	0
340	FREDERICTON	0	0
350	MADAWASKA	0	0
400	NORTH QUEBEC	0	0
410	GASPE	0	0
420	SAGUENAY	0	0
430	QUEBEC CITY	0	0
440	MAURICIE	0	0
450	ESTRIE	0	0
461	MONTEREGIE	0	0
462	MONTREAL	0	0
463	LAURENTIDES	0	0
464	LANAUDIERE	0	0
470	OUTAOUAIS	0	0
480	ABITIBI-TEMISCAMING	0	0
490	COTE-NORD	0	0
500	OTTAWA	0	0
510	PEMBROKE - KINGSTON	0	0
520	PETERBOROUGH	0	0
530	TORONTO	0	0
540	KITCHENER	0	0
550	HAMILTON	0	0
560	LONDON	0	0
570	WINDSOR AND SARNIA	0	0
580	BRUCE PENINSULA	0	0
591	SUDBURY - SAULT-STE-MARIE	0	0
	THUNDER BAY	0	0
	SOUTH EASTERN MANITOBA	0	0
	SOUTHERN MANITOBA	0	0
	SOUTH WESTERN MANITOBA	0	0
	PORTAGE LA PRAIRIE	0	0
	DAUPHIN	0	0
	INTERLAKE	0	0
	WINNIPEG	0	0
	NORTHERN MANITOBA	0	0
-	SOUTH EASTERN SASKATCHEWAN	0	0
-	SOUTH WESTERN SASKATCHEWAN	0	0
	WEST CENTRAL SASKATCHEWAN	0	0
-	EAST CENTRAL SASKATCHEWAN	0	0
	NORTH BATTLEFORD - PRINCE ALBERT	0	0
		0	0
810	LETHBRIDGE - MEDICINE HAT	0	0

820	DRUMHELLER	0	0
830	CALGARY	0	0
840	WESTERN ALBERTA	0	0
850	RED DEER	0	0
860	EDMONTON	0	0
870	NORTH WERTERN ALBERTA	0	0
880	NORTH EASTERN ALBERTA	0	0
910	EAST KOOTENAY	0	0
920	WEST KOOTENAY AND SHUSWAP	0	0
930	OKANAGAN	0	0
940	SQUAMISH - KAMLOOPS	0	0
950	VANCOUVER AND FRASER VALLEY	0	0
960	VANCOUVER ISLAND	0	0
970	PRINCE GEORGE - CARIBOO	0	0
980	PEACE RIVER	0	0
990	CENTRAL COAST	0	0
THE 198 INFORM THESE DES- CI CANAD	MINED SO AS TO REPRESENT LABOUR MARKET AREAS WITHIN PROVINCES. THIS 31 VERSION OF THE ECONOMIC REGION. THE CODE WAS DERIVED FROM SAMPL 1ATION ABOUT THE LOCATION OF THE DWELLING. THERE ARE NO OFFI- CIAL TIT AREAS. PROVINCIAL REGIONS OR THE MAIN CITIES IN THE AREAS ARE USED. A RIPTION AND MAP OF THESE AREAS CAN BE FOUND IN "THE LABOUR FORCE", ST A CATALOGUE 71-001. THE 1986 AND 1987 SAMPLES WERE NOT STRATIFIED BY E I. THEREFORE, THE REPRESENTATION OF THESE REGIONS MAY BE VARIABLE.	ING LI LES FO TECHN ATIST	ST OR NICAL ICS
	CMA 2 904 - 905 ENSUS METROPOLITAN AREA OR CENSUS AGGLOMERATION		
SAIVIE			
ххх	NOT AVAILABLE 18380066	62816	6
00	NON-URBAN AREA 13850	140	
01	ST. JOHN'S	60	6232
02	HALIFAX	0	0
03	SAINT JOHN	0	0
04	CHICOUTIMI	0	0
05	QUEBEC	0	0

06 MONTREAL

07 OTTAWA

08 SUDBURY

09 TORONTO

10 HAMILTON

12 LONDON

13 WINDSOR

14 KITCHENER

16 WINNIPEG

17 REGINA

15 THUNDER BAY

11 ST. CATHARINES

18	SASKATOON	0	0
19	CALGARY	0	0
20	EDMONTON	0	0
21	VANCOUVER	0	0
22	VICTORIA	0	0
23	OSHAWA	0	0
24	HULL	0	0
25	TROIS RIVIERES	0	0
31	CORNERBROOK	0	0
32	CHARLOTTETOWN	0	0
33	SUMMERSIDE	0	0
34	SYDNEY	0	0
35	SYDNEY MINES	0	0
36	NEW GLASGOW	0	0
37	TRURO	0	0
38	BATHURST	0	0
39	CHATHAM/NEWCASTLE	0	0
40	MONCTON	0	0
41	FREDERICTON	0	0
	EDMUNSTON	0	0
	SEPT-ILES	0	0
44	BAIE-COMEAU	0	0
45	GASPE	0	0
46	RIMOUSKI	0	0
	SHERBROOKE	0	0
48	ROUYN-NORANDA/VAL D'OR	0	0
49	CORNWALL	0	0
50	KINGSTON	0	0
51	PETERBOROUGH	0	0
52	GUELPH	0	0
	BRANTFORD	0	0
54	SARNIA	0	0
55		0	0
	NORTH BAY	0	0
-	BRANDON	0	0
	MOOSE JAW	0	0
	PRINCE ALBERT	0	0
	LETHBRIDGE	0	0
-	MEDICINE HAT	0	0
-	RED DEER	0	0
	GRANDE PRAIRIE	0	0
	FORT MCMURRAY	0	0
	KELOWNA	0	0
	KAMLOOPS	0	0
	MATSQUI/MISSION CITY	0	0
	CHILLIWACK	0	0
	NANAIMO	0	0
	PRINCE GEORGE	0	0
71	DAWSON CREEK	0	0

THIS IS SIMULATED DATA ONLY. IT HAS BEEN PROVIDED FOR CUSTOMERS WHO WISH TO ORDER CUSTOM TABULATIONS FROM SPECIAL SURVEYS GROUP. A CMA OR CA IS THE MAIN LABOUR MARKET AREA AROUND AN URBAN CORE. THEY ARE COMPRISED OF ONE OR MORE CENSUS SUBDIVISIONS (CSD) WHICH PROVIDE THE LABOUR FORCE TO THE URBAN CORE OF THE CMA OR CA. THE URBNIZED CORE MUSTHAVE A POPULATION, BASED ON THE PREVIOUS CENSUSOF AT LEAST 100,00 IN THE CASE OF A CMA, OR BETWEEN 10,000 AND 99,999 IN THE CASE OF A CA. ON THE 1986 FILE, ONLY CMA-S 1 TO 30 ARE CODED.

vx570 UIAREA 2 906 - 907

UIAREA UI AREA CODE OF LOCATION OF DWELLING

SAMPLE FRAME ITEM

xxx	NOT AVAILABLE 18380066	62816	
30	AVALON PENINSULA	60	6232
31	FORTUNE BAY - GANDER	80	7559
32	CORNER BROOK - LABRADOR	60	6291
33	PRINCE EDWARD ISLAND	0	0
34	CAPE BRETON	0	0
35	CUMBERLAND - GUYSBOROUGH	0	0
36	NOT USED	0	0
37	NOT USED	0	0
38	HALIFAX	0	0
39	NOT USED	0	0
40	MONCTON	0	0
41	ST. JOHN	0	0
42	FREDERICTON	0	0
43	NOT USED	0	0
44	NOT USED	0	0
45	NOT USED	0	0
46	TROIS-RIVIERES	0	0
47	EASTERN TOWNSHIPS	0	0
48	MONTREAL	0	0
49	HULL	0	0
50	NOT USED	0	0
51	EASTERN ONTARIO	0	0
52	BELLEVILLE - PETERBOROUGH	0	0
53	TORONTO	0	0
54	NIAGARA	0	0
55	LONDON	0	0
56	NOT USED	0	0
57	KITCHENER	0	0
58	GEORGIAN BAY	0	0
59	SUDBURY - SAULT-STE-MARIE	0	0
60	NORTH WESTERN ONTARIO	0	0
61	SOUTHERN MANITOBA	0	0
62	PARKLAND	0	0
63	WINNIPEG	0	0
64	SOUTHERN SASKATCHEWAN	0	0
65	SASKATOON	0	0
66	YORKTON - PRINCE ALBERT	0	0

67	SOUTH CENTRAL ALBERTA	0	0	
68	CALGARY	0	0	
69	EDMONTON	0	0	
70	NORTHERN PRAIRIES, MAN., SASK., ALTA.	0	0	
71	THE KOOTENAYS	0	0	
72	KELOWNA	0	0	
73	KAMLOOPS	0	0	
74	VANCOUVER - LOWER FRASER VALLEY	0	0	
75	VICTORIA - VANCOUVER ISLAND	0	0	
76	NORTH BRITISH COLUMBIA	0	0	
77	NORTHERN CANADA, NO SAMPLE	0	0	
78	MADAWASKA - RESTIGOUCHE, N.B.	0	0	
79	NOT USED	0	0	
80	GASPE, QUE. (DIFFERS FROM EC. REGION)	0	0	
81	QUEBEC, QUE. (DIFFERS FROM EC. REGION)	0	0	
82	NORTHERN QUEBEC	0	0	
83	WINDSOR, ONT.	0	0	
84	SARNIA - LAMBTON, ONT.	0	0	
85	YARMOUTH, N.S. (DIFFERS FROM EC.REGION)	0	0	
86	KINGS, N.S. (DIFFERS FROM EC. REGION)	0	0	
VARIABLE ENTRANCE REQUIREMENTS IN QUALIFICATION FOR UNEMPLOYMENT INSURANCE BENEFITS. THE UNUSED CODES RESULTED FROM CHANGES TO SOMWE AREAS IN 1981 (SINCE THE ORIGINAL DEFINITION OF THESE AREAS). THIS INFORMATION IS OBTAINED FROM THE LOCATION OF THE DWELLING AT THE TIME OF SAMPLE SELECTION, WHICH WAS JANUARY, 1991.				
vx571	YIMM 4 908 - 911			
	YEAR OF IMMIGRATION			
F08 (2201 YEAR DID FIRST IMMIGRATE TO CANADA			
~~~	NOT AVAILABLE	6289	96	
	18387626	0200		
ууу	1919:1990 12523	120		
THIS IS SIMULATED DATA ONLY. IT HAS BEEN PROVIDED FOR CUSTOMERS WHO WISH TO ORDER CUSTOM TABULATIONS FROM SPECIAL SURVEYS GROUP. THIS ITEM IS NOT AVAILABLE UNTIL 1989. RESPONDENTS WERE ASKED ABOUT THE YEAR IN WHICH THEY FIRST IMMIGRATED TO CANADA. IT IS POSSIBLE THAT SOMEONE WAS BORN OUTSIDE CANADA AND YET NEVER IMMIGRATED.				
vx572 ECFA	ECFAM 1 912 - 912 M FAMILY IDENTIFIER OF PERSON			
F03 0	236 FAMILY IDENTIFIER			
	· · · · · · · · · · · · · · · · · · ·			
XXX	NOT AVAILABLE	6281		
1	18380066		16	
	18380066 FAMILY 1 FIRST DWELLING	200	20082	
2	FAMILY 1 FIRST DWELLING	200	20082	

THIS IS SIMULATED DATA ONLY. IT HAS BEEN PROVIDED FOR CUSTOMERS WHO WISH TO ORDER CUSTOM TABULATIONS FROM SPECIAL SURVEYS GROUP. THIS ITEM DOES NOT CONTAIN DATA.IT IS A NOTE TO LET USERS KNOW THAT ECONOMIC FAMILIES ARE IDENTIFIABLE ON THE LMAS FILE AND CAN BE USED IN CUSTOM TABULATIONS. AN ECONOMIC FAMILY IS A GROUP OF PERSONS LINKED BY BLOOD, MARRIAGE OR ADOPTION. THERE MAY BE MORE THAN ONE ECONOMIC FAMILY IN A HOUSEHOLD. FOR 1988 TO 1990, THE SAMPLE CONTAINS COMPLETE FAMILIES. IN 1986 AND 1987 ONLY RESPONDING MEMBERS OF FAMILIES ARE ON THE FILE.